

Stress Factors on Forests

- Land use (farms, roads, trails, recreation)
- Overabundant deer
- Urban sprawl = impervious surface (stormwater)
- Invasive, exotic species
 - ➤ Plants & animals
 - Exotic forest pests (EAB, HWA, ALB, Gypsy moth, and ??)






Beech Leaf "Disease"

History

Current status

Future

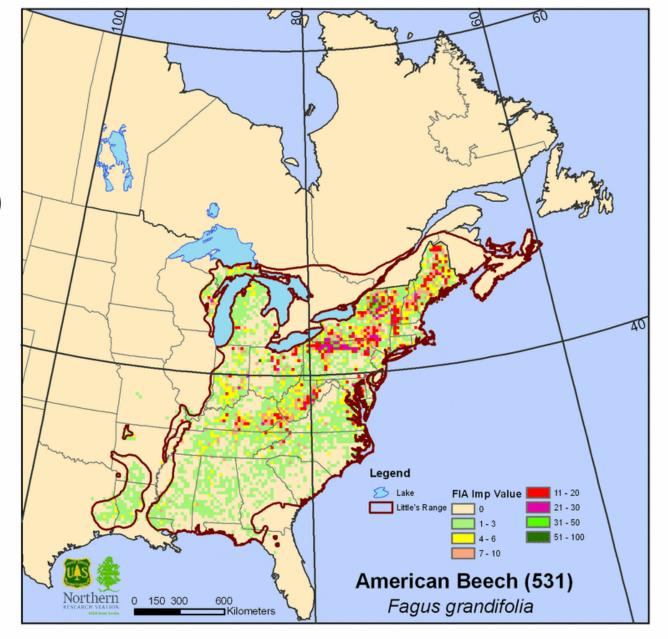






Value

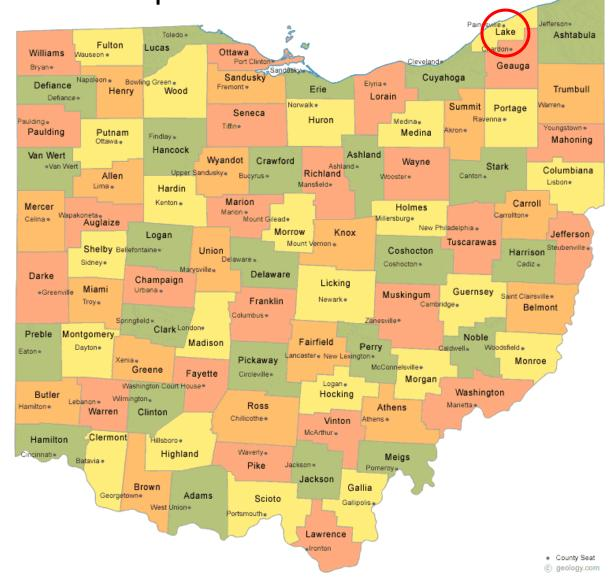
- Beechnuts fall food source
- Dense wood (turning, flooring, fuel)
- Long lived (300+)
- Highest N in leaves forest soil





History

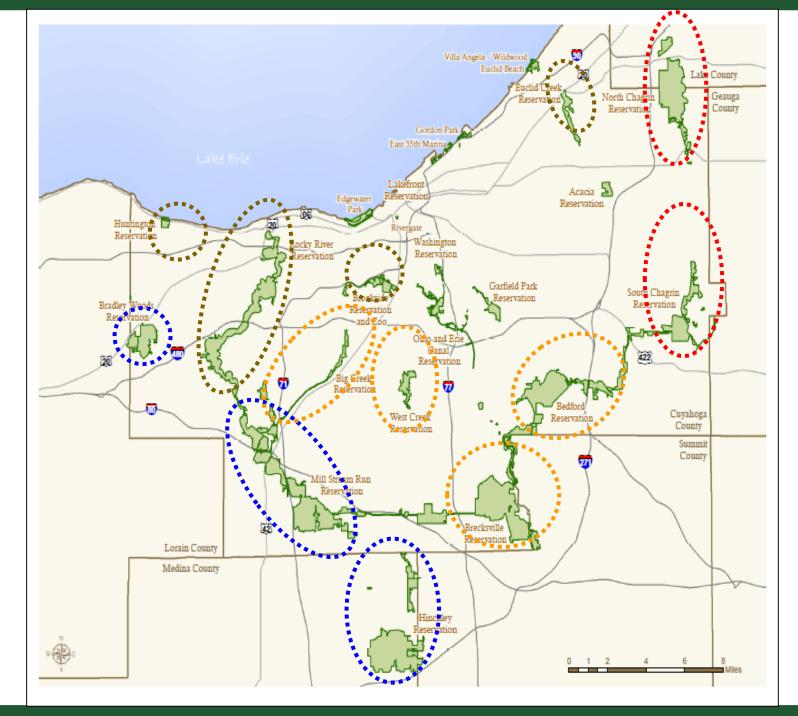
2012: John Pogacnik, Lake Metroparks





PCAP Monitoring

Reservations





More than a leaf disease

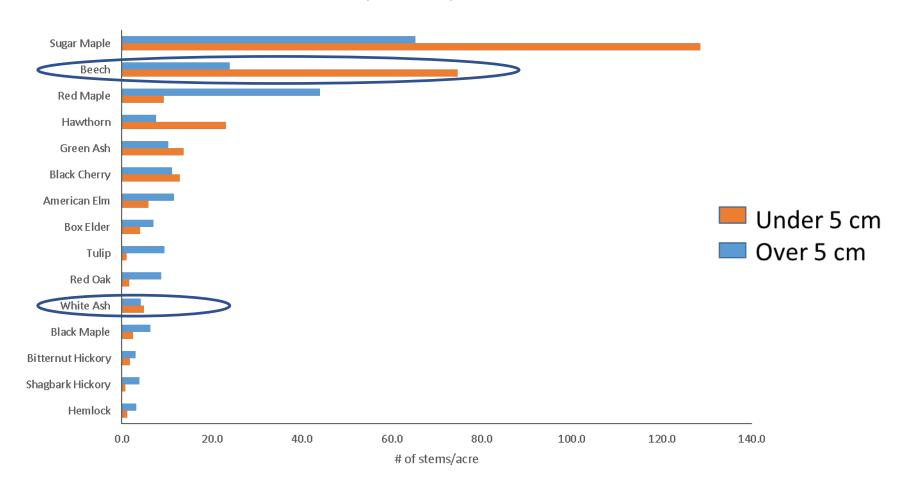


2011 2016



Most Common Tree Species

Top 15 Tree Species





Current Status

Ongoing: season symptom progression, stand & geographic spread, test treatments, causal agent (Holden, OSU)









BLD Workshop, May 2-3rd 2018

RECOGNITION OF ISSUE! USFS, OMNRF, DNR (OH, NY, PA, IN,

- WI, NJ, NH), NRCS, APHIS PPQ
- "Stranklyfutum pribittike. embarrassed that we haven't taken a lead in this"





Future

Tentative approval for \$155,176 (\$85,176 for CM) from USDA Forest Service

- Regional monitoring
- Continue spread models
- Causal agent (nematode? virus?)





DR. CONNIE HAUSMAN TAKING

TIME TO EXPLORE Cleveland Metroparks

