BOARD OF PARK COMMISSIONERS

OF THE

CLEVELAND METROPOLITAN PARK DISTRICT

THURSDAY, JANUARY 17, 2019

Cleveland Metroparks Administrative Offices Rzepka Board Room **4101 Fulton Parkway** Cleveland, Ohio 44144

8:00 A.M. – REGULAR MEETING

AGENDA

1.	ROLL	CATI
ı.	NULL	CALL

- 2. PLEDGE OF ALLEGIANCE
- 3. PRESENTATION OF JOURNAL ENTRY APPOINTMENT OF PARK COMMISSIONER BY PRESIDING PROBATE COURT JUDGE ANTHONY J. RUSSO
- 4. ORGANIZATION OF THE BOARD/APPOINTMENT OF COUNSEL

Page 01

Chief Executive Officer/Secretary - President

In his official capacity to serve on the following

boards:

- **Destination Cleveland**
- Cleveland Neighborhood Progress
- Flats Forward; and
- Northeast Ohio Sustainability Community Consortium

- **Vice President**
- **Vice President** - Chief Financial Officer/Treasurer
- Counsel

5. MINUTES OF PREVIOUS MEETING(S) FOR APPROVAL OR AMENDMENT

• Regular Meeting of December 20, 2018 Page 87836

6. FINANCIAL REPORT Page 04

7. NEW BUSINESS/CEO'S REPORT

- a. APPROVAL OF ACTION ITEMS
 - i) GENERAL ACTION ITEMS
 - (a) Chief Executive Officer's Retiring Guest:
 - Lt. Margaret Walker

			(b) Designation of 2019 Legislative Consultant	Page	14
			(c) Authorization and Revision to Change Fund and Petty Cash Fund	Page	15
			(d) Professional Services Agreement – RFQu 6335: ODOT LPA Construction Management Support for Cleveland Metroparks TIGER Projects –	Page	20
			Lakefront Reservation (e) Cleveland Foundation Centennial Lake Link Trail North – Mulberry to Willow Street Bridge: Authorization of Grant Submittal to Clean Ohio Trails Fund	Page	22
			(f) Modification of Agreement No. 30849 – E. L. Robinson Engineering of Ohio, Co., Whiskey Island Connector – Lakefront Reservation	Page	24
			(g) Dinosaur Exhibit at Cleveland Metroparks Zoo in 2020	Page	25
		ii)	TABULATION AND AWARD OF BIDS:		
			RECOMMENDED ACTION RELATED TO ALL BIDS:	Page	27
			(a) Commodities Usage Report: • Ohio Co-Op #6317: Goodyear Tires	Page	28
			(b) <u>RFP #6372</u> : 2019 Information Technology Consulting Services	Page	29
			(c) RFP #6385: Cold Beverage Products and Vending Machine Services	Page	31
			(d) Bid #6390: Uniform Apparel	Page	34
			(e) Bid #6394: Emerald Necklace Marina Dredging (2019-2021)	Page	35
			(f) Ohio Co-Op #6404: Goodyear, Bridgestone & Michelin Tires	Page	37
			(g) GSA Co-Op ORC 125.04 #6405: Learning Management System	Page	38
			(h) <u>Co-Op #6408</u> : Information Technology Equipment and Services	Page	39
		iii)	PURCHASES PURSUANT TO BY-LAW, ARTICLE V	Page	40
			CONSTRUCTION CHANGE ORDERS	Page	43
	b.	<u>API</u>	PROVAL OF VOUCHERS AND PAYROLL – Resolution No. 19-01-001	Page	44
8.	PU	BLI	C COMMENTS		
9.	IN	FOR	MATION/BRIEFING ITEMS/POLICY		
·			ef Executive Officer's Employee Guest(s):		
			Douglas Ralston, Grounds Maintenance – Euclid Creek	Page	45
10	ΩI	D R	USINESS		

10. OLD BUSINESS

None

11. DATE OF NEXT MEETING

Regular Meeting – Thursday, February 14, 2019
Cleveland Metroparks Administrative Offices
Rzepka Board Room
4101 Fulton Parkway, Cleveland, Ohio 44144

EXECUTIVE SESSION

- 1. Employment (Personnel) Matter
 - 2. Litigation

JANUARY 17, 2019 PAGE 1

MEETING OF THE BOARD OF PARK COMMISSIONERS JANUARY 19, 2019

ORG A	ANIZATION OF THE	E BOARD:	
	ne Board of Park Comn		
	President:		
	Vice President:		
	Vice President:		
	INTMENT ACKNOY		
That th	ne Board of Park Comn	nissioners appoint:	
	Chief Executive Offic	er/Secretary:	
	Chief Financial Office	er/Treasurer:	
	OMMENDED ACTIO		
That _			f the Board for 2019, and further, to
	nominate	and	as Vice
	Presidents of the Boar	d for 2019; and further, to appo	int Brian M. Zimmerman as Chief
	Executive Officer/Sec	eretary and to serve in his officia	al capacity on the boards of
	Destination Cleveland	l, Cleveland Neighborhood Prog	gress, Flats Forward, and Northeast
			her, to continue the appointment of
	=	nief Financial Officer/Treasurer	

APPOINTMENT OF GENERAL COUNSEL, LABOR RELATIONS & EMPLOYMENT COUNSEL, DEFENSE LITIGATION COUNSEL, EMPLOYMENT DEFENSE LITIGATION COUNSEL, WORKERS' COMPENSATION COUNSEL, AND CRIMINAL PROSECUTION COUNSEL.

Pursuant to Article 5, Section 2(b) of the By-Laws, Request for Proposal #6231 was issued for legal services on October 25, 2016 for a term of one year with the ability for four (4), one-year renewals; Request for Proposal #6291 was issued for prosecutorial services on July 3, 2017 for an initial term of five (5) months through December 31, 2017 with the ability for up to four (4), one-year terms after January 1, 2018; and, Request of Proposal #6403 was issued for defense counsel services on December 17, 2018. A review of the proposals was conducted based upon the following categories: (1) Statement of Capability/Biographies; (2) Prior Work History; (3) Compensation/Billing Rate; and (4) Diversity and Inclusion. The firms listed below are recommended by staff.

JANUARY 17, 2019 PAGE 2

APPOINTMENT OF COUNSEL (cont.)

RECOMMENDED ACTION:

That the Board of Park Commissioners appoint the following law firms for 2019:

1. Thompson Hine LLP as General Counsel of the Board, at the rate of \$270 per hour for attorneys (\$270 per hour in 2017, 2018); and \$183 per hour for the time of non-lawyers, i.e., paralegals, law clerks and other non-lawyers (\$183 per hour in 2017, 2018);

2. Zashin & Rich Co., LPA

<u>Labor Relations & Employment Counsel</u> at the rate of \$270 per hour for partner-level attorneys (\$270 per hour in 2017, 2018); \$245 per hour for associate-level attorneys (\$245 per hour in 2017, 2018); and \$125 per hour for the time of non-lawyers, i.e., paralegals, law clerks and other non-lawyers (\$125 per hour in 2017, 2018);

Employment Defense Litigation Counsel at the rate of \$270 per hour for partner-level attorneys (\$270 per hour in 2017, 2018); \$245 per hour for associate-level attorneys (\$245 per hour in 2017, 2018); and \$125 per hour for the time of non-lawyers, i.e., paralegals and law clerks (\$125 per hour in 2017, 2018). Disclaimer: Zashin & Rich agrees to perform this work at whatever the agreed upon rate was with the applicable carrier. Rate would also never exceed the agreed upon non-insurance CMP/ZR rate;

Workers' Compensation Counsel, at the rate of \$215 per hour for partner-level attorneys (\$215 per hour in 2017, 2018); \$185 per hour for associate-level attorneys (\$185 per hour in 2017, 2018); and \$110 per hour for the time of non-lawyers, i.e., paralegals, law clerks and other non-lawyers (\$110 per hour in 2017, 2018);

3. **Defense Litigation Counsel**

- a. Reminger Co., LPA at the rate of \$165 per hour for partners (\$165 per hour in 2017, 2018); \$145 per hour for associates (\$145 per hour in 2017, 2018); and \$110 per hour for the time of non-lawyers, i.e., paralegals and law clerks (\$110 per hour in 2017, 2018);
- b. Mazanec, Raskin & Ryder Co., L.P.A. at the rate of \$165 per hour for partners (\$165 per hour in 2017, 2018); \$145 per hour for associates (\$145 per hour in 2017, 2018); and \$110 per hour for the time of non-lawyers, i.e., paralegals, law clerks and other non-lawyers (\$110 per hour in 2017, 2018);
- c. <u>Collins, Roche, Utley & Garner LLC</u> at the rate of \$165 per hour for partners; \$145 per hour for associates; and \$75 per hour for paralegals;
- d. <u>Giffen and Kaminski</u> at the rate of \$165 per hour for partners; \$145 per hour for associates; and \$100 per hour for non-lawyers;

JANUARY 17, 2019 PAGE 3

APPOINTMENT OF COUNSEL (cont.)

4. Nicola, Gudbranson & Cooper, LLC

Workers' Compensation Counsel at the rate of \$181 per hour for attorneys (\$181 per hour in 2017, 2018), \$110 per hour for the time for paralegals (\$110 per hour in 2017, 2018), and \$75 per hour for legal assistants and law clerks (\$75 per hour in 2017, 2018);

<u>Criminal Prosecution Counsel</u> at the rate of \$80 per hour for attorneys (\$80 per hour in 2017, 2018);

- 5. McMahon DeGulis as Environmental Projects Counsel at the rate of \$250 per hour for partners (\$250 per hour in 2017, 2018), \$210 per hour for associates (\$210 per hour in 2017, 2018) and \$170 per hour for paralegals and law clerks (\$170 per hour in 2017, 2018); and
- 6. <u>Christina F. Londrico, Esq., LLC</u> as <u>Criminal Prosecution Counsel</u> at the rate of \$80 per hour for attorneys (\$80 per hour in 2017, 2018).

MINUTES OF THE BOARD OF PARK COMMISSIONERS OF THE

CLEVELAND METROPOLITAN PARK DISTRICT

DECEMBER 20, 2018

The Board of Park Commissioners met on this date, Thursday, December 20, 2018, 8:00 a.m., at the Board's office, 4101 Fulton Parkway, Cleveland, Ohio.

The roll call showed Vice President Debra K. Berry and Vice President Bruce G. Rinker to be present. President Dan T. Moore was absent from the meeting. It was determined there was a quorum. Chief Executive Officer, Brian M. Zimmerman, Chief Financial Officer, William Chorba, and Chief Legal and Ethics Officer, Rosalina M. Fini, were also in attendance.

APPROVAL OF MINUTES.

No. 18-12-171:

It was moved by Vice President Berry, seconded by Vice President Rinker and carried, to approve the minutes from the Regular Meeting of November 14, 2018, which were previously submitted to the members of the Board, and by them read.

Vote on the motion was as follows:

Ayes: Ms. Berry and Mr. Rinker.

Navs: None.

FINANCIAL REPORT.

Chief Financial Officer, William Chorba, presented a Comparative Summary of Revenues & Expenditures 2018 vs. 2017 Year-To-Date, for the Month Ended November 30, Schedule of Accounts Receivable, Encumbrances and Investments Placed, as found on pages <u>87875</u> to <u>87883</u> and they were filed for audit.

ACTION ITEMS.

(a) Swearing in of Rangers

(Originating Source: Katherine M. Dolan, Chief Ranger)

Jackelyn V. Burgos

Jackelyn comes to the Ranger Department from the Cuyahoga Metropolitan Housing Authority, where she had been employed since 2009. She began her career there as a police officer and was promoted to sergeant in 2016, most recently with the Special Investigations Unit. Jackelyn has a Master of Science in Criminal Justice from Tiffin University.

Patrick B. Hace

Patrick is a former Garfield Heights Police Officer, where he had been employed for almost 12 years. In 2012 he was named as a canine handler for the department. Patrick also is a Field Training Officer.

No. 18-12-172:

It was moved by Vice President Berry, seconded by Vice President Rinker and carried, to appoint Jacquelyn V. Burgos and Patrick B. Hace as full-time rangers for Cleveland Metroparks as authorized by Section 1545.13 of the Ohio Revised Code.

Vote on the motion was as follows:

Ayes: Ms. Berry and Mr. Rinker.

Nays: None.

(b) 2018 Budget Adjustment No. 9

(Originating Sources: Bill Chorba, Chief Financial Officer/Brian M. Zimmerman, Chief Executive Officer)

The following amendments are requested for Board approval:

CLEVELAND METROPARKSAppropriation Summary - 2018

			Original Budge	t					
				Total Prior	Proposed				
Object		Baseline	Carry Over			Budget	Amendment #9		
Code	Object Description	Budget	Encumbrances		Total	Amendments	12/20/2018		Total
		•							
			OPERA	TIN	G				
51	Salaries	\$ 49,001,929	\$ -	\$	49,001,929	\$ (125,039)		\$	49,617,581
52	Employee Fringe Benefits	18,199,468	18,271		18,217,739	(32,473)	2,352 B		18,187,618
53	Contractual Services	14,597,705	1,217,528		15,815,233	(79,454)			15,706,074
54	Office Operations	25,120,411	1,162,729	ļ	26,283,140	718,994	(390,975) D	+	26,611,159
	Operating Subtotal	106,919,513	2,398,528		109,318,041	482,028	322,363		110,122,432
	1		CAPIT	AL		I	I	_	
572	Capital Labor	1,075,000	-		1,075,000	-	(190,000) E		885,000
572	Capital Materials	5,157,791	522,220		5,680,011	27,515	(438,361) F		5,269,165
573	Capital Contracts	24,848,552	5,933,878		30,782,430	5,126,221	438,361 G		36,347,012
574	Capital Equipment	2,419,599	368,707		2,788,306	420,265	27,292 H		3,235,863
575	Zoo Animals	75,000	2,100		77,100	-	-		77,100
576	Land	4,196,000	2,181		4,198,181	399,282	_		4,597,463
	Capital Subtotal	37,771,942	6,829,086		44,601,028	5,973,283	(162,708)		50,411,603
			1			1	Į.		
			тота	LS					
	Grand totals	\$ 144,691,455	\$ 9,227,614	\$	153,919,069	\$ 6,455,311	\$ 159,655	٤	160,534,035
					-				

An explanation of the adjustments, by category, can be found on pages <u>87884</u> to <u>87889</u>. The net effect of all adjustments is an increase of \$159,655, all of which is provided for by increased revenue, donations, grants, or other restricted funds.

No. 18-12-173:

It was moved by Vice President Berry, seconded by Vice President Rinker and carried, to approve the 2018 Budget Adjustment No. 9 for a total increase of \$159,655 as delineated on pages **87884** to **87889**.

Vote on the motion was as follows:

Ayes: Ms. Berry and Mr. Rinker.

Nays: None.

(c) 2019 Appropriations Budget

(Originating Sources: Bill Chorba, Chief Financial Officer/Brian M. Zimmerman, Chief Executive Officer)

According to State statute, the Board of Park Commissioners must adopt Cleveland Metroparks 2019 appropriations budget on or before December 31, 2018.

Budget proposals were submitted by each of the Chiefs for their respective departments. A comprehensive budget was compiled, not only considering operations for 2019, but also projecting operations through 2023, which is the entire span of the current tax levy.

A summary of the budgeted appropriations for 2019 are as follows:

CLEVELAND METROPARKSAppropriation Summary - 2019

				Estimated		
Object			Baseline	Carry Over		<u>Estimated</u>
Code	Object Description		Budget	Encumbrances		Total
	О	PER	ATING			
		١.		_	١.	
51	Salaries	\$	53,558,482	\$ -	\$	53,558,482
52	Employee Fringe Benefits		18,477,174	25,364		18,502,538
53	Contractual Services		14,727,221	2,384,786		17,112,007
54	Operations		25,262,956	1,987,341		27,250,297
	Operating Subtotal		112,025,833	4,397,491		116,423,324
		САР	ITAL			
571	Capital Labor		1,110,000			1,110,000
572	Capital Materials		1,893,884	548,496		2,442,380
573	Capital Contracts		14,432,303	3,815,527		18,247,830
574	Capital Equipment		2,670,302	272,458		2,942,760
575	Zoo Animals		75,000	272,438		75,000
576	Land		9,191,274	16,956		9,208,230
3,0	Capital Subtotal		29,372,763	4,653,437		34,026,200
	•					
		TOT	ALS			
	Grand totals	\$	141,398,596	\$ 9,050,928	\$	150,449,524

Additionally, pursuant to Article 4 of its By-Laws, Cleveland Metroparks Board of Park Commissioners shall fix the compensation range for all employees. To account for increases to the State of Ohio minimum wage, cost of living increases, and to maintain market competitiveness, the above 2019 appropriations budget includes the following:

- An Intermittent Employee compensation range from \$4.30/hour (tipped employee minimum) to \$35.00/hour for 2019; and
- A Regular Employee compensation range from \$4.30/hour (tipped employee minimum) to \$256,791/annual for 2019.

In addition, the above 2019 appropriations budget includes a 3.00% aggregate performance-based merit wage adjustment for Regular Non-Union employees. Performance merit wage adjustments (ranging from 1% - 4%) are based on the forced distribution evaluation method. Such wage increases would be effective with the pay period beginning December 23, 2018 (January 11, 2019 pay date).

No. 18-12-174:

It was moved by Vice President Berry, seconded by Vice President Rinker and carried, to approve the 2019 proposed appropriations budget, as reflected above, inclusive of the fixing of the 2019 compensation range for all employees and the aggregate performance-based merit wage adjustment for Regular Non-Union employees.

Vote on the motion was as follows:

Ayes: Ms. Berry and Mr. Rinker.

Nays: None.

(d) Request for Approval of 2019 Rates and User Fees

(Originating Sources: William Chorba, Chief Financial Officer/Christopher M. Kuhar, Zoo Executive Director/Joseph V. Roszak, Chief Operating Officer/Sean P. McHugh, CGCS – Executive Director of Golf/Kelly M. Manderfield, Chief Marketing Officer)

The 2019 Rates and User Fees Schedule reflects a summary of each department's current (2018) and proposed (2019) rates and user fees for various services. These rates and fees have been reviewed for appropriateness and for alignment with market comparables. For your convenience, proposed changes from 2019 are shown in red on the chart located on pages **87890** to **87910**.

The proposed rates and fees, if adopted, will become part of the 2019 budgeted revenue assumptions and will be implemented as of January 1, 2019.

No. 18-12-175:

It was moved by Vice President Berry, seconded by Vice President Rinker and carried, to approve the 2019 Rates and User Fees Schedule as included herein.

Vote on the motion was as follows:

Ayes: Ms. Berry and Mr. Rinker.

Nays: None.

(e) Authorization to Establish and Manage an Asset Management Account for the Receipt of Donations

(Originating Sources: Brian M. Zimmerman, Chief Executive Officer/Bill Chorba, Chief Financial Officer/Rosalina M. Fini, Chief Legal & Ethics Officer/Natalie Ronayne, Chief Development Officer)

Section 1545.11 of the Ohio Revised Code (ORC) allows the Board of Park Commissioners of the Cleveland Metropolitan Park District (the "Board") to accept "donations of money or other property." Acceptance of financial donations has become increasingly complex as donors are gifting more complicated financial instruments and as financial transactions are bound by additional regulations including the USA PATRIOT Act. While some regulations do not mandate specific action, financial institutions are implementing a very conservative compliance approach requiring beneficiaries and donees to open additional accounts to receive monetary gifts.

Pursuant to Article 1, Section 3 (a) of the Board's By-Laws, and in accordance with ORC Section 1545.07, on September 27, 2017, the Board appointed Bill Chorba to serve as the Chief Financial Officer who serves as custodian of its funds and as the fiscal officer. In accordance with Ohio's rules, regulations and statutes and within the limits of the Board's Investment Policy adopted March 15, 2018, as the Board's CFO, Bill Chorba is authorized to:

- 1. Establish and maintain asset management accounts with debit card, check writing and electronic transfer privileges, from which account funds are directly spent or transferred, the responsibility for which is entirely that of the Board; and,
- 2. Enter into separate asset management account agreements and other account agreements and documents necessary to establish and maintain asset management accounts and other accounts for the purpose of receiving gifts, donations and bequests, and to sign all such agreements and documents on behalf of the Board; and,

¹ An Act of Congress signed into law by US President George W. Bush on October 26, 2001. The Act's full title is "Uniting and Strengthening America by Providing Appropriate Tools Required to Intercept and Obstruct Terrorism Act of 2001.

3. Receive on behalf of the Board and deliver to the Board all monies, stocks, bonds, other securities and any other assets received as gifts, donations and bequests. To sell, assign and endorse for transfer, certificates representing stocks, bonds or other securities now registered or hereafter registered in the name of the Board.

Chief Executive Officer Brian M. Zimmerman recommends that it is appropriate and in the best interest of the Board for CFO Bill Chorba to open a corporate asset management account(s) with the Board's current depository to receive a gift, donation or bequest when required, or in the alternative, to open an asset management account with those financial institutions which may require the opening of said account in order for the Board to receive a gift, donation or bequest.

No. 18-12-176:

It was moved by Vice President Berry, seconded by Vice President Rinker and carried, that, upon written notification to Chief Executive Officer Brian M. Zimmerman and upon the requirement that a corporate asset management account be opened with either the Board's current depository or a donor's financial institution, the Board of Park Commissioners of the Cleveland Metropolitan Park District further and specifically authorizes Chief Financial Officer Bill Chorba to open an account or accounts in the Board's name with its current depository or the donor's financial institution and (1) give orders in the said account or accounts for the purchase, sale or other disposition of stocks, bonds and other securities; (2) deliver to and receive from the financial institution on behalf of the Board monies, stocks, bonds, other securities and any other assets in accordance with any gift receipt policies of the Board; (3) establish and maintain an asset management account with debit card, check writing and margin privileges from which account funds are directly spent as indicated in the separate asset management account agreement having check writing and debit card privileges; (4) order the transfer or delivery of funds, monies, securities or other assets to the Board, giving such instructions as are necessary to accomplish such transfers and deliveries; (5) sign acknowledgements of the correctness of all statements of account; and (6) make, execute and deliver under the corporate seal (if applicable) any and all written endorsements and documents necessary or proper to effectuate the authority hereby conferred, including, but not limited to, entering into separate asset management account agreements and documents necessary to establish accounts for the purpose of receiving gifts, donations and bequests; that is within authorization to remain in full force and effect until written notice of the revocation thereof shall have been received by the financial institution.

Vote on the motion was as follows:

Ayes: Ms. Berry and Mr. Rinker.

Nays: None.

(f) Authorization of Land Acquisition and Acceptance of Land Donation: Rodriguez Property and City of North Royalton Property, Brecksville Reservation (±17.9 acres) (Originating Sources: Brian M. Zimmerman, Chief Executive Officer/Rosalina M. Fini, Chief Legal & Ethics Officer/Kyle G. Baker, Director of Real Estate & Senior Assistant Legal Counsel/Stephanie Kutsko, Land Protection Manager/Isaac D. Smith, Conservation Program Manager)

Cleveland Metroparks has the opportunity to acquire a parcel of land for sale along the western side of Bennett Road near Brecksville Reservation. The ±3.1-acre Rodriguez Property is located at 14702 Bennett Road (reference map, page **87911**) and adjacent to an all-purpose trail that runs along the western side of Bennett Road south to Akins Road. The City of North Royalton has funding to construct another segment of trail from Akins Road south along Bennett Road to Cleveland Metroparks Brecksville Reservation and Valley Parkway and is anticipated to begin construction in 2019. When complete, this all-purpose trail will provide a connection for park users from the Rodriquez Property south to Brecksville Reservation and Valley Parkway, which links Cleveland Metroparks reservations, the Ohio & Erie Towpath Trail, the Cuyahoga Valley National Park, and serves as a local connection between neighborhoods, community resources, and employers.

Cleveland Metroparks also has the opportunity to accept a land donation from the City of North Royalton. The \pm 4.8-acre North Royalton Property is located at 7985 Royalton Road in the City of North Royalton near Brecksville Reservation and adjacent to the Rodriquez Property (see reference map). Preservation of the North Royalton Property and integrating it into Brecksville Reservation provides an opportunity to create additional greenspace connectivity to park users of Brecksville Reservation and the community of North Royalton. Connection of the North Royalton Property to Brecksville Reservation is made possible through the Rodriquez Property and along the above-described City of North Royalton all-purpose trail.

The acquisition of these two properties will preserve ± 17.9 acres of greenspace and enhance the trail connection along Bennett Road to Brecksville Reservation and the highly popular Valley Parkway. The acquisition of these properties will protect the headwater streams and forests within the East Branch of the Rocky River watershed.

Judge Anthony J. Russo approved the acceptance of a donation of the North Royalton Property pursuant to Chapter 1545 of the Ohio Revised Code prior to the Board's consideration.

No. 18-12-177:

It was moved by Vice President Berry, seconded by Vice President Rinker and carried, to authorize the acquisition of fee simple title of ± 3.1 acres as hereinabove described, from Romeo C. Rodriguez, for a purchase price of \$185,000; further that the Board authorize the acceptance of a donation of fee simple title of ± 14.8 acres as hereinabove described, from the City of North Royalton, both acquisitions being subject to the approval of the environmental assessment reports and evidence of title, including exceptions to title, by the Chief Legal and Ethics Officer; further, that the Board authorize the Chief Executive Officer to execute agreements or documents, together with supplemental instruments related thereon, if any, as deemed necessary or appropriate and in form acceptable to the Chief Legal & Ethics Officer.

Vote on the motion was as follows:

Ayes: Ms. Berry and Mr. Rinker.

Nays: None.

(g) Red Line Greenway Property Acquisition Update and Authorization to Appropriate Property Interest from Flats Industrial, Inc. – Ohio & Erie Canal Reservation (Originating Sources: Brian M. Zimmerman, Chief Executive Officer/Rosalina M. Fini, Chief Legal & Ethics Officer/Kyle G. Baker, Director of Real Estate & Senior Assistant Legal Counsel/Isaac D. Smith, Conservation Program Manager)

Background

When complete, the Red Line Greenway will be a 2.3-mile all-purpose trail to connect Zone Recreation Center from West 53rd Street just north of I-90 to Columbus Road and Franklin Avenue along the Greater Cleveland Regional Transit Authority (RTA) Red Line Rapid Transit corridor in the City of Cleveland. The trail will connect with the Cleveland Foundation Centennial Lake Link Trail and the Towpath Trail. An extension of the trail to an overlook on the RTA viaduct overlooking Rivergate Park with dynamic views of the downtown skyline is also planned.

In late 2014, staff introduced the Red Line Greenway Project to the Board and Cleveland Metroparks entered into a Memorandum of Understanding to study the feasibility of the project with RTA and the Rotary Club of Cleveland ("Rotary"). In May 2015, staff presented the Board with a conceptual design of the Red Line Greenway. In April 2016, the Board authorized submission of the Re-Connecting Cleveland: Pathways to Opportunity application to the U.S. Department of Transportation's Transportation Investment Generating Economic Recovery (TIGER) discretionary grant program. The application was awarded in July of 2016 in the amount of \$7,950,000, leveraging nearly \$8,500,000 in matching funds. The Red Line Greenway was one of the projects funded

with TIGER, and additional funds were awarded to the project in October of 2017 from the Clean Ohio Trail Fund administered by the Ohio Department of Natural Resources. On June 15, 2017, the Board approved a design contract with Michael Baker International, Inc. pursuant to Board Action No. 17-06-087 to fully design the Red Line Greenway. Trust for Public Land and L.A.N.D. studio, Inc. are also partnering with Cleveland Metroparks on all the projects funded with TIGER.

Property Acquisition Update

The design is nearly complete, and staff has been working diligently to identify and acquire the necessary land interests to construct and manage the trail. These interests are outlined as follows (reference map, page 87912):

- A. Surface easement with the City of Cleveland (± 0.09 acres);
- B. Encroachment permits over City of Cleveland right of way (11 different encroachment permits totaling ± 1.19 acres);
- C. Aerial easement with RTA (± 0.35 acres);
- D. Surface easement with RTA (±6.33 acres);
- E. Lease agreement with Ohio Department of Transportation (ODOT) (±2.26 acres);
- F. Surface easement with Flats Industrial, Inc. (Flats) (±0.8 acres); and
- G. Temporary easement with Flats (± 0.4 acres).

As shown above, most of the necessary land is owned by RTA. RTA and Cleveland Metroparks have negotiated a Project Development and Easement Agreement, which is nearing completion and execution, by which RTA will agree to donate the necessary interests to construct and manage the trail. Staff is also currently working collaboratively with both ODOT and the City of Cleveland to acquire necessary interests. As such, most of the necessary interests will be acquired in the coming weeks. However, over the past year and a half both Cleveland Metroparks and RTA have been engaging Flats regarding the surface easement and temporary easement necessary to construct and manage the trail without much success. Cleveland Metroparks has successfully worked with Flats' out of state ownership and local staff in the past on various land donations in and around Rivergate Park. However, ownership changes have led to lapses in communication and non-responsiveness from the current owners of Flats.

Authorization to Appropriate

During 2017, RTA attempted to acquire an easement with Flats because RTA's access road traverses over Flats' property. However, RTA was unable to secure a long-term easement with Flats and could only obtain a temporary easement for their major track work that is ongoing. As such, in late 2017 Cleveland Metroparks began consulting with Flats local staff on trail design, trail safety, and acquisition of the necessary easement interests. Into early 2018, as the design progressed, staff started formal discussions with both Flats' local staff and local legal counsel. In October 2018, Cleveland Metroparks acquired the services of an ODOT prequalified appraiser to appraise the property interests over Flats' property necessary for the construction and management of the trail. The property interests appraised as such (reference map, page **87913**):

- A. Surface easement with Flats appraised at \$52,000 (±0.8 acres); and
- B. Temporary easement with Flats appraised at \$5,200 (± 0.4 acres).

Staff continued negotiations with Flats' local staff and local counsel but did not get any substantive response to an offer to acquire the property interests at the full appraised value (\$57,200). As such, with design nearly complete and construction quickly approaching, staff is left with no other choice but to seek Board approval of a Resolution of Intent to Appropriate, which can be found on pages **87914** to **87921**. Staff will continue to work with Flats to acquire the necessary interests short of appropriation but intends to file an appropriation action as soon as possible if a voluntary agreement cannot be reached.

No. 18-12-178:

It was moved by Vice President Berry, seconded by Vice President Rinker and carried, to adopt the Resolution of Intent to Appropriate, set forth on pages 87914 to 87921, and authorize outside counsel, in consultation with the Chief Legal & Ethics Officer, to initiate appropriation proceedings as necessary for the surface easement (±0.8 acres) and temporary easement (±0.4 acres) with Flats Industrial, Inc. as both interests are necessary for the construction and management of the Red Line Greenway; further that the Board authorize the acquisition of the surface easement (±0.8 acres) and temporary easement (±0.4 acres) from Flats Industrial, Inc. for \$57,200 should Flats Industrial, Inc. agree to voluntarily sell them after negotiations; further, that the Board authorize the Chief Executive Officer to execute any agreements or documents, together with supplemental instruments related thereon, if any, as deemed necessary or appropriate to necessitate the above and in form acceptable to the Chief Legal & Ethics Officer.

Vote on the motion was as follows:

Ayes: Ms. Berry and Mr. Rinker.

Nays: None.

(h) Huntington Reservation: Authorization to Submit Grant Application and Commit Funds

(Originating Sources: Natalie Ronayne, Chief Development Officer/Sean McDermott, Chief Planning and Design Officer/Kristen Trolio, Grants Manager/Chris Cheraso, Landscape Architect)

The Ohio Department of Natural Resources Office of Coastal Management offers funds through the Coastal Management Assistance Grant (CMAG) Program, with a goal to support Lake Erie Coastal Resources. Public access and coastal planning are two current priorities of the program and Cleveland Metroparks has applied to this program to 1) complete construction documents for an ADA-accessible ramp from the bluff area at Huntington Reservation to the public beach below; and 2) to complete geotechnical due diligence for stabilization of this bluff area.

In 2009, Cleveland Metroparks received funds through CMAG to complete a Shoreline Management and Facilities Plan for Huntington Reservation. This plan provided a foundation for this proposed project. This previous plan investigated the causes of bluff erosion, which were concluded to be wave action, surface runoff, and naturally-occurring seeps. This plan also investigated the conditions of the existing groins and reviewed historical records for soil borings and beach nourishment activities, the latter of which none were found. The shortfall of this plan is that the cost estimates are probable and based on concepts rather than detailed engineered analyses. This proposed planning project will build from this previous plan, will update the geotechnical analyses, and will provide a detailed cost estimate for bluff stabilization.

The improved access ramp that is proposed as part of this application is outlined in the Master Plan for Huntington Reservation, which was completed in November 2018. Overall, this proposed project is the first step to provide improved public access to Lake Erie for all visitors to Huntington Reservation and to provide long-term solutions to prevent further erosion of the bluff.

The project budget is as follows:

Cleveland Metroparks	\$ 75,000
Coastal Management Assistance Grant	75,000
Total Project:	\$150,000

The required resolution is on page <u>87922</u>.

No. 18-12-179:

It was moved by Vice President Berry, seconded by Vice President Rinker and carried, to authorize the adoption of the resolution to authorize the submittal of a grant application to the Ohio Department of Natural Resources for funding assistance of ±\$75,000.00 through the Coastal Management Assistance Grant Program as described above; to authorize and agree to obligate the funds required to satisfactorily complete the proposed project and become eligible for reimbursement under the terms and conditions of the program; and further, that the Board authorize the Chief Executive Officer to enter into agreements and execute any other documents as may be required to accept the grants upon award; form of agreement(s) and document(s) to be approved by Chief Legal and Ethics Officer.

Vote on the motion was as follows:

Ayes: Ms. Berry and Mr. Rinker.

Nays: None.

(i) Professional Services Agreement – RFQu No. 6387: Park Wide Facility Database Data Collection and Assessment Report – All Reservations

(Originating Sources: Sean E. McDermott, P.E., Chief Planning and Design Officer/Stephen Mather, GIS Manager, Ryan Denker, Architect)

Background:

Cleveland Metroparks currently maintains several digital databases as a means to track information related to the nearly 1,500 structures and features the Park District owns, maintains, or has razed. Planning is underway to consolidate several databases into a single facility database, while also expanding the structure and feature statistics that are tracked. As a part of the planning process, holistic data collection and a general condition assessment of all existing structures and features, with exception of the Zoo, is required.

On October 30, 2018, Cleveland Metroparks issued a Request for Qualifications (RFQu No. 6387) for professional design services and invited qualified design professionals to submit their qualifications relative to the collection, organization and reporting of information pertaining to existing park structures and features. Once complete, the data within the report will inform decisions on the design of the new facility database.

RFQ Response and Analysis:

Seven (7) firms interested in providing such services responded to RFQu No. 6387. Qualifications were reviewed by a panel of Cleveland Metroparks staff, including Sean McDermott, Stephen Mather, and Ryan Denker. Pursuant to Ohio Revised Code section

153.69 the top three (3) firms were ranked in order of most qualified. Bialosky and Partners, Architects, LLC (Bialosky Cleveland) has been identified as the most qualified. Bialosky Cleveland's team is comprised of in-house architects and engineers. Bialosky Cleveland recently completed a similar project for the Cleveland Public Library and their team meets the needs of all other components of the assessment. Following the top ranking of Bialosky

Park Wide Facility Database Data Collection and				
Assessment Report				
Firm Respodents				
RFQu No. 6387				
Firm Ranking				
Bialosky and Partners, Architects, LLC	1			
HWH Architects, Engineers, and Planners, Inc.				
TEC, Inc.				
Richland Engineering Limited				
Quality Control Inspection, Inc.				
The Osborn Engineering Co.	2			
OHM Advisors	3			

Cleveland, a proposal for the desired services was requested.

Proposal Analysis:

A proposal was requested from Bialosky Cleveland to conduct a data collection and general condition assessment. The scope of work will consist of a review of the structures and features baseline report (provided by Cleveland Metroparks), reservation field investigations to collect data, data organization and report formatting, and a final report of findings. Data to be gathered on field visits includes: feature dimensions; square footages; fire alarm systems; security systems; fire protection; utility information; roofing systems; exterior cladding; doors; windows; hardscapes; interior finishes; mechanical systems; electrical systems; and plumbing systems.

The tasks associated with the proposed scope of work are to be performed for an amount not to exceed \$120,000. Throughout the process, Cleveland Metroparks staff will regularly monitor Bialosky Cleveland's progress.

No. 18-12-180:

It was moved by Vice President Berry, seconded by Vice President Rinker and carried, to authorize the Chief Executive Officer to enter into a contract with **Bialosky and Partners, Architects, LLC** as the most qualified firm for **RFQu** #6387 – **Facility Database Data Collection and Assessment Report**, for an amount not to exceed \$120,000 for the performance of a structures and features assessment as outlined above in a form acceptable to the Chief Legal and Ethics Officer, pursuant a proposal dated December 11, 2018.

Vote on the motion was as follows:

Ayes: Ms. Berry and Mr. Rinker.

Nays: None.

(j) RFP #6149: Golf Cars (Big Met, Little Met, Mastick Woods, Manakiki, Sleepy Hollow, Shawnee Hills, Washington, and Seneca Golf Courses)

(Originating Sources: Sean McHugh, CGCS-Executive Director of Golf / Charlie Rosol, Procurement Manager)

At the Board meeting on February 18, 2016, the Board approved \$1,857,300 to Lake Erie Golf Cars to provide Cleveland Metroparks golf courses with a lease-purchase agreement for the supply of golf cars for a six (6) year period (2016 through 2021).

Originally, the Big Met Golf Course fleet was scheduled for replacement in 2020. Lake Erie Golf Cars presented a proposal to Cleveland Metroparks golf staff to purchase 70 new 2019 E-Z Golf TXT Elite Lithium (electric) powered golf cars for Big Met Golf Course. Each car will encompass an additional cost of \$1,950 for a new total car price of \$6,600 (\$4,650 [original purchase] plus \$1,950 for lithium battery). Benefits include, but are not limited to, potential to lower energy cost up to 40%, less charging time, lighter overall weight of the golf car and no refilling of lead acid batteries.

In accordance with the original agreement, Seneca was slated to receive 65 new golf cars in 2019. However, due to the change as indicated above, Seneca will remain a revenue share with leased cars from Lake Erie Golf Cars until 2020.

ORIGINAL AWARD: \$1,857,300
Additional consumption: 136,500
REVISED TOTAL AWARD \$1,993,800

Consequently, an increase in the total amount, as shown above, is recommended for approval by the Board at this time.

Revised summarized layout below:

	Lake Erie Golf Cars						
Year	2016	2017	2018	2019	2020	2021	
Sleepy Hollow	Purchase 65	Owns 65	Purchase 65	Owns 65	Owns 65	Owns 65	
Manakiki	68%	Purchase 65	Owns 65	Owns 65	Purchase 57	Owns 65	
Big Met	68%	68%	68%	Purchase 70	68%	Owns 70	
Shawnee Hills	68%	68%	From Sleepy	Owns 65	Owns 65	Owns 65	
Seneca	68%	68%	68%	68%	From Manakiki	Owns 65	
Little Met/Mastick/	68%	68%	68%	68%	68%	Purchase 57	
Washington Total cars leased/yr.	347	268	203	118	53	0	
Purchase Price/car	\$4,650	\$4,650	\$4,875	\$6,600	\$4,875	\$5,150	
Total Purchase	\$302,250	\$302,250	\$316,875	\$462,000	\$316,875	\$293,550	

No. 18-12-181:

It was moved by Vice President Berry, seconded by Vice President Rinker and carried, to amend Resolution No. 16-02-038 to accommodate usage in excess of the original estimate as follows:

No. 16-02-038:

It was moved by Vice President Moore, seconded by Vice President Rinker and carried, to authorize the Chief Executive Officer to enter into an agreement, in a form approved by the Chief Legal & Ethics Officer, between Cleveland Metroparks and Lake Erie Golf Cars, for its overall best proposal, as summarized above and maintained in the proposal file for RFP #6149 for Golf Cars, for a six (6) year period beginning 2016 through 2021, with a total six (6) year purchase commitment of \$1,857,300 \$1,993,800 and 68% revenue share based on revenue sales per year.

Vote on the motion was as follows:

Ayes: Ms. Berry and Mr. Rinker.

Nays: None.

AWARD OF BIDS:

No. 18-12-182: It was moved by Vice President Berry, seconded by Vice President Rinker and carried, to authorize the following bid awards:

- (a) <u>Commodities Usage Report:</u>
 - <u>Bid Renewal #6083</u>: Solid Waste Disposal and Recycling Services (see page <u>87851</u>);
- (b) <u>Bid #6383</u>: Asphaltic Concrete (see page <u>87852</u>);
- (c) <u>Bid #6384</u>: Concrete (see page <u>87853</u>);
- (d) <u>Bid #6388</u>: Sleepy Hollow Clubhouse Renovation Brecksville Reservation (see page <u>87854</u>);
- (e) <u>Bid #6391</u>: Lakefront Bikeway/Canal Basin Park Connectors – Ohio & Erie Canal Reservation (see page <u>87855</u>);
- (f) Sole Source #6393: Paid Media Advertising for 2019 (see page 87857);
- (g) <u>US Communities Co-Op #6395</u>: 2019 Operational Purchases (Small Wares, Disposables) and Capital Equipment (see page <u>87858</u>);
- (h) Ohio Co-Op ORC 125 #6398: Three Ranger Dispatch Center Radio Console & 40 Mobile Car Radios (see page 87859);
- (i) Ohio Co-Op #6399: Two New 2019 4DR AWD Ford Explorer (Police Special) SUVs for Rangers (Replacements) (see page 87860); and
- (j) <u>Sole Source #6400</u>: Financial Software System (MUNIS) Support and License (see page <u>87861</u>).

Vote on the motion was as follows:

Ayes: Ms. Berry and Mr. Rinker.

Nays: None.

<u>COMMODITIES USAGE REPORT</u> - "In the event the original estimate exceeds 90% consumption, an action item will be presented to the Board."

BID RENEWAL #6083 SUMMARY: SOLID WASTE DISPOSAL AND RECYCLING

SERVICES for a two-year period beginning May 5, 2015 and extending through May 4, 2017, with an option to renew for an additional two (2) years

ORIGINAL ESTIMATE \$425,000

(90% = \$382,500)

The encumbrance was based upon an estimated two-year spend of solid waste disposal and recycling services throughout the Park District. With the acquisition of various properties and self-operating various concessions, additional funding is required. The requested commodity adjustment pays current invoices and anticipates remaining orders through May 4, 2019.

REVISED TOTAL AWARD:	\$575,000
Additional Consumption/Final "Close-out" Estimate (5/4/19)	150,000
ORIGINAL AWARD (March 16, 2017)	\$425,000

RECOMMENDED ACTION:

That the Board authorize the Chief Executive Officer to amend Resolution No. 17-03-045 to accommodate usage in excess of the original estimate as follows:

No. 17-03-045:

It was moved by Vice President Moore, seconded by Vice President Berry and carried, to **renew Bid** #6083 for solid waste disposal and recycling services to the lowest and best bidder **Republic Services**, **Inc.**, at the unit costs specified and maintained in the bid file, for a two-year period beginning May 5, 2017 and extending through May 4, 2019, **for a total cost not to exceed \$425,000 \$575,000.** In the event this vendor cannot satisfy the bid, the award will be given to the bidder who the Board, in its discretion, has reflected in the minutes as being the next lowest and best bidder who can satisfy the bid. The difference in cost and all related costs to the difference will be assumed by the original bidder and/or surety. In the event the log of consumption approaches 90 percent of the estimate, an action item will be presented to the Board requesting an increase.

Vote on the motion was as follows:

Ayes: Ms. Berry and Mr. Rinker.

Nays: None.

BID #6383 SUMMARY:

ASPHALTIC CONCRETE to be supplied on an "as needed" basis from January 1, 2019 through December 31, 2019 to various locations throughout Cleveland Metroparks

HIGHLIGHTS AT A GLANCE
2018 Expenditures = \$40,000.00
2019 Estimate = \$150,000.00 (1)

(1) The 2019 estimate includes miscellaneous patches and repairs of roads and asphalt trails, as well as specific infrastructure rehabilitation, estimated at \pm \$150,000.

This bid provides various asphaltic concrete material (all based on per yard pricing) for various locations throughout Cleveland Metroparks on an "as needed" basis for various projects.

Bid Results as Follows:	Allied Bedford Hts.	Allied W. 3 rd St.	Allied W. 150 th	Allied Copley	Kokosing Columbia Station	Kokosing Garfield Hts.	Kokosing Cleveland
301 Virgin Materials (per ton)	\$68.75	\$68.75	\$68.75	\$64.00	\$62.75	\$67.50	\$62.75
301 w/Recycled Materials (per ton)	\$53.50	\$53.75	\$53.50	\$50.00	\$57.75	\$62.50	\$57.75
448-2 Virgin Materials (per ton)	\$69.75	\$69.75	\$69.75	\$67.25	\$63.75	\$57.50	\$63.75
448-2 w/Recycled Materials (per ton)	\$54.50	\$54.50	\$54.50	\$53.25	\$58.75	\$63.50	\$58.75
448-1 Virgin Materials (per ton)	\$77.00	\$76.00	\$77.00	\$74.00	\$76.00	\$58.50	\$72.50
448-1 w/Recycled Materials (per ton)	\$63.75	\$64.75	\$63.75	\$62.75	\$68.00	\$72.50	\$67.50
Tack (per gallon)	\$ 8.00	\$ 8.00	\$ 8.00	\$ 8.00	No Bid	No Bid	No Bid
5-gallon buckets	Included	Include	Include	Included	No Bid	No Bid	No Bid
		d	d				

Prices displayed above represent a comprehensive split award. This is necessitated from previous experiences wherein sometimes, during the paving season, the awarded low vendor cannot supply product demands in a timely manner (due to other customers picking up loads at the same time) and the second low bidder must be utilized (at the bid secured price) to complete jobs already in process. Proximity to the job also will have a bearing on which plant is utilized and selected. This decision will be made at the discretion of the Director of Construction.

The increase in cost per ton reflects an average of 4% compared to 2018 price structure.

RECOMMENDED ACTION:

That the Board authorize a split award for asphaltic concrete, as noted in Bid #6383 Summary, to be supplied as needed beginning January 1, 2019 and extending through December 31, 2019 to the lowest and best bidders **Allied Corporation, Inc.** and **Kokosing Materials, Inc.** at the unit costs shown in the summary for a **total amount not to exceed \$150,000.** In the event these vendors cannot satisfy the bid, the award will be given to the next bidder who the Board, in its discretion, has reflected in the minutes as being the next lowest and best bidder who can satisfy the bid. The difference in cost and all related costs to the difference will be assumed by the original bidder and/or surety. In the event the log of consumption approaches 90 percent of the estimate, an action item will be presented to the Board requesting an increase.

BID #6384 SUMMARY:

CONCRETE to be supplied on an "as needed" basis from January 1, 2019 through December 31, 2019 to various locations throughout Cleveland Metroparks

HIGHLIGHTS AT A GLANCE
2018 Expenditures = \$61,000
2019 Estimate = \$100,000 (1)

(1) The 2019 estimate includes miscellaneous patches and repairs of roads and asphalt trails, as well as specific infrastructure rehabilitation, estimated at \pm \$100,000.

The awarded supplier will provide and pour up to \$100,000 of 3000 psi, 3500 psi, 4000 psi, 4500 psi, Class C, LSM 50, and LSM 100 concrete (all based on per yard pricing) as well as additives, additional services and colors at specified locations throughout Cleveland Metroparks on an "as needed" basis. The concrete will be used by Park District personnel for various projects such as footers, pads and other concrete items.

CONCRETE TYPE	3000 psi	3500 psi	4000 psi	4500 psi	Class C	LSM 50	LSM 100
2018	\$103	\$106	\$109	\$112	\$112	\$82	\$84
2019	\$110	\$113	\$116	\$119	\$119	\$87	\$89

^{*}Prices for additives, additional services and colors are on file in the Procurement Office.

The bid was sourced to ± 23 suppliers and Cleveland Metroparks only received two bids: Shelly Materials, DBA: Medina Supply Company and Rockport Ready Mix. Overall, Medina Supply Company supplied the lowest and best bid.

The increase in cost per ton reflects an average of 6% compared to 2018 price structure.

RECOMMENDED ACTION:

That the Board authorize an award of Bid #6384 to the lowest and best bidder, **Shelly Materials**, **DBA: Medina Supply Company**, for the supply of concrete for the period beginning January 1, 2019 extending through December 31, 2019, at the unit costs specified in the summary and bid file, **for a total cost not to exceed \$100,000**. In the event these vendors cannot satisfy the bid, the award will be given to the next bidder who the Board, in its discretion, has reflected in the minutes as being the next lowest and best bidder who can satisfy the bid. The difference in cost and all related costs to the difference will be assumed by the original bidder and/or surety. In the event the log of consumption approaches 90 percent of the estimate, an action item will be presented to the Board requesting an increase.

BID # 6388 SUMMARY:

SLEEPY HOLLOW CLUBHOUSE RENOVATION – BRECKSVILLE RESERVATION

(Originating Sources: Sean E. McDermott, P.E., Chief Planning and Design Officer/Sean McHugh, Executive Director of Golf Operations/Tammy Oliver, Director of Project Development/Ryan Denker, Architect)

Background:

The Sleepy Hollow Clubhouse is utilized regularly for golf outings, showers, weddings and other events. In response to the need to improve the operational efficiency and guest experience within the kitchen and event space, the 7,995 square feet facility will see approximately 1,800 square feet of interior improvements and minor exterior work. The project scope includes an expanded kitchen area with new and repurposed equipment, along with commensurate electrical, plumbing and mechanical improvements. The dividing wall of the event room will be removed, allowing for larger events and better circulation. The work is planned to occur during the offseason to prevent any disturbances to clubhouse guests. Construction will begin in January 2019 and be complete by April.

As architect for the project, Cleveland Metroparks staff completed construction documents included within the bid. The project is comprised of two base bids: Base Bid 1 for demolition and rough framing; and Base Bid 2 for new construction. In addition to the two base bids, bidders were asked to include an owner allowance in the amount of \$10,000 for unforeseen conditions uncovered during construction, and to provide alternate pricing for:

Alternate #1 – Unit costs for removal of existing gypsum wall board behind FRP wall panels scheduled to be removed, and provide, install and finish new gypsum wall board on the existing walls scheduled to remain in the kitchen area.

Bid Results:

On December 4, 2018, the following sealed bids were received for Bid #6388 – Sleepy Hollow Clubhouse Renovation, Brecksville Reservation:

	BID #6388																					
	Sleepy Hollow Clubhouse Renovations																					
Bid Items	Pro	Sterling ofessional oup, LLC	Co	Engleke Instructio Solutions		Sander ntracting		wiroCom nstructio	Ca	ow Crush ovanaugh Building]	Feghali Brothers		Town Center Instruction	_	fummel instructio	Co	Turner nstructio Company	Co	James Martin Instractor Services	Al	M Higley
Base Bid 1 (Demolition and rough framing)	¢	38,940	\$	36,829	\$	11,000	¢	22,000	\$	34,500	\$	74,700	\$	62,000	\$	22,000	\$	46,550	\$	40,000	¢	66,800
Base Bid 2 (New construction)	\$	130,900	\$	149,509	\$	177,000	\$	182,000	\$	176,700	\$	140,700	\$	164,000	\$	203,000	\$	203,050	\$	276,699	\$	257,000
Owner Allowance Total Base Bid	\$	10,000 179,840	\$	10,000 196,338	\$	10,000 <i>198,000</i>	\$	10,000 214,000	\$	10,000 221,200	\$	10,000 225,400	\$	10,000	\$	10,000 235,000	\$	10,000 259,600	\$	10,000 326,699	\$	10,000 333,800
Alternate	ø	179,040	ø	190,330	φ	190,000	ø	214,000	ø	221,200	φ.	223,400	φ.	230,000	9	255,000	٠	239,000	ø	320,099	φ	333,600
U-1 (Gypsum Removal)	\$	1,100	\$	1,045	\$	2,200	\$	2,200	\$	2,200	\$	1,100	\$	1,650	\$	1,925	\$	2,073	\$	1,950	\$	3,500
U-2 (New Gypsum)	\$	2,400	\$	4,620	\$	4,800	\$	6,000	\$	4,800	\$	2,280	\$	2,400	\$	3,600	\$	4,784	\$	2,964	\$	8,000
Alt. #1 Total Total Base Bid	\$	3,500	\$	5,665	\$	7,000	\$	8,200	\$	7,000	\$	3,380	\$	4,050	\$	5,525	\$	6,857	\$	4,914	\$	11,500
+ Alternate #1 Engineer's Esti	Alternate #1 \$ 183,340 \$ 202,003 \$ 205,000 \$ 222,200 \$ 228,200 \$ 228,780 \$ 240,050 \$ 240,525 \$ 266,457 \$ 331,613 \$ 345,300 Engineer's Estimate - \$247,500.00																					

Bid Analysis:

Following the receipt of the bids, staff performed a review, including an interview with the apparent low bidder, and recommends that the Sleepy Hollow Clubhouse Renovation project be awarded to Sterling Professional Group, LLC (Sterling) of Garfield Heights, Ohio. Sterling has performed positively in the past for Cleveland Metroparks, most recently completing the renovations to the Emerald Necklace Marina. Furthermore, staff recommends the acceptance and award of Alternate #1.

RECOMMENDED ACTION:

That the Board authorize the Chief Executive Officer to enter into a contract with **Sterling Professional Group, LLC** as the lowest and best bidder for Bid #6388 – **Sleepy Hollow Clubhouse Renovation,** Brecksville Reservation, in the not to exceed amount of \$183,340. In the event that the bidder cannot satisfy the bid the award will be given to the next successive bidder who the Board, in its discretion, has reflected in the minutes as being the next lower and best bidder who can satisfy the bid. The difference in cost and all related costs to the difference will be assumed by the original bidder and/or surety. Form of the contract to be approved by the Chief Legal and Ethics Officer.

<u>BID # 6391 SUMMARY</u>: LAKEFRONT BIKEWAY / CANAL BASIN PARK CONNECTORS – OHIO & ERIE CANAL RESERVATION

(Originating Sources: Sean E. McDermott, P.E., Chief Planning and Design Officer/Tammy Oliver, Director of Project Development)

Background:

On April 21, 2016, the Board authorized submission of the Re-Connecting Cleveland: Pathways to Opportunity application to the U.S. Department of Transportation's highly competitive Transportation Investment Generating Economic Recovery ("TIGER") discretionary grant program. The application, submitted in partnership with The Trust for Public Land (TPL) and L.A.N.D. studio, Inc. (LAND studio), was awarded in the amount of \$7,950,000 in July of 2016, leveraging nearly another \$8.5M in matching funds. The TIGER project entails five components: the Wendy Park Bridge, Whiskey Island Connector, Red Line Greenway, Cleveland Lakefront Bikeway Connector, and Canal Basin Park Connector. Details of the federal grant agreement were finalized and executed on May 30, 2017.

Since executing the TIGER agreement, staff has been working with the respective engineering teams on the development of plans for each of the project components. Due to their proximity, the Cleveland Lakefront Bikeway Connector and Canal Basin Park Connector have been designed in a single set of construction documents, with design led by Michael Baker International, and packaged as the Lakefront Bikeway / Canal Basin Park Connectors ("Connectors").

The Connectors will provide valuable trail links between existing and planned trail networks, and consist of the installation of two trail segments in the Flats in the City of Cleveland. The first segment is approximately 1,300' of new 10 foot wide, off-road, shared use, paved trail along Main Avenue (approximately 800' connecting the Cleveland Lakefront Bikeway to the Cleveland Foundation Centennial Lake Link Trail) and along Detroit Avenue (approximately 500' of trail connecting the Cleveland Foundation Centennial Lake Link Trail to the west edge of the Center Street swing bridge) on the West Bank of the Flats in the City of Cleveland. The second segment consists of constructing sidewalk improvements, pavement resurfacing, and striping dedicated bicycle lanes along the right-of-way on Center Street from the east edge of Center Street Swing Bridge to the intersection of Columbus Road and West Street in the City of Cleveland (approximately 1,100' long). Construction will commence in early 2019 and be complete by July 12, 2019.

Funding for construction of the Connectors is comprised of a portion of the TIGER grant (\$560,000), financial support from project partner TPL (\$140,000), and Cleveland Metroparks capital funds. As the TIGER grant is federally sourced, the project will be administered as an Ohio Department of Transportation ("ODOT") Local Public Authority ("LPA") project, with Cleveland Metroparks as the local sponsor. As part of the LPA process, projects are required by ODOT to meet a Disadvantaged Business Enterprise ("DBE") requirement goal. The DBE participation goal for the Connectors is seven percent (7%) of the project value. In their submissions, bidders must reflect compliance with the goal through a DBE Utilization Plan in order to be considered qualified.

Bid #6391 was issued on November 15, 2018. In addition to the Base Bid, bidders were asked to provide alternate pricing for:

- Add Alternate 1 Tree Plantings
- Add Alternate 2 Bridge Warning Gate Relocation

Bid Results:

On December 10, 2018, the following sealed bids were received for Bid #6391 Lakefront Bikeway / Canal Basin Park Connectors – Ohio & Erie Canal Reservation:

BID #6391 Lakefront Bikeway / Canal Basin Park Connectors										
	R	J Platten		Schirmer			Co	ok Paving		
	Co	ntracting	Ca	nstruction,		Perk		&	L	ockhart
Bid Items	C	ompany*		LLC	Cor	mpany, Inc.	Co	nstruction	Cor	crete Co.
Base Bid	\$	677,179	\$	708,750	\$	723,040	\$	705,435	\$	725,893
Base Bid Sub-Total	\$	677, 179	\$	708,750	\$	723,040	\$	705, 435	\$	725,893
Alt. No. 1 - Tree Plantings	\$	11,640	\$	13,000	\$	12,000	\$	19,500	\$	19,000
Alt. No. 2 - Bridge Warning Gate Relocation	\$	19,220	\$	15,000	\$	25,000	\$	20,000	\$	20,000
Bid Alternates Sub-Total	\$	30,860	\$	28,000	\$	37,000	\$	39,500	\$	39,000
Overall Bid Total	\$	708, 039	\$	736,750	\$	760,040	\$	744,935	\$	764,893
Engineer's Estimate - \$700,000										

Bid Analysis:

Following the receipt of the bids, Cleveland Metroparks staff and compliance staff from ODOT performed a thorough review of all submissions. *Although RJ Platten Contracting Company was the initial Apparent Low Bidder (ALB), their bid was deemed non-responsive by ODOT because they did not submit a DBE Utilization Plan prior to, or at the time of, bid opening. In turn, the second low bidder, Schirmer Construction, LLC (Schirmer), of North Olmsted, Ohio, became the ALB.

Schirmer has completed all of the necessary submissions required for award, and they have performed a number of large, challenging projects successfully for Cleveland Metroparks, most recently including the Fort Hill Steps, as well as Valley Parkway Connector Trail Phase 1 and Phase 2. Therefore, staff recommends that the Connectors project be awarded to Schirmer. Furthermore, staff recommends the acceptance and award of Alternate #1 and Alternate #2.

RECOMMENDED ACTION:

That the Board authorize the Chief Executive Officer to enter into a contract with **Schirmer Construction, LLC,** as the lowest and best bidder for Bid #6391 - Lakefront Bikeway /
Canal Basin Park Connectors, Ohio & Erie Canal Reservation, for a lump sum amount of \$736,750. In the event that the bidder cannot satisfy the bid the award will be given to the next successive bidder who the Board, in its discretion, has reflected in the minutes as being the next lower and best bidder who can satisfy the bid. The difference in cost and all related costs to the difference will be assumed by the original bidder and/or surety. Form of the contract to be approved by the Chief Legal and Ethics Officer.

SOLE SOURCE #6393 SUMMARY: PAID MEDIA ADVERTISING FOR 2019

HIGHLIGHTS AT A GLANCE
2018 Expenditures = \$1,783,405
2019 Estimate = \$1,850,000

This item provides for paid media advertising to be used/secured on an "as-needed" basis throughout 2019 in support of the following initiatives: grow attendance/usage for zoo, golf, parks, rental facilities and retail.

The media advertising mix and vendor allocations will be based on ability to effectively and efficiently reach the relevant target market(s) specific to each initiative.

The following is a summary of the advertising mediums and anticipated vendors. Actual expenditures for a given vendor will depend on market driven factors determined at the time of the actual advertising buys, therefore the recommendation authorizes an overall "not to exceed" \$1,850,000 amount, versus a specific spend allocation by medium and/or vendor.

Advertising Mediums & Anticipated Vendors (include, but are not limited to):

- **Digital** (Online Display/Paid Search/Mobile): Cool Cleveland, Facebook, GayWeddings, Google, Pandora, WeddingWire
- Outdoor (Billboards/Transit): Clear Channel Airports, Lamar, Outfront Media
- Radio: Cleveland Indians Radio Network, Entercom (i.e. WDOK/WKRK), iHeartMedia (i.e. WHLK, WMJI), Radio One (i.e. WENZ, WZAK), TSJ Media, WCPN, WKNR
- **Print**: Call and Post, Crain's, Destination Cleveland, Great Lakes Publishing, La Prensa, Northeast Ohio Boomer, Northeast Ohio Parent, The Knot
- Television: Spectrum Reach, Viamedia, WEWS, WJW, WKYC, WUAB/WOIO

Media buys are purchased utilizing <u>funds contributed by branded product sponsors</u>, (i.e., Cleveland Clinic, Cuyahoga Community College, KeyBank) and general fund Marketing.

RECOMMENDED ACTION:

That the Board approve the purchase of various sole source paid media advertising buys, Sole Source #6393, for a total cost not to exceed \$1,850,000. In the event the log of consumption approaches 90 percent of the estimate, an action item will be presented to the Board requesting an increase.

US COMMUNITIES CO-OP #6395 SUMMARY:

2019 OPERATIONAL PURCHASES (SMALL WARES, DISPOSABLES) AND CAPITAL EQUIPMENT for various locations throughout Cleveland Metroparks

Background:

The following represents the **Operational Purchases** (small wares and disposables) for day to day business operations and **Capital Equipment** for any capital projects that come up in the food and beverage area.

Recommended Operational Purchases and Capital Equipment:

Operational purchases and capital equipment will be purchased through the US Communities Government Purchasing Alliance cooperative purchasing program, kept on file in the Purchasing Division, and purchased based upon standard Cleveland Metroparks purchasing policies. The following items are recommended for purchase from US Communities supplier, specifically Trimark SS Kemp (US Communities Premier contract number 682732).

Breakdown of Operational and Capital Equipment by location (included, but not limited to):

Location – Small Ware and Disposables	Estimated Cost
The Chalet	\$2,500
Wallace Lake Concessions	\$5,000
Huntington Beach Concessions	\$3,000
Edgewater Pier Concessions	\$2,500
Edgewater Beach House Concessions	\$30,000
Hinckley Spillway Concessions	\$1,000
Ledge Pool Concessions	\$1,000
E. 55 th Marina Concessions	\$15,000
Merwin's Wharf	\$30,000
Euclid Beach Concessions	\$5,000
Wildwood Concessions	\$8,000
Emerald Necklace Marina Concessions	\$15,000
Operational Total	\$118,000
Location – Capital Equipment	Estimated Cost
Enterprise Locations	\$35,000
Capital Equipment Total	\$35,000
Total	\$153,000

RECOMMENDED ACTION:

That the Board authorize an award of US Communities Co-Op #6395 for the purchase of Operational Purchases and Capital Equipment from Trimark SS Kemp, in the sum of \$153,000 as specified in the summary and maintained in the Procurement Office files in full cooperation of US Communities Premier Contract Number 682732 and Cleveland Metroparks purchasing policies. In the event the log of consumption approaches 90 percent of the estimate, an action item will be presented to the Board requesting an increase.

OHIO CO-OP ORC 125 #6398 SUMMARY: THREE (3) RANGER DISPATCH CENTER RADIO CONSOLES AND 40

MOBILE CAR RADIOS

Background

The Cleveland Metroparks Ranger Dispatch Center radio consoles and supporting equipment and well as mobile (car) radio fleet is nearing its "end of life" meaning it is out of warranty, is experiencing frequent malfunctions, is no longer supported through software maintenance releases, and soon will become unserviceable. To ensure the greatest safety to the public and maximize financial opportunities moving forward, staff recommends the following purchase/upgrade.

History

Since 2011, Cleveland Metroparks has utilized the "MARCS" radio system (built by the State of Ohio – DAS) which connects to digital radio consoles at Ranger Headquarters and EF Johnson portable radios and car radios for staff. However, these radios will become un-serviceable and non-repairable in the coming months and it is essential the Park District purchases new equipment in order to alleviate future gaps in service and coverage. The new radios recommended by staff can be seamlessly incorporated into the existing MARCS system.

Recommendation

Cleveland Metroparks staff recommends the purchase of Ranger Dispatch Center Radio Console and accessories <u>from Ohio State contractor</u>, specifically **Motorola Solutions**, **Inc**. (as per quote Metroparks_11202018) including the following:

Quantity	<u>Description</u>	Unit Price	<u>Total</u>
3	Dispatch Center Radio Console MCC 5500	\$58,906.90	\$176,720.70
	OP Cab II/PS, includes electronic shelf		
	(CES) II, tech global evolution series 24		
	inch with touch monitor, APX8500 all		
	band MP Mobile, mini workstation, hybrid		
	control station combiner, licenses, and		
	accessories		
40	Motorola APX 4500 7/800, includes	\$2,469.20	\$98,768.00
	trunking baud single system and		
	accessories		
40	Trade in value	(\$250.00)	(\$10,000.00)
40	Subscriber Programming	\$440.00	\$17,600.00
		TOTAL	\$283,088.70

RECOMMENDED ACTION:

That the Board approve the purchase of **Motorola Dispatch Center Radio Consoles and Mobile Car Radios** as per Ohio Co-Op ORC125 #6398, equipped as specified in the above summary, from **Motorola Solutions, Inc. for a total cost of \$283,088.70** in full utilization of the Ohio Cooperative Purchasing Program, Contract Number 7573077-0. In the event the log of consumption approaches 90 percent of the estimate, an action item will be presented to the Board requesting an increase.

DECEMBER 20, 2018 87861

OHIO CO-OP #6399 SUMMARY: TWO (2) NEW 2019 4DR AWD FORD EXPLORER (POLICE SPECIAL) SUV'S FOR RANGERS (REPLACEMENTS)

DESIGNATION	Rangers (4016030-574002)
UNIT(S) REPLACED	E00907 – 2007 Ford Crown Victoria – 144,000 miles
	E01107 – 2007 Ford Crown Victoria – 202,000 miles
NEW UNIT BASE COST plus ACCESSORIES, Includes Delivery	\$30,375 each
Description	Each vehicle will be equipped with: 3.7L V6 Engine, 6-Speed Auto Transmission, Exterior Color is Oxford White, Interior Color is Charcoal Black Cloth, Bucket Cloth Rear Seats, Rear View Camera, LED Spot Light, and all standard equipment with a standard warranty, as per Quote and in full cooperation with State of Ohio Contract Number RS901214
TOTAL ORDER (x2)	\$60,750

The replaced units will go to on-line auction or replace units of lesser value that will go to on-line auction.

RECOMMENDED ACTION:

That the Board approve the purchase of **two** (2) New 2019 4DR AWD Ford Explorer (Police Special) SUV's, equipped as specified in the above Ohio Co-Op #6399 summary, from Lebanon Ford Commercial Vehicle Center, for a total cost of \$60,750 in full utilization of the Ohio Cooperative Purchasing Program, Contract Number RS901214. In the event the log of consumption approaches 90 percent of the estimate, an action item will be presented to the Board requesting an increase.

SOLE SOURCE #6400 SUMMARY: FINANCIAL SOFTWARE SYSTEM (MUNIS)

SUPPORT AND LICENSE for a five (5) year period beginning December 16, 2018 through December 28,

2023

Background

In 2015, Cleveland Metroparks released RFP #6053 (Financial Software System) and received Board approval on November 12, 2015 for MUNIS by Tyler Technologies. In 2017, Cleveland Metroparks implemented MUNIS, which provides an all-inclusive financial software system that improves workflow and real-time data to all users.

Currently, MUNIS is approximately \pm \$78,500 per year. Cleveland Metroparks recommends adding a yearly increase allowance of five (5) percent year over year, as the maintenance agreement automatically renews for a one-year period unless cancelled by Tyler Technologies, Inc. or Cleveland Metroparks.

Costs for December 16, 2018 through December 28, 2019 are as follows:

Description	Prices:
Support & Update Licensing Maintenance 12/29/18 – 12/28/19	\$52,777.31
Tyler System Management Services Support 12/29/18 – 12/28/19	\$13,194.62
Disaster Recovery Contract 12/16/18 – 12/15/19	\$12,566.30
Total	\$78,538.23

RECOMMENDED ACTION:

That the Board authorize the Chief Executive Officer to enter into an agreement, in a form approved by the Chief Legal & Ethics Officer, between Cleveland Metroparks and **Tyler Technologies, Inc. in an amount not to exceed \$450,000**, as summarized above and maintained on file for Sole Source #6400, for the Financial Software System (Munis) for a five (5) year period beginning December 16, 2018 through December 28, 2023, with an option to renew at Cleveland Metroparks sole discretion for additional terms as deemed necessary. In the event the log of consumption approaches 90 percent of the estimate, an action item will be presented to the Board requesting an increase.

SERVICES (\$10,000 - \$50,000) ACQUIRED SINCE LAST BOARD MEETING (Presented 12/20/18)

Cleveland Metroparks By-Laws, Article 5 (Procurement), Section 4 (a), as revised and approved by the Board of Park Commissioners on January 10, 2013, "The CEO is authorized to enter into contracts and contract amendments for construction, change orders, and to purchase equipment, goods and services, and real estate, without prior approval of the Board in each instance, if the cost of the contract or contract amendment, for any single project, or the amount of the purchase, does not exceed \$50,000. Any contracts where the cost exceeds \$10,000 or any purchase where the amount exceeds \$10,000, and approved by the CEO, shall be reported to the Board at its next regularly scheduled meeting following the execution of said contract or said purchase," the following is provided:

REF. NO. / ITEM – SERVICE	VENDOR	COST	PROCEDURE
New dura-mesh green winter pool cover for Ledge Pool.	Ohio Pool Equipment	\$10,645.76	(7)
New Ventrac Utility Tractor 4500P with cab for Zoo.	Baker Vehicle Systems, Inc.	\$35,058.25	(2)
20 new handheld Pro-2D scanners for Zoo (Centaman).	Stimare LLC	\$14,600.00	(3)
Testing for rabies and vaccines for Zoo staff.	Occupational Health Ctrs.	\$16,559.00	(7)
Xerox C8070 Altalink color multifunctional copier (\$19,278) and Xerox B405 Versalink multifunctional printer (\$1,500) for Zoo Administration.	ComDoc, Inc.	\$20,428.00	(2)
31 OptiPlex 3060 SFF desktop computers, 25 17" breeze touch monitors, and 6 24" touch monitors.	Dell	\$36,215.45	(2)
TrendMicro antivirus and remote installation services.	CDW Government, Inc.	\$10,942.00	(7)
LinkedIn services for recruiter account, manage jobs and network search for Human Resources.	LinkedIn	\$11,025.00 <u>11,025.00</u> \$22,050.00	(3)

<u>SERVICES (\$10,000 - \$50,000) ACQUIRED</u> (cont.)

REF. NO. / ITEM – SERVICE	<u>VENDOR</u>	<u>COST</u>	PROCEDURE
Various kayaks for Outdoor Recreation.	Riverside Kayak Connection	\$15,728.00	(7)
TR-25A (20' tracks with standard airlock release) vehicle lift for Zoo Garage.	Mohawk Resources Ltd.	\$19,803.07	(2)
Prisoner housing.	City of Strongsville	\$ 2,200.00 2,000.00 2,000.00 3,000.00 1,500.00 3,000.00 \$13,700.00	(3)
Mobile trailer rental for temporary offices for Ranger Mounted Unit at Timberlane Farms.	Apple Mobile Leasing Inc.	\$ 2,600.00 2,175.00 8,025.00 \$12,800.00	(6)
Long Term Disability coverage for 2018.	Reliance Standard Life Insurance Company	\$ 4,725.00 11,241.82 2,000.00 \$17,966.82	(6)
2018 roof replacement for Sleepy Hollow Golf Course Maintenance Building and Mill Stream Run Intern House.	Franciscus Inc.	\$24,400.00	(7)
Invasive plant control at the Palmieri property in the Brecksville Reservation.	Enviroscience, Inc.	\$11,303.04	(7)
Cooperative contract between Cleveland Metroparks and ODOT relative to the Edgewater Park roundabout project for preliminary engineering and right of way charges incurred by the State.	ODOT	\$40,000.00	(3)
Various animal caging for Zoo Education.	Corners Limited	\$21,300.00	(3)

<u>SERVICES (\$10,000 - \$50,000) ACQUIRED</u> (cont.)

REF. NO. / ITEM – SERVICE	VENDOR	<u>COST</u>	PROCEDURE
Whiskey Island Marina Assessment for hydrographic survey of rubble mound/floating breakwater and survey water depths at the floating breakwater anchorage locations.	KS Associates, Inc.	\$34,715.00	(7)
Audio/Visual upgrades for Windows Room at Zoo.	Sound Com	\$34,330.24	(2)
Replacement coils for RainForest HVAC air handler number 1.	Eierdam & Associates Inc.	\$11,628.00	(7)
Trim and siding materials for Lakefront Management Center and Gordon Park Restrooms.	Sliman Lumber Co.	\$14,834.73	(7)
Fire extinguisher inspections and services to be supplied to various locations throughout the park for a one (1) year period beginning May 1, 2018 through April 30, 2019.	ABC Fire Inc.	\$20,000.00 10,000.00 \$30,000.00	(7)
One (1) new Club Car Carryall 700 with enclosed cab and one (1) new Club Car Villager 4 seat cart with top.	South Eat Golf Car Co.	\$23,362.40	(2)
Additional electrical work of the existing electrical circuit feeding roadway lights on the south side of Kite Field.	R & K Electric, LTD	\$37,594.76 <u>12,405.00</u> \$49,999.76	(2)
Professional structural engineering services for future installation of Shade Sails at East 55 th Street Marina, Merwin's Wharf Patio, and Emerald Necklace Marina Banquet Room Patio.	I A Lewin, P E & Associates	\$15,000.00	(5)
Engineering services for Wendy Park/Lakefront connector bridge for proposed pedestrian bike path over Norfolk Southern railroad.	Norfolk Southern Railway Co.	\$11,217.16 12,598.00 <u>8,787.00</u> \$32,602.16	(3)

DECEMBER 20, 2018 87866

SERVICES (\$10,000 - \$50,000) ACQUIRED (cont.)

REF. NO. / ITEM – SERVICE	<u>VENDOR</u>	COST	PROCEDURE
Audio/Visual upgrades to the banquet room at the Emerald Necklace Marina.	Sound Com	\$20,283.05	(2)
Six (6) New POS Stand Kits & Terminals for E. 55 Marina and Food Service, Emerald Necklace Marina and Food Service, and Wildwood Marina (two POS Systems).	Square, Inc.	\$11,351.00	(3)
Painting for Lakefront Management Center and Restrooms, and Gordon Park Restroom, Lakefront Reservation.	SRK Enterprises, Inc.	\$28,540.00	(7)
Time and labor for trim and siding replacement at Lakefront Management Center and Restrooms; Gordon Park Restrooms, Lakefront Reservation.	Southwest Companies, Inc.	\$45,480.00	(7)

======= KEY TO TERMS ==============

- "BID" Formal bid invitations sent and advertised in *The Plain Dealer* 15 days preceding the bid opening.
- (2) "COOPERATIVE" Purchased through cooperative purchasing programs i.e. State of Ohio, US Communities, etc.
- (3) "SOLE SOURCE" Purchased from one source as competitive alternatives are not available.

(1)

- (4) "PROPRIETARY" Merchandise purchased for resale directly from the brand's manufacturer.
- (5) "PROFESSIONAL SERVICE" Services of an accountant, architect, attorney at law, physician, professional engineer, construction project manager, consultant, surveyor or appraiser as outlined under Article 5, Sections 1-4 of the Board By Laws and defined by ORC 307.86.
- (6) "COMPETITIVE QUOTE (up to \$10,000)" Originally estimated \$10,000 or less, quoted by three vendors.
- (7) "COMPETITIVE QUOTE (over \$10,000 to \$50,000)" Chosen through the accumulation of three written quotes.

CONSTRUCTION CHANGE ORDERS OR AMENDMENTS TO PROFESSIONAL SERVICE CONTRACTS (12/20/18)

Pursuant to Cleveland Metroparks By-Laws, Article 5 (Procurement), Section 4 (b) and (c), as revised and approved by the Board of Park Commissioners on January 10, 2013, "...the CEO is not authorized to enter into any change orders to construction contracts, without prior approval of the Board in each instance, except that the CEO is authorized to enter into change orders to construction contracts, without prior approval of the Board in each instance, where the additional cost is less than THE LESSER OF: (i) \$50,000, or (ii) ten percent (10%) of the cost of the contract. Each change order by the CEO under this Article shall be reported to the Board at the next meeting of the Board following the execution of said change order."

(c). "Amendment to Professional Service Contract. For professional service contracts greater than \$50,000, the CEO is not authorized to enter into any amendment to professional services or other special services agreement, without prior approval of the Board in each instance, except that the CEO is authorized to enter into amendments to professional services and other special services agreements for additional fees, without prior approval by the Board in each instance, where the additional fees for the agreement by the CEO pursuant to this Section, aggregate less than THE LESSER OF: (i) \$50,000, or (ii) ten percent (10%) of the cost of the agreement. Each amendment by the CEO under this Section shall be reported to the Board at the next meeting of the Board following the execution of said amendment.", the following is provided:

<u>Contract</u>	<u>Item/Service</u>	<u>Vendor</u>	Change Order or
			Amendment
Whiskey Island Marina Fire Suppression and	Additional work for	Nerone & Sons, Inc.	Change Order #4
ADA Docks Project	electrical repairs for the connection for the shore		-
Revised Contract Amount:	to docks A, B, C, and E.		
Change Order No. 4 adds			
\$33,285.00 and revises total to			
\$478,456.88			

APPROVAL OF VOUCHERS AND PAYROLL.

No. 18-12-170: It was moved by Vice President Berry, seconded by Vice President Rinker and carried, to approve payroll and vouchers, employee withholding taxes,

and ADP payroll, as identified on pages **87923** to **88192**.

Vote on the motion was as follows:

Ayes: Ms. Berry and Mr. Rinker.

Nays: None.

AWARD OF BIDS; CONSTRUCTION CHANGE ORDERS; STATUS RE: CAPITAL PROJECTS.

The following were presented to the Board for award/acknowledgment: bid tabulations, as shown on pages <u>87850</u> through <u>87862</u>; \$10,000 to \$50,000 purchased items/services report, pages <u>87863</u> through <u>87866</u>; and construction change orders, page <u>87867</u>.

PUBLIC COMMENTS.

Ms. Marty Lesher of Olmsted Township read from a prepared statement. Comments were also made by Mr. Norm Phonski of Hooples on Columbus Road and Mr. Lennie Stover of KOPG. All such comments can be heard in their entirety by accessing the "About" section of Cleveland Metroparks website at https://clevelandmetroparks.com/about/cleveland-metroparks-organization/boards-of-park-commissioners.

INFORMATION/BRIEFING ITEMS/POLICY.

a. Chief Executive Officer's Employee Guests

(Originating Source: Brian M. Zimmerman, Chief Executive Officer)

Joseph M. Fischer, Zoo Interpreter

Joseph Fischer has worked as a Zoo Interpreter for Cleveland Metroparks Zoo since September 2017. Joe brought to his position a wide range of experience that he gained through volunteer and work experiences. While employed as a teaching assistant at Kent State University, he performed research in Cleveland Metroparks on the giving-up densities and influence of predator presence of white-tailed deer and utilized crude protein composition of deer diets. He also oversaw multiple experiments performed by undergraduates while in South Africa and presented a vervet monkey ethogram study to Green Valley Elementary School third graders. In addition, Joe served as an assistant to the volunteer program manager for the Akron Zoo where he developed current animal welfare training and trained on the handling and presentation of education department animal ambassadors (milk snake, corn snake, rat snake, ball python, prehensile tailed skink, hedgehog, three-banded armadillo, leopard gecko). Joe holds an Associate of Applied Science from Community College of the Air Force; a Bachelor of Science in Zoology from Kent State University; and is currently pursuing a PhD in Biological Sciences-Ecology from Kent State University.

<u>INFORMATION/BRIEFING ITEMS/POLICY</u> (cont.)

Kirstie L. Kocjancic, Guest Operations Lead – Cleveland Metroparks Zoo

Kirstie Kocjancic has been employed at Cleveland Metroparks Zoo since July 2017 when she was hired into the position of Guest Services Operations Lead. Just prior to joining the Guest Services team, Kirstie was employed at Utah's Hogle Zoo in Salt Lake City as an Admissions Supervisor where she supervised 51 employees. She was responsible for hiring, training, monitoring and mentoring all members of the Guest Services team to ensure that zoo policies were met, and that outstanding guest service standard were achieved. Kirstie also maintained all aspects of the Gateway and eGalaxy ticketing systems and oversaw all aspects of the Free Field Trip School Admission Program and Lost and Found Program. While at the Hogle Zoo, Kirstie learned how to work under stressful and emergency situations, qualities that she utilizes in her current position. Kirstie holds a Master of Science in Anthropology from University of Utah with a concentration in Evolutionary Ecology, and a Bachelor of Arts in Anthropology from Penn State University with a minor in Classics and Ancient Mediterranean Studies.

b. Monitoring Green Infrastructure at the Watershed Stewardship Center with Kent State University

(Originating Sources: Joseph V. Roszak, Chief Operating Officer/Terry L. Robison, PhD, Director of Natural Resources/Jennifer Grieser, Senior Natural Resource Manager

As briefly described at the May Board meeting, the Division of Natural Resources received funding from Ingalls Foundation to further investigate the performance of and threats to green infrastructure surrounding the Watershed Stewardship Center (WSC) at West Creek Reservation, building off previous studies supported by the Emerald Necklace Endowment Fund. In partnership with Kent State University (KSU), goals for this second phase include assessing adjacent landfill impacts and monitoring road salt stress while engaging students and volunteers throughout the process.

This study exemplifies the mission of the WSC by advancing the science of stormwater management, applying what we have learned and involving the community throughout the process. Data were collected from 84 storm events during phase 1, which provided insights about stormwater retention, peak flow reduction and water quality parameters. The results were then able to inform design and maintenance recommendations for green infrastructure at WSC. The project also contributed core data towards two Masters of Science theses, one undergraduate independent study, one National Science Foundation Research Experience for Undergraduates (Oberlin College student) and four classes. The project team delivered more than 30 public presentations to a wide variety of audiences – watershed volunteers, stormwater professionals, scientists and students. KSU also convened an Advisory Board of internal and external experts representing USEPA, ODNR, SWCD, CRWP, EDG, MKSK, Gresham Smith & Partners and Heidelberg University.

INFORMATION/BRIEFING ITEMS/POLICY (cont.)

Phase 1 entirely informed the study design for Phase 2. For example, phase 1 results indicated high levels of road salts in the Working Wetland, so Phase 2 includes a higher density of conductivity probes to better detect road salt origins and fluctuations. Phase 1 results also measured an output of phosphorous from the Green Roof likely caused by fertilization. After ceasing these fertilizing practices, phase 2 aims to document a reduction in phosphorous outflow. The study also found that landfill runoff contributed high levels of turbid water into the Working Wetland, bypassing the adjacent stream. The team aims to document a reduction in turbidity after modifications to the landscape redirect storm runoff. Finally, phase 2 incorporates volunteers and students more directly in the project by having them collect grab samples for water quality measurements and conducting "Raincoat Walks" to collect observational data.

c. Zoo Coursework at Rhodes School of Environmental Studies

(Originating Source: Vicki Searles, Director of Conservation Education)

In 2013 Key Bank Foundation provided a \$300,000 grant to fund STEM education programming associated with the Cleveland Metropolitan School District (CMSD). This provided support for Zoo programs and transportation connected with 5 STEM primary schools (Orchard School of Science, Michael R White, Mound, Hannah Gibbons and George Washington Carver). We provided Nature Play, and scientific inquiry programming for students, professional development for teachers and transportation to and from the Zoo.

As the K-8 STEM programming was coming to a close in 2017, the Zoo Society and Zoo received a new grant of \$300,000 from Key Bank Foundation for middle school and high school conservation programming for three school years beginning 2018.

As the first semester comes to a close, under the leadership of Education Manager Christine Korhnak, we have hired education specialist Kevin James who is working closely with teachers and administrators from Rhodes School of Environmental Studies to develop courses for students in grades 10, 11 and 12 focusing on the multidisciplinary aspects of Zoo global conservation programs. The 10th grade curriculum focuses on giraffe conservation and our partnership with Giraffe Conservation Foundation. The 11th grade programming will highlight illegal wildlife trade and how students can facilitate community involvement. Beginning in fall 2020 the 12th grade coursework will entail an in-depth look at gorilla conservation and our work with the Dian Fossey Gorilla Fund International to improve the future for gorillas and those that live near them.

Outcomes we hope to see are improved attendance and academic scores, increase in graduation rate and improvement in leadership abilities for students enrolled for all three years of the program.

INFORMATION/BRIEFING ITEMS/POLICY (cont.)

d. Solon to Chagrin Falls Trail

(Originating Sources: Sean E. McDermott, P.E., Chief Planning and Design Officer/Kyle G. Baker, Senior Assistant Legal Counsel & Director of Real Estate/Isaac D. Smith, Conservation Program Manager/Mayor Edward Kraus, City of Solon)

Cleveland Metroparks identified in its Strategic Plan the need to pursue bicycle and pedestrian connections to neighborhoods and regional trails and greenways. Additionally, Cleveland Metroparks South Chagrin Reservation Master Plan Update (2015) indicates opportunities to improve connectivity to the reservation and identifies the Solon to Chagrin Falls Trail corridor as a connection opportunity. In 1998 Cleveland Metroparks acquired the approximately 2-mile segment of railroad extending from the Village of Chagrin Falls (Chagrin Falls) to the Solon-Bentleyville municipal boundary. The intent of this acquisition was to improve trail connectivity with South Chagrin Reservation. During that same time period, the City of Solon (Solon) acquired another approximately 2-mile segment of the same railroad corridor that extends from the Solon-Bentleyville municipal boundary to S.O.M. Center Road. Each segment of the railroad corridor is separated by the Aurora Branch of the Chagrin River, as the historic railroad bridge was removed sometime prior to each acquisition.

In the years since acquiring the railroad corridor, Solon did not express interest to connect the two former railroad segments with a rail-trail. However, in early 2018 newly elected Mayor Edward Kraus of Solon initiated coordination with Cleveland Metroparks staff to connect the two railroad segments with a rail-trail that would link Solon and Chagrin Falls together and began taking steps to raise the funds necessary for the rail-trail on the property they own. In the fall of 2018 Solon was awarded nearly \$800,000 in grant funding towards the project. Working with Solon and Chagrin Falls to develop this trail connection helps fulfill Cleveland Metroparks Strategic Goals of Protection, Relevancy, and Connections. Solon, Chagrin Falls, and Cleveland Metroparks are exploring a Project Development Agreement (PDA) to facilitate connecting Solon with South Chagrin Reservation and Chagrin Falls. This PDA seeks to commit staff time for the expertise and fund-raising necessary to design and construct the trail connection over the Aurora Branch of the Chagrin River.

Mayor Krause from the City of Solon was present and addressed the Board. Comments were also heard by Solon resident, John Cilantro.

e. 2018 Reservation Plan Updates

(Originating Sources: Sean E. McDermott, P.E., Chief Planning and Design Officer/Kelly Coffman, Senior Strategic Park Planner)

Reservation Master Plans for Bradley Woods, Huntington, Mill Stream Run, and Rocky River Reservations have been updated this year. Draft plans were shared with the Board at the August 16, 2018 meeting. The Park District hosted a series of six public Open Houses during September to gather input from the community. Plans were also posted on the Cleveland Metroparks website.

<u>INFORMATION/BRIEFING ITEMS/POLICY</u> (cont.)

More than 150 people attended the meetings. Over 130 comments were collected and reviewed by staff. Edits to the plans were evaluated during a November meeting with the internal stakeholder team, and the master plans were finalized earlier this month. Staff will present the finalized plan updates, which have been informed by a team of internal stakeholders. The team includes representatives from park operations and management, planning and design, natural resources, marketing and communications, law enforcement, real estate, and outdoor experiences.

The draft final plans update the Reservation Master Plans completed in 2012 as part of the Emerald Necklace Centennial Plan. A rolling cycle of plan updates began in 2014; this year's plans conclude the current round of updates.

The plans help translate the Park District's Strategic Goals into actions at the reservation level and meet the National Recreation and Park Association's (NRPA) Commission for Accreditation of Park and Recreation Agencies (CAPRA) guidelines for planning activities.

f. Capital Projects 2018 – The Year in Review

(Originating Sources: Sean E. McDermott, P.E., Chief Planning and Design Officer/Jim Rodstrom, P.E., Director of Construction)

2018 was an exciting year for capital projects in the Park District. Projects completed in 2018 vary from transformational lakefront improvements, zoo exhibits, strategic regional trail connections, bridges, natural surface trails, infrastructure upgrades, parkway and all-purpose trail paving, roof replacements, painting, and many other impactful endeavors. Staff will provide a brief overview of team's accomplishments.

g. 2018 Year End Review

(Originating Sources: Brian Zimmerman, Chief Executive Officer/Jacqueline Gerling, Communications Director)

As 2018 comes to a close, Cleveland Metroparks leadership team reflects on significant projects and achievements over the past year. As the organization moved into its second century of stewardship, a new study revealed Cleveland Metroparks generates \$873 million annually for the regional economy. This year, Cleveland Metroparks created new connections, strengthening the Emerald Necklace. From the acquisition of the 127-acre Astorhurst Park in Walton Hills, to the integration of Dunham Park in Maple Heights, the Park District acquired 227 acres in 10 communities, and now serves 49 communities. Completion of the Valley Parkway Connector all-purpose trail, construction of several natural surface trails, including Rocky River Reservation's West Channel Pond Loop added to the vast trail network. Investment continues throughout the Park District including the completion of the Trailside Program Center, renovations at the former historic Coast Guard Station, Seneca Golf Course Phase III, Emerald Necklace Marina renovations, Asian Highlands and Mandel Welcome Pavilion at Cleveland Metroparks Zoo, and the upcoming Euclid Beach Pier.

INFORMATION/BRIEFING ITEMS/POLICY (cont.)

Cleveland Metroparks launched its new, award-winning brand campaign 'Time to Explore,' encouraging guests to experience the Emerald Necklace in new ways. Building on its foundation of nature education programming, Cleveland Metroparks launched Nature Based Preschool at Rocky River Reservation. 2018 built on last year's record recreational visits with the inaugural Taste on the Lake and Asian Lantern Festival events and setting new attendance records for the Edgewater LIVE and Euclid Beach LIVE concert series. Lakefront Reservation saw enhanced guest amenities, including the new Edgewater Nature Shop featuring stand up paddleboard rentals and the Edgewater Book Box in partnership with the Cuyahoga County Public Library.

From the \$1.88 million Ohio EPA grant to restore wetlands in Bonnie Park, to the \$4 million Ohio EPA grant to protect 73 acres of greenspace and valuable wetlands in South Chagrin Reservation, the impact of Cleveland Metroparks conservation efforts was vast. Cleveland Metroparks Zoo raised a total of nearly \$184,000 for wildlife conservation through the actions of guests on-site and online, including more than \$10,500 raised through Zoo baby naming opportunities.

The organization received national, regional and local recognition throughout the year. Honors include CAPRA reaccreditation, National Association of County Park and Recreation Officials awards for the Edgewater Beach House construction & Acacia Reservation restoration, Ohio Parks and Recreation Association's 1st place Marketing Innovation Award for the 'Time to Explore' campaign, Ohio Auditor of State Award with Distinction, and winner of NorthCoast 99 'Best Workplaces' for the 12th consecutive year. Moving into 2019, Cleveland Metroparks looks to continue improving connections and building on education and recreation opportunities throughout the Park District to deliver high quality results to the residents of Cuyahoga County and Hinckley Township.

DATE OF NEXT MEETING.

The next Regular Meeting of the Board of Park Commissioners was scheduled by the Board for Thursday, January 17, 2019, 8:00 a.m. at the Board's office, 4101 Fulton Parkway, Cleveland, Ohio.

Secretary.

ADJOURNMENT.

<u>No. 18-12-183</u> :	There being no further matters to come before the Board, upon motion by Vice President Berry, seconded by Vice President Rinker, and carried, Vice President Rinker adjourned the meeting at 10:23 a.m. Vote on the motion was as follows: Ayes: Ms. Berry and Mr. Rinker. Nays: None.
	President.
Attest:	

Cleveland Metroparks Financial Performance 11/30/2018

	2017 YTD Actual	2017 Annual Budget	2017 YTD % of Budget Used	2018 YTD Actual	2018 Annual Budget	2018 Remaining Budget	2018 YTD % of Budget Used
Revenues:							
Property Tax	71,097,592	74,233,000	95.8%	75,726,605	75,283,000	(443,605)	100.6%
Local Gov't, Donations, Gifts, Grants	9,488,654	24,589,603	38.6%	12,103,005	24,767,130	12,664,125	48.9%
Interest Income	225,886	225,000	100.4%	377,993	225,000	(152,993)	168.0%
Charges for Services	26,148,875	27,330,411	95.7%	27,043,299	28,213,684	1,170,385	95.9%
Damages and Fines	74,297	140,192	53.0%	82,621	93,768	11,147	88.1%
Self-Funded	7,331,382	8,681,000	84.5%	8,096,399	9,286,027	1,189,628	87.2%
Total Revenues	114,366,686	135,199,206	84.6%	123,429,922	137,868,609	14,438,686	89.5%
Operating Expenditures:							
Salaries and Benefits	58,231,380	65,695,610	88.6%	61,299,882	67,079,758	5,779,876	91.4%
Contractual Services	3,297,666	5,163,639	63.9%	3,700,245	6,344,132	2,643,886	58.3%
Operations	18,956,281	25,899,670	73.2%	21,077,914	27,036,550	5,958,636	78.0%
Self-Funded	6,446,075	8,811,454	73.2%	6,726,712	9,387,659	2,660,947	71.7%
Operating Expenditures	86,931,403	105,570,372	82.3%	92,804,753	109,848,099	17,043,346	84.5%
Operating Results - Surplus/(Subsidy)	27,435,284	29,628,835	92.6%	30,625,170	28,020,510	(2,604,660)	109.3%
Capital Expenditures:							
Capital Project Labor	-	876,945	0.0%	856,251	1,075,000	218,749	79.7%
Construction Material	2,920,708	6,823,381	42.8%	2,505,729	5,707,526	3,201,797	43.9%
Construction Contracts	15,470,280	36,795,011	42.0%	17,487,373	35,908,650	18,421,277	48.7%
Construction Equipment	2,033,959	2,767,725	73.5%	2,674,512	3,220,197	545,686	83.1%
Animal Acquisition	49,406	88,467	55.8%	43,168	77,100	33,932	56.0%
Land Acquisition	980,126	1,982,543	49.4%	4,476,612	4,597,463	120,851	97.4%
Capital Expenditures	21,454,480	49,334,071	43.5%	28,043,644	50,585,936	22,542,291	55.4%

Cleveland Metroparks Golf Operations 11/30/2018

	2017 YTD Actual	2017 Annual Budget	2017 YTD % of Budget Used	2018 YTD Actual	2018 Annual Budget	2018 Remaining Budget	2018 YTD % of Budget Used
Operating Revenues:							
Driving Range/Practice Tee	334,947	304,786	109.9%	302,897	334,800	31,903	90.5%
Equipment Rentals	963,154	1,476,430	65.2%	1,197,819	1,533,158	335,339	78.1%
Food Service	782,075	751,000	104.1%	885,723	932,550	46,827	95.0%
Greens Fees	3,410,091	3,330,279	102.4%	3,042,777	3,285,241	242,464	92.6%
Merchandise Sales	363,751	382,285	95.2%	360,123	370,500	10,377	97.2%
Professional Services	134,766	128,102	105.2%	133,185	118,423	(14,762)	112.5%
Other Golf Revenue	145,489	421,554	34.5%	287,277	306,430	19,153	93.7%
Total Revenues	6,134,272	6,794,436	90.3%	6,209,801	6,881,102	671,301	90.2%
Operating Expenditures:							
Salaries and Benefits	3,743,502	3,936,501	95.1%	3,624,742	4,114,289	489,547	88.1%
Contractual Services	29,217	61,709	47.3%	29,657	57,851	28,194	51.3%
Operations	1,909,814	2,715,799	70.3%	2,134,494	2,836,261	701,767	75.3%
Utilities	424,378	517,542	82.0%	407,688	551,089	143,401	74.0%
Operating Expenses	1,485,436	2,198,257	67.6%	1,726,806	2,285,172	558,366	75.6%
Total Operating Expenditures	5,682,533	6,714,009	84.6%	5,788,893	7,008,401	1,219,508	82.6%
Operating Results - Surplus/(Subsidy)	451,739	80,427	461.7%	420,908	(127,299)	(548,207)	330.6%
Capital Expenditures:							
Capital Labor	_	_	0.0%	263,428	400,000	136,572	65.9%
Construction Material	221,693	952,400	23.3%	296,519	544,249	247,730	54.5%
Construction Contracts	368,753	1,486,677	24.8%	951,397	1,265,750	314,353	75.2%
Construction Equipment	635,779	697,663	91.1%	665,571	697,900	32,329	95.4%
Total Capital Expenditures	1,226,225	3,136,740	39.1%	2,176,915	2,907,899	730,984	74.9%
Net Surplus/(Subsidy)	(774,486)	(3,056,313)	25.3%	(1,756,007)	(3,035,198)	(1,279,191)	57.9%

Cleveland Metroparks Golf Operations by Location 11/30/2018

	Big Met (18)		Little Met (9)		Mastick Woods (9)		Manakiki (18)		Sleepy Ho	llow (18)
	2017	2018	2017	2018	2017	2018	2017	2018	2017	2018
Operating Revenues:										
Driving Range/Practice Tee	-		-		-		2,335	1,802	112,246	93,551
Equipment Rentals	160,481	179,740	57,517	59,737	36,735	34,965	193,664	250,817	241,451	259,231
Food Service	170,483	192,491	28,586	30,097	16,771	16,889	105,400	108,345	256,738	295,663
Greens Fees	628,294	569,096	188,351	154,786	156,270	134,544	620,057	567,794	743,406	624,081
Merchandise Sales	65,399	70,587	19,453	16,617	12,658	11,817	52,661	59,840	104,400	91,266
Professional Services	510	(145)	-		6,400	6,235	4,990	8,885	29,113	14,449
Other Golf Revenue	26,361	47,503.59	14,722	11,448	9,692	10,274	9,279	28,692	11,556	18,010.62
Operating Revenues	1,051,529	1,059,273	308,629	272,685	238,526	214,724	988,386	1,026,175	1,498,910	1,396,252
Operating Expenditures:										
Salaries and Benefits	556,394	541,396	143,950	159,767	139,016	129,467	500,785	519,007	599,932	700,865
Contractual Services	6,061	6,337	1,932	1,546	624	1,081	3,688	1,436	9,832	11,865
Operations	305,834	349,876	91,662	93,606	82,292	104,403	245,085	264,186	524,841	537,023
Utilities	45,760	43,069	28,829	20,303	35,365	44,938	71,845	66,136	121,954	106,913
Operating Expenses	260,074	306,807 897,609	62,833 237,543	73,303	46,927 221,932	59,465 234,951	173,240	198,050	402,887	430,110
Operating Expenditures	868,290			254,919			749,558	784,629	1,134,604	1,249,753
Operating Surplus/(Subsidy)	183,239	161,664	71,085	17,766	16,594	(20,227)	238,828	241,546	364,305	146,499
Capital Expenditures:	- 1				Т		1	2.020	Т	2 125
In-House Capital Labor		12.001	-	-	-	-	14 122	2,930	2 100	2,125
Capital Material	123	13,961	-	-	-	-	14,123	38,316	3,180	51,817
Capital Contracts	-	18,073	-	-	-	-	59,616	14,582	6,608	246.075
Capital Equipment	100,001	- 22.024	-	-	- 1	-	389,026	31,331	44,250	316,875
Capital Expenditures	100,124	32,034	71 005	- 17.700	16 504	(20, 227)	462,765	87,159	54,037	370,817
Net Surplus/(Subsidy)	83,115	129,630	71,085	17,766	16,594	(20,227)	(223,937)	154,387	310,268	(224,318)
1	Shawnee	Hille (27)	Washingto	n Park (9)	Sanac	2 (27)	Golf /	Admin	Tot	tal let
	Shawnee		Washingto		Senec			Admin 2018	Tot	
Onerating Revenues:	Shawnee 2017	Hills (27) 2018	Washingto 2017	on Park (9) 2018	Senec 2017	a (27) 2018	Golf <i>J</i> 2017	Admin 2018	To:	2018
Operating Revenues: Driving Range/Practice Tee	2017	2018	2017	2018	2017	2018			2017	2018
Driving Range/Practice Tee	2017 75,163	2018 69,878	2017 137,548	130,802	2017 7,655	2018 6,864			2017 334,947	2018 302,897
	2017	2018	2017	2018	2017	2018			2017	2018
Driving Range/Practice Tee Equipment Rentals	75,163 130,325	2018 69,878 235,224	2017 137,548 18,791	2018 130,802 19,030	7,655 124,189	6,864 159,076			334,947 963,154	302,897 1,197,820
Driving Range/Practice Tee Equipment Rentals Food Service	75,163 130,325 104,374	2018 69,878 235,224 106,597	2017 137,548 18,791 17,397	2018 130,802 19,030 17,787	7,655 124,189 82,325	6,864 159,076 117,855	2017		334,947 963,154 782,075	302,897 1,197,820 885,724
Driving Range/Practice Tee Equipment Rentals Food Service Greens Fees	75,163 130,325 104,374 557,956	69,878 235,224 106,597 477,902	137,548 18,791 17,397 86,624	2018 130,802 19,030 17,787 72,362	7,655 124,189 82,325 423,752	6,864 159,076 117,855 442,211	- - - 5,381		334,947 963,154 782,075 3,410,091	302,897 1,197,820 885,724 3,042,776
Driving Range/Practice Tee Equipment Rentals Food Service Greens Fees Merchandise Sales	75,163 130,325 104,374 557,956 46,275 20,241 578	69,878 235,224 106,597 477,902 52,716 16,044 36,363.00	137,548 18,791 17,397 86,624 17,052 35,325 72,924	130,802 19,030 17,787 72,362 18,314 42,130 81,579	7,655 124,189 82,325 423,752 30,061 38,187 (7,725)	6,864 159,076 117,855 442,211 38,967 45,588 32,418.00	2017 - - - 5,381 15,792 - 8,102	2018	334,947 963,154 782,075 3,410,091 363,751 134,766 145,489	302,897 1,197,820 885,724 3,042,776 360,124 133,186 287,274
Driving Range/Practice Tee Equipment Rentals Food Service Greens Fees Merchandise Sales Professional Services Other Golf Revenue Operating Revenues	75,163 130,325 104,374 557,956 46,275 20,241	2018 69,878 235,224 106,597 477,902 52,716 16,044	137,548 18,791 17,397 86,624 17,052 35,325	130,802 19,030 17,787 72,362 18,314 42,130	7,655 124,189 82,325 423,752 30,061 38,187	6,864 159,076 117,855 442,211 38,967 45,588	2017 - - - 5,381 15,792	2018	334,947 963,154 782,075 3,410,091 363,751 134,766	302,897 1,197,820 885,724 3,042,776 360,124 133,186
Driving Range/Practice Tee Equipment Rentals Food Service Greens Fees Merchandise Sales Professional Services Other Golf Revenue Operating Revenues Operating Expenditures:	75,163 130,325 104,374 557,956 46,275 20,241 578 934,912	69,878 235,224 106,597 477,902 52,716 16,044 36,363.00 994,724	2017 137,548 18,791 17,397 86,624 17,052 35,325 72,924 385,660	130,802 19,030 17,787 72,362 18,314 42,130 81,579 382,004	7,655 124,189 82,325 423,752 30,061 38,187 (7,725) 698,444	6,864 159,076 117,855 442,211 38,967 45,588 32,418.00 842,979	2017 - - 5,381 15,792 - 8,102 29,276	2018 20,986 20,986	334,947 963,154 782,075 3,410,091 363,751 134,766 145,489 6,134,272	302,897 1,197,820 885,724 3,042,776 360,124 133,186 287,274 6,209,801
Driving Range/Practice Tee Equipment Rentals Food Service Greens Fees Merchandise Sales Professional Services Other Golf Revenue Operating Revenues	75,163 130,325 104,374 557,956 46,275 20,241 578	69,878 235,224 106,597 477,902 52,716 16,044 36,363.00	137,548 18,791 17,397 86,624 17,052 35,325 72,924	130,802 19,030 17,787 72,362 18,314 42,130 81,579	7,655 124,189 82,325 423,752 30,061 38,187 (7,725)	6,864 159,076 117,855 442,211 38,967 45,588 32,418.00	2017 - - - 5,381 15,792 - 8,102	2018	334,947 963,154 782,075 3,410,091 363,751 134,766 145,489	302,897 1,197,820 885,724 3,042,776 360,124 133,186 287,274 6,209,801
Driving Range/Practice Tee Equipment Rentals Food Service Greens Fees Merchandise Sales Professional Services Other Golf Revenue Operating Revenues Operating Expenditures:	75,163 130,325 104,374 557,956 46,275 20,241 578 934,912	69,878 235,224 106,597 477,902 52,716 16,044 36,363.00 994,724 455,301 2,395	2017 137,548 18,791 17,397 86,624 17,052 35,325 72,924 385,660 221,413 1,191	130,802 19,030 17,787 72,362 18,314 42,130 81,579 382,004 239,981 790	7,655 124,189 82,325 423,752 30,061 38,187 (7,725) 698,444 502,075 3,441	6,864 159,076 117,855 442,211 38,967 45,588 32,418.00 842,979	2017 5,381 15,792 - 8,102 29,276 632,842 608	20,986 20,986 20,986 388,535	334,947 963,154 782,075 3,410,091 363,751 134,766 145,489 6,134,272 3,743,502 29,217	302,897 1,197,820 885,724 3,042,776 360,124 133,186 287,274 6,209,801 3,624,742 29,657
Driving Range/Practice Tee Equipment Rentals Food Service Greens Fees Merchandise Sales Professional Services Other Golf Revenue Operating Revenues Operating Expenditures: Salaries and Benefits Contractual Services Operations	75,163 130,325 104,374 557,956 46,275 20,241 578 934,912 447,095 1,841 262,623	69,878 235,224 106,597 477,902 52,716 16,044 36,363.00 994,724 455,301 2,395 301,121	2017 137,548 18,791 17,397 86,624 17,052 35,325 72,924 385,660 221,413 1,191 97,851	130,802 19,030 17,787 72,362 18,314 42,130 81,579 382,004 239,981 790 120,398	7,655 124,189 82,325 423,752 30,061 38,187 (7,725) 698,444 502,075 3,441 231,166	6,864 159,076 117,855 442,211 38,967 45,588 32,418.00 842,979 490,426 4,208 279,345	2017 5,381 15,792 - 8,102 29,276 632,842 608 68,462	20,986 20,986 20,986 388,535 - 84,536	334,947 963,154 782,075 3,410,091 363,751 134,766 145,489 6,134,272 3,743,502 29,217 1,909,814	302,897 1,197,820 885,724 3,042,776 360,124 133,186 287,274 6,209,801 3,624,742 29,657 2,134,494
Driving Range/Practice Tee Equipment Rentals Food Service Greens Fees Merchandise Sales Professional Services Other Golf Revenue Operating Revenues Operating Expenditures: Salaries and Benefits Contractual Services Operations Utilities	75,163 130,325 104,374 557,956 46,275 20,241 578 934,912 447,095 1,841 262,623 45,794	2018 69,878 235,224 106,597 477,902 52,716 16,044 36,363.00 994,724 455,301 2,395 301,121 45,845	2017 137,548 18,791 17,397 86,624 17,052 35,325 72,924 385,660 221,413 1,191 97,851 40,868	130,802 19,030 17,787 72,362 18,314 42,130 81,579 382,004 239,981 790 120,398 40,627	7,655 124,189 82,325 423,752 30,061 38,187 (7,725) 698,444 502,075 3,441 231,166 32,128	6,864 159,076 117,855 442,211 38,967 45,588 32,418.00 842,979 490,426 4,208 279,345 37,364	2017 5,381 15,792 - 8,102 29,276 632,842 608 68,462 1,835	20,986 20,986 20,986 388,535 - 84,536 2,493	334,947 963,154 782,075 3,410,091 363,751 134,766 145,489 6,134,272 3,743,502 29,217 1,909,814 424,378	302,897 1,197,820 885,724 3,042,776 360,124 133,186 287,274 6,209,801 3,624,742 29,657 2,134,494 407,688
Driving Range/Practice Tee Equipment Rentals Food Service Greens Fees Merchandise Sales Professional Services Other Golf Revenue Operating Revenues Operating Expenditures: Salaries and Benefits Contractual Services Operations Utilities Operating Expenses	75,163 130,325 104,374 557,956 46,275 20,241 578 934,912 447,095 1,841 262,623 45,794 216,828	2018 69,878 235,224 106,597 477,902 52,716 16,044 36,363.00 994,724 455,301 2,395 301,121 45,845 255,276	2017 137,548 18,791 17,397 86,624 17,052 35,325 72,924 385,660 221,413 1,191 97,851 40,868 56,983	130,802 19,030 17,787 72,362 18,314 42,130 81,579 382,004 239,981 790 120,398 40,627 79,771	7,655 124,189 82,325 423,752 30,061 38,187 (7,725) 698,444 502,075 3,441 231,166 32,128 199,038	6,864 159,076 117,855 442,211 38,967 45,588 32,418.00 842,979 490,426 4,208 279,345 37,364 241,981	2017 5,381 15,792 - 8,102 29,276 632,842 608 68,462 1,835 66,627	20,986 20,986 20,986 388,535 - 84,536 2,493 82,043	334,947 963,154 782,075 3,410,091 363,751 134,766 145,489 6,134,272 3,743,502 29,217 1,909,814 424,378 1,485,436	302,897 1,197,820 885,724 3,042,776 360,124 133,186 287,274 6,209,801 3,624,742 29,657 2,134,494 407,688 1,726,806
Driving Range/Practice Tee Equipment Rentals Food Service Greens Fees Merchandise Sales Professional Services Other Golf Revenue Operating Revenues Operating Expenditures: Salaries and Benefits Contractual Services Operations Utilities Operating Expenses Operating Expenses Operating Expenses	75,163 130,325 104,374 557,956 46,275 20,241 578 934,912 447,095 1,841 262,623 45,794 216,828 711,559	2018 69,878 235,224 106,597 477,902 52,716 16,044 36,363.00 994,724 455,301 2,395 301,121 45,845 255,276 758,817	2017 137,548 18,791 17,397 86,624 17,052 35,325 72,924 385,660 221,413 1,191 97,851 40,868 56,983 320,454	130,802 19,030 17,787 72,362 18,314 42,130 81,579 382,004 239,981 790 120,398 40,627 79,771 361,169	7,655 124,189 82,325 423,752 30,061 38,187 (7,725) 698,444 502,075 3,441 231,166 32,128 199,038 736,682	2018 6,864 159,076 117,855 442,211 38,967 45,588 32,418.00 842,979 490,426 4,208 279,345 37,364 241,981 773,979	2017 5,381 15,792 - 8,102 29,276 632,842 608 68,462 1,835 66,627 701,911	20,986 20,986 20,986 388,535 - 84,536 2,493 82,043 473,071	334,947 963,154 782,075 3,410,091 363,751 134,766 145,489 6,134,272 3,743,502 29,217 1,909,814 424,378 1,485,436 5,682,534	302,897 1,197,820 885,724 3,042,776 360,124 133,186 287,274 6,209,801 3,624,742 29,657 2,134,494 407,688 1,726,806 5,788,893
Driving Range/Practice Tee Equipment Rentals Food Service Greens Fees Merchandise Sales Professional Services Other Golf Revenue Operating Revenues Operating Expenditures: Salaries and Benefits Contractual Services Operations Utilities Operating Expenses Operating Expenses Operating Expenditures Operating Expenditures Operating Surplus/(Subsidy)	75,163 130,325 104,374 557,956 46,275 20,241 578 934,912 447,095 1,841 262,623 45,794 216,828	2018 69,878 235,224 106,597 477,902 52,716 16,044 36,363.00 994,724 455,301 2,395 301,121 45,845 255,276	2017 137,548 18,791 17,397 86,624 17,052 35,325 72,924 385,660 221,413 1,191 97,851 40,868 56,983	130,802 19,030 17,787 72,362 18,314 42,130 81,579 382,004 239,981 790 120,398 40,627 79,771	7,655 124,189 82,325 423,752 30,061 38,187 (7,725) 698,444 502,075 3,441 231,166 32,128 199,038	6,864 159,076 117,855 442,211 38,967 45,588 32,418.00 842,979 490,426 4,208 279,345 37,364 241,981	2017 5,381 15,792 - 8,102 29,276 632,842 608 68,462 1,835 66,627	20,986 20,986 20,986 388,535 - 84,536 2,493 82,043	334,947 963,154 782,075 3,410,091 363,751 134,766 145,489 6,134,272 3,743,502 29,217 1,909,814 424,378 1,485,436	302,897 1,197,820 885,724 3,042,776 360,124 133,186 287,274 6,209,801 3,624,742 29,657 2,134,494 407,688 1,726,806
Driving Range/Practice Tee Equipment Rentals Food Service Greens Fees Merchandise Sales Professional Services Other Golf Revenue Operating Revenues Operating Expenditures: Salaries and Benefits Contractual Services Operations Utilities Operating Expenses Operating Expenses Operating Expenses Operating Surplus/(Subsidy) Capital Expenditures:	75,163 130,325 104,374 557,956 46,275 20,241 578 934,912 447,095 1,841 262,623 45,794 216,828 711,559	2018 69,878 235,224 106,597 477,902 52,716 16,044 36,363.00 994,724 455,301 2,395 301,121 45,845 255,276 758,817 235,907	2017 137,548 18,791 17,397 86,624 17,052 35,325 72,924 385,660 221,413 1,191 97,851 40,868 56,983 320,454 65,206	2018 130,802 19,030 17,787 72,362 18,314 42,130 81,579 382,004 239,981 790 120,398 40,627 79,771 361,169 20,835	7,655 124,189 82,325 423,752 30,061 38,187 (7,725) 698,444 502,075 3,441 231,166 32,128 199,038 736,682	2018 6,864 159,076 117,855 442,211 38,967 45,588 32,418.00 842,979 490,426 4,208 279,345 37,364 241,981 773,979 69,000	2017 5,381 15,792 - 8,102 29,276 632,842 608 68,462 1,835 66,627 701,911 (672,636)	20,986 20,986 20,986 388,535 - 84,536 2,493 82,043 473,071	334,947 963,154 782,075 3,410,091 363,751 134,766 145,489 6,134,272 3,743,502 29,217 1,909,814 424,378 1,485,436 5,682,534	302,897 1,197,820 885,724 3,042,776 360,124 133,186 287,274 6,209,801 3,624,742 29,657 2,134,494 407,688 1,726,806 5,788,893 420,908
Driving Range/Practice Tee Equipment Rentals Food Service Greens Fees Merchandise Sales Professional Services Other Golf Revenue Operating Revenues Operating Expenditures: Salaries and Benefits Contractual Services Operations Utilities Operating Expenses Operating Expenses Operating Expenditures Operating Surplus/(Subsidy) Capital Expenditures: In-House Capital Labor	75,163 130,325 104,374 557,956 46,275 20,241 578 934,912 447,095 1,841 262,623 45,794 216,828 711,559 223,354	2018 69,878 235,224 106,597 477,902 52,716 16,044 36,363.00 994,724 455,301 2,395 301,121 45,845 255,276 758,817	2017 137,548 18,791 17,397 86,624 17,052 35,325 72,924 385,660 221,413 1,191 97,851 40,868 56,983 320,454	2018 130,802 19,030 17,787 72,362 18,314 42,130 81,579 382,004 239,981 790 120,398 40,627 79,771 361,169 20,835	7,655 124,189 82,325 423,752 30,061 38,187 (7,725) 698,444 502,075 3,441 231,166 32,128 199,038 736,682 (38,237)	2018 6,864 159,076 117,855 442,211 38,967 45,588 32,418.00 842,979 490,426 4,208 279,345 37,364 241,981 773,979 69,000	2017 5,381 15,792 - 8,102 29,276 632,842 608 68,462 1,835 66,627 701,911	20,986 20,986 20,986 388,535 - 84,536 2,493 82,043 473,071	334,947 963,154 782,075 3,410,091 363,751 134,766 145,489 6,134,272 3,743,502 29,217 1,909,814 424,378 1,485,436 5,682,534 451,738	302,897 1,197,820 885,724 3,042,776 360,124 133,186 287,274 6,209,801 3,624,742 29,657 2,134,494 407,688 1,726,806 5,788,893 420,908
Driving Range/Practice Tee Equipment Rentals Food Service Greens Fees Merchandise Sales Professional Services Other Golf Revenue Operating Revenues Operating Expenditures: Salaries and Benefits Contractual Services Operations Utilities Operating Expenses Operating Expenditures Operating Expenditures Operating Surplus/(Subsidy) Capital Expenditures: In-House Capital Labor Capital Material	75,163 130,325 104,374 557,956 46,275 20,241 578 934,912 447,095 1,841 262,623 45,794 216,828 711,559 223,354	2018 69,878 235,224 106,597 477,902 52,716 16,044 36,363.00 994,724 455,301 2,395 301,121 45,845 255,276 758,817 235,907	2017 137,548 18,791 17,397 86,624 17,052 35,325 72,924 385,660 221,413 1,191 97,851 40,868 56,983 320,454 65,206	2018 130,802 19,030 17,787 72,362 18,314 42,130 81,579 382,004 239,981 790 120,398 40,627 79,771 361,169 20,835	7,655 124,189 82,325 423,752 30,061 38,187 (7,725) 698,444 502,075 3,441 231,166 32,128 199,038 736,682 (38,237)	2018 6,864 159,076 117,855 442,211 38,967 45,588 32,418.00 842,979 490,426 4,208 279,345 37,364 241,981 773,979 69,000	2017 5,381 15,792 - 8,102 29,276 632,842 608 68,462 1,835 66,627 701,911 (672,636)	20,986 20,986 20,986 388,535 - 84,536 2,493 82,043 473,071	334,947 963,154 782,075 3,410,091 363,751 134,766 145,489 6,134,272 3,743,502 29,217 1,909,814 424,378 1,485,436 5,682,534 451,738	302,897 1,197,820 885,724 3,042,776 360,124 133,186 287,274 6,209,801 3,624,742 29,657 2,134,494 407,688 1,726,806 5,788,893 420,908
Driving Range/Practice Tee Equipment Rentals Food Service Greens Fees Merchandise Sales Professional Services Other Golf Revenue Operating Revenues Operating Expenditures: Salaries and Benefits Contractual Services Operations Utilities Operating Expenses Operating Expenditures Operating Expenditures Operating Expenditures Operating Expenditures In-House Capital Labor Capital Material Capital Contracts	75,163 130,325 104,374 557,956 46,275 20,241 578 934,912 447,095 1,841 262,623 45,794 216,828 711,559 223,354	2018 69,878 235,224 106,597 477,902 52,716 16,044 36,363.00 994,724 455,301 2,395 301,121 45,845 255,276 758,817 235,907	2017 137,548 18,791 17,397 86,624 17,052 35,325 72,924 385,660 221,413 1,191 97,851 40,868 56,983 320,454 65,206	2018 130,802 19,030 17,787 72,362 18,314 42,130 81,579 382,004 239,981 790 120,398 40,627 79,771 361,169 20,835	7,655 124,189 82,325 423,752 30,061 38,187 (7,725) 698,444 502,075 3,441 231,166 32,128 199,038 736,682 (38,237)	6,864 159,076 117,855 442,211 38,967 45,588 32,418.00 842,979 490,426 4,208 279,345 37,364 241,981 773,979 69,000	2017	20,986 20,986 20,986 388,535 - 84,536 2,493 82,043 473,071 (452,085)	334,947 963,154 782,075 3,410,091 363,751 134,766 145,489 6,134,272 3,743,502 29,217 1,909,814 424,378 1,485,436 5,682,534 451,738	302,897 1,197,820 885,724 3,042,776 360,124 133,186 287,274 6,209,801 3,624,742 29,657 2,134,494 407,688 1,726,806 5,788,893 420,908 263,428 296,519 951,397
Driving Range/Practice Tee Equipment Rentals Food Service Greens Fees Merchandise Sales Professional Services Other Golf Revenue Operating Revenues Operating Expenditures: Salaries and Benefits Contractual Services Operations Utilities Operating Expenses Operating Expenditures Operating Expenditures Operating Expenditures In-House Capital Labor Capital Material Capital Contracts Capital Equipment	75,163 130,325 104,374 557,956 46,275 20,241 578 934,912 447,095 1,841 262,623 45,794 216,828 711,559 223,354	2018 69,878 235,224 106,597 477,902 52,716 16,044 36,363.00 994,724 455,301 2,395 301,121 45,845 255,276 758,817 235,907	2017 137,548 18,791 17,397 86,624 17,052 35,325 72,924 385,660 221,413 1,191 97,851 40,868 56,983 320,454 65,206	2018 130,802 19,030 17,787 72,362 18,314 42,130 81,579 382,004 239,981 790 120,398 40,627 79,771 361,169 20,835	7,655 124,189 82,325 423,752 30,061 38,187 (7,725) 698,444 502,075 3,441 231,166 32,128 199,038 736,682 (38,237)	2018 6,864 159,076 117,855 442,211 38,967 45,588 32,418.00 842,979 490,426 4,208 279,345 37,364 241,981 773,979 69,000 258,373 192,425 918,742 111,208	2017	2018 20,986 20,986 20,986 388,535 - 84,536 2,493 82,043 473,071 (452,085)	334,947 963,154 782,075 3,410,091 363,751 134,766 145,489 6,134,272 3,743,502 29,217 1,909,814 424,378 1,485,436 5,682,534 451,738	302,897 1,197,820 885,724 3,042,776 360,124 133,186 287,274 6,209,801 3,624,742 29,657 2,134,494 407,688 1,726,806 5,788,893 420,908
Driving Range/Practice Tee Equipment Rentals Food Service Greens Fees Merchandise Sales Professional Services Other Golf Revenue Operating Revenues Operating Expenditures: Salaries and Benefits Contractual Services Operations Utilities Operating Expenses Operating Expenditures Operating Expenditures Operating Expenditures Operating Expenditures In-House Capital Labor Capital Material Capital Contracts	75,163 130,325 104,374 557,956 46,275 20,241 578 934,912 447,095 1,841 262,623 45,794 216,828 711,559 223,354	2018 69,878 235,224 106,597 477,902 52,716 16,044 36,363.00 994,724 455,301 2,395 301,121 45,845 255,276 758,817 235,907	2017 137,548 18,791 17,397 86,624 17,052 35,325 72,924 385,660 221,413 1,191 97,851 40,868 56,983 320,454 65,206	2018 130,802 19,030 17,787 72,362 18,314 42,130 81,579 382,004 239,981 790 120,398 40,627 79,771 361,169 20,835	7,655 124,189 82,325 423,752 30,061 38,187 (7,725) 698,444 502,075 3,441 231,166 32,128 199,038 736,682 (38,237)	6,864 159,076 117,855 442,211 38,967 45,588 32,418.00 842,979 490,426 4,208 279,345 37,364 241,981 773,979 69,000	2017	20,986 20,986 20,986 388,535 - 84,536 2,493 82,043 473,071 (452,085)	334,947 963,154 782,075 3,410,091 363,751 134,766 145,489 6,134,272 3,743,502 29,217 1,909,814 424,378 1,485,436 5,682,534 451,738	302,897 1,197,820 885,724 3,042,776 360,124 133,186 287,274 6,209,801 3,624,742 29,657 2,134,494 407,688 1,726,806 5,788,893 420,908 263,428 296,519 951,397

Cleveland Metroparks Zoo Zoo Operations 11/30/2018

11/30/2018							
	2017	2017	2017	2018	2018	2018	2018
	YTD Actual	Annual	YTD % of	YTD Actual	Annual	Available Budget	YTD % of
Oneveting Revenues	Actual	Budget	Budget Used	Actual	Budget	Budget	Budget Used
Operating Revenues:	4 040 224	4 4 4 4 000	07.50/	4 462 244	4 252 4 47	(200.004)	104.00
General & Special Event Admissions	4,010,324	4,114,800	97.5%	4,462,241	4,253,147	(209,094)	104.9%
Zoo Guest Experience	965,222	973,363	99.2%	931,591	1,073,941	142,350	86.7%
Zoo Society Attendance	2,024,774	1,982,500	102.1%	1,925,438	2,005,250	79,812	96.0%
Zoo Souvenirs/Refreshments	1,437,330	1,587,620	90.5%	1,638,506	1,687,600	49,094	97.1%
Education	410,358	870,548	47.1%	494,395	396,831	(97,564)	124.6%
Zoo Rental and Events	388,781	-	0.0%	382,206	450,000	67,794	84.9%
Consignment Admissions	339,916	400,000	85.0%	306,912	400,000	93,088	76.7%
Gifts & Donations	231	200	115.4%	11,036	200	(10,836)	5518.0%
Miscellaneous	1,675	10,729	15.6%	(39,516)	10,488	50,004	-376.8%
Total Revenues	9,578,609	9,939,760	96.4%	10,112,809	10,277,457	164,648	98.4%
Operating Expenditures:							
Salaries and Benefits	13,010,034	15,053,495	86.4%	13,818,625	16,265,009	2,446,384	85.0%
Contractual Services	210,216	298,316	70.5%	196,302	326,055	129,753	60.2%
Operations	4,102,557	5,549,216	73.9%	4,638,209	5,688,583	1,050,374	81.5%
Utilities	1,936,505	2,485,305	73.5% 77.9%	2,160,118	2,465,464	305,346	87.6%
			77.5% 70.7%			745,028	76.9%
Operating Expenses	2,166,053 17,322,808	3,063,911	82.9%	2,478,091 18,653,136	3,223,119 22,279,648	3,626,512	83.7%
Total Operating Expenditures		20,901,027					
Operating Surplus/(Subsidy)	(7,744,199)	(10,961,267)	70.7%	(8,540,327)	(12,002,191)	(3,461,864)	71.2%
Capital Revenues:							
Zoo Animal Revenue	1,940	_	0%	-	_	-	0%
Total Revenues	1,940		-	_	-	_	0%
Capital Expenditures:	2,5 10						•
Capital Labor	_	_	0.0%	32,322	_	(32,322)	0.0%
Construction Material	200,887	812,268	24.7%	263,627	1,224,745	961,118	21.5%
Construction Contracts	1,289,681	3,805,138	33.9%	1,892,236	6,681,068	4,788,832	28.3%
Construction Equipment	120,114	418,491	28.7%	314,330	641,701	327,371	49.0%
Animal Acquisition	49,406	88,467	55.8%	43,168	77,100	33,932	56.0%
Total Capital Expenditures	1,660,088	5,124,364	32.4%	2,545,683	8,624,614	6,111,253	29.5%
Capital Surplus/(Subsidy)	(1,658,147)	(5,124,364)	32.4%	(2,545,683)	(8,624,614)	(6,111,253)	29.5%
Restricted Fund Revenue:							
Operating	489,634	278,200	176.0%	653,945	415,388	(238,557)	157.4%
Capital	1,621,453	3,744,784	43.3%	3,646,910	4,080,129	433,219	89.4%
Total Restricted Fund Revenues	2,111,088	4,022,984	52.5%	4,300,855	4,495,517	194,662	95.7%
Restricted Fund Expenditures:							
Operating	613,215	1,254,148	48.9%	613,192	1,187,231	574,039	51.6%
Capital	925,976	3,056,268	30.3%	4,406,120	4,621,316	215,196	95.3%
Total Restricted Fund Expenditures	1,539,191	4,310,416	35.7%	5,019,312	5,808,547	789,235	86.4%
Restricted Fund Surplus/(Subsidy)	571,897	(287,432)	-199.0%	(718,457)	(1,313,030)	(594,573)	54.7%

Cleveland Metroparks Enterprise Operations 11/30/2018

	2017	2017	2017	2018	2018	2018	2018
	YTD	Annual	YTD % of	YTD	Annual	Remaining	YTD % of
	Actual	Budget	Budget Used	Actual	Budget	Budget	Budget Used
Operating Revenues:							
Concession Sales	4,654,204	4,551,010	102.3%	4,912,816	5,413,970	501,154	90.7%
Dock Rentals	698,874	665,000	105.1%	729,476	695,000	(34,476)	105.0%
Chalet Operations	247,906	454,068	54.6%	223,132	425,868	202,736	52.4%
Hayrides	41,349	23,625	175.0%	21,340	25,000	3,660	85.4%
Aquatics	171,803	206,375	83.2%	182,926	210,450	27,524	86.9%
Gifts and Donations	-	-	0.0%	2,481	-	(2,481)	0.0%
Damages and Fines	1,510	2,240	67.4%	1,925	2,240	315	85.9%
Total Revenues	5,815,646	5,902,318	98.5%	6,074,096	6,772,528	698,432	89.7%
Operating Expenditures:							
Salaries and Benefits	2,958,776	3,107,096	95.2%	3,182,467	3,740,439	557,972	85.1%
Contractual Services	77,832	98,267	79.2%	49,709	88,337	38,628	56.3%
Operations	2,463,471	2,899,247	85.0%	2,783,134	3,224,048	440,914	86.3%
Total Operating Expenditures	5,500,080	6,104,610	90.1%	6,015,310	7,052,824	1,037,514	85.3%
Operating Results - Surplus/(Subsidy)	315,566	(202,292)	256.0%	58,786	(280,296)	(339,082)	121.0%

Cleveland Metroparks
Enterprise Operations by Location
11/30/2018

Operating Revenues
Operating Expenditures
Operating Surplus/(Subsidy)

Merwin's	Merwin's Wharf Wallace Lake		Huntington C	oncessions	Edgewater Beach House		
2017	2018	2017	2018	2017	2018	2017	2018
2,045,450	2,079,451	69,418	61,944	190,896	178,035	913,173	852,963
1,988,191	2,038,688	59,741	55,748	170,755	155,580	745,330	696,031
57,259	40,763	9,677	6,196	20,142	22,455	167,843	156,932

Operating Revenues
Operating Expenditures
Operating Surplus/(Subsidy)

Mobile Cond	Mobile Concessions F		Hinckley Lake Concessions		er Pier	East 55th Restaurant		
2017	2018	2017	2018	2017	2018	2017	2018	
-	-	43,733	33,366	113,070	82,096	387,717	506,240	
1,247	-	47,377	37,826	114,029	83,442	428,016	505,158	
(1,247)	-	(3,643)	(4,460)	(959)	(1,346)	(40,299)	1,082	

Operating Revenues
Operating Expenditures
Operating Surplus/(Subsidy)

East 55th I	East 55th Marina Emerald Necklace Restaurant		Emerald Neck	ace Marina	Parking		
2017	2018	2017	2018	2017	2018	2017	2018
801,114	861,469	210,906	367,933	352,861	456,836	226,249	166,365
340,239	357,866	240,066	376,024	264,226	339,003	14,084	22,111
460,875	503,603	(29,160)	(8,091)	88,635	117,833	212,165	144,254

Operating Revenues
Operating Expenditures
Operating Surplus/(Subsidy)

Chale	et	Ledge	Lake	Enterprise Adr	ninistration	Total		
2017	2018	2017	2018	2017	2018	2017	2018	
289,255	244,472	171,803	182,926	-	-	5,815,646	6,074,096	
254,705	286,427	128,951	138,719	703,123	922,687	5,500,080	6,015,310	
34,550	(41,955)	42,852	44,207	(703,123)	(922,687)	315,566	58,786	

Cleveland Metroparks Nature Shops and Kiosk Operations 11/30/2018

	2017 YTD Actual	2017 Annual Budget	2017 YTD % of Budget Used	2018 YTD Actual	2018 Annual Budget	2018 Remaining Budget	2018 YTD % of Budget Used
Operating Revenues:			-				
Charges for Services	570,877	556,500	102.6%	545,957	655,000	109,043	83.4%
Total Revenues	570,877	556,500	102.6%	545,957	655,000	109,043	83.4%
							_
Operating Expenditures:							
Salaries and Benefits	225,347	268,205	84.0%	268,156	336,097	67,941	79.8%
Contractual Services	9,914	15,112	65.6%	11,114	17,339	6,225	64.1%
Operations	235,063	250,360	93.9%	257,316	290,403	33,087	88.6%
Total Operating Expenditures	470,324	533,677	88.1%	536,586	643,839	107,253	83.3%
Operating Results - Surplus/(Subsidy)	100,553	22,823	340.6%	9,371	11,161	1,790	-16.0%

Cleveland Metroparks Kiosk/Nature Shop Operations by Location 11/30/2018

Operating Revenues
Operating Expenditures
Operating Surplus/(Subsidy)

Γ	North Chagrin		Rocky	River	West (Creek	Hinckley Lake Boat Shop		
	2017	2018	2017	2018	2017	2018	2017	2018	
Γ	62,473	58,144	118,369	89,893	30,467	28,818	317,432	300,100	
	30,064	29,904	70,829	70,846	18,872	16,345	175,884	198,898	
Γ	32,409	28,240	47,540	19,047	11,595	12,473	141,548	101,202	

Operating Revenues
Operating Expenditures
Operating Surplus/(Subsidy)

Nature Shop Mobile		Great North	ern Kiosk	Southpar	k Kiosk	Retail Division/Admin		
2017	2018	2017	2018	2017	2018	2017	2018	
34,693	27,271	7,444		-		-		
2,214	2,299	24,366	10,956	1,724	-	146,371	166,874	
32,478	24,972	(16,922)	(10,956)	(1,724)	-	(146,371)	(166,874)	

Operating Revenues
Operating Expenditures
Operating Surplus/(Subsidy)

Nature Shop	Edgewater	Tot	al
2017 2018		2017	2018
-	41,731	570,877	545,957
-	40,464	470,324	536,586
- 1,267		100,553	9,371

CLEVELAND METROPARKS ACCOUNTS RECEIVABLE AND INVESTMENTS SCHEDULES FOR THE MONTH ENDED NOVEMBER 30, 2018

ACCOUNTS RECEIVABLE

RANGER/COURT FINES RECEIVABLE

Current	Current 30 Days		90 Days	Total
\$519,319	\$53,281	\$1,295	\$56,599	\$630,494

Total	-
\$41,022	

INVESTMENTS

Date Placed	Bank	Description		Days of Duration	Rate	Date of Maturity	Interest Earned	EOM Balance
11/01/18	PNC Bank	Money Market	(A)	29	1.53%	11/30/18	\$8,222	\$6,649,293
11/01/18	Fifth Third Securities	Money Market	(B)	29	1.92%	11/30/18	\$6,105	\$3,946,317
Various	Fifth Third Securities	Certificates of Deposit	(C)	29	Various	Various	\$265	\$750,000
11/01/18	STAR Ohio	State pool	(D)	29	2.36%	11/30/18	\$22,563	\$11,878,677
11/01/18	STAR Plus	State pool	(E)	29	2.34%	11/30/18	\$1,272	\$673,780

(A) Government Performance Money Market Account.

\$23,898,067

- Investment balance ranged from \$14,641,070 to \$6,649,293 in November.
- (B) Federated Government Money Market Account used to temporarily reinvest Brokered Certificate of Deposit interest payments. Investment balance ranged from \$3,939,947 to \$3,946,317 in November.
- (C) Brokered Certificates of Deposit.

Maturities range from 4/8/19 through 10/07/19 at rates from 1.25% to 1.31%.

(D) State Treasurer's Asset Reserve (STAR Ohio).

Investment balance ranged from \$11,833,438 to \$11,878,677 in November.

(E) State Treasurer's Asset Reserve Plus Account (STAR Plus)

Investment balance ranged from \$671,235 to \$673,780 in November.

Source: William Chorba, CFO

12/13/18

Appropriation Summary - 2018

			Original Budget								
						Total Prior	Proposed				
Object		Baseline	Carry Over			Budget	Amendment #9				
Code	Object Description	Budget	Encumbrances		Total	Amendments	12/20/2018			Total	
					_						
	OPERATING										
51	Salaries	\$ 49,001,929	\$ -	\$	49,001,929	\$ (125,039)	\$ 740,691 A	Α	\$	49,617,581	
52	Employee Fringe Benefits	18,199,468	18,271		18,217,739	(32,473)	2,352 E	В		18,187,618	
53	Contractual Services	14,597,705	1,217,528		15,815,233	(79,454)	(29,705) (С		15,706,074	
54	Office Operations	25,120,411	1,162,729		26,283,140	718,994	(390,975) [D		26,611,159	
	Operating Subtotal	106,919,513	2,398,528		109,318,041	482,028	322,363			110,122,432	
			•			•	<u> </u>				
	T		CAPIT	AL		T	Г				
572	Capital Labor	1,075,000	-		1,075,000	-	(190,000) E	E		885,000	
572	Capital Materials	5,157,791	522,220		5,680,011	27,515	(438,361) F	F		5,269,165	
573	Capital Contracts	24,848,552	5,933,878		30,782,430	5,126,221	438,361 (G		36,347,012	
574	Capital Equipment	2,419,599	368,707		2,788,306	420,265	27,292 F	н		3,235,863	
575	Zoo Animals	75,000	2,100		77,100	-	-			77,100	
576	Land	4,196,000	2,181		4,198,181	399,282	-			4,597,463	
	Capital Subtotal	37,771,942	6,829,086		44,601,028	5,973,283	(162,708)			50,411,603	
						!					
			TOTA	LS		ı	T	Т			
	Grand totals	\$ 144,691,455	\$ 9,227,614	\$	153,919,069	\$ 6,455,311	\$ 159,655		\$	160,534,035	

Appropriations 2018 - Legend - Amendment #9

OPERATING

51 SALARIES

- \$ (2,000) Transfer of appropriations from Overtime to Fuel to cover budget shortfall Net budget effect is zero.
- \$ (15,000) Transfer of appropriations from Bedford Seasonal Wages to Water/Sewer for the Lakefront.

 Net budget effect is zero.
- \$ 18,100 Increase in appropriations for Tips for Golf operations
 Appropriation increase will be offset by increased revenues
- \$ (25,000) Transfer of appropriations from Enterprise Seasonal Wages to Claims/Settlements/Awards for HR Settlement. Net budget effect is zero.
- \$ (7,000) Transfer of appropriations from Golf Seasonal Wages to Vehicle Repairs.

 Net budget effect is zero.
- \$ (4,000) Transfer of appropriations from Golf Seasonal Wages to Herbicides & Insecticides. Net budget effect is zero.
- \$ 1,067 Transfer of appropriations from Golf Property Maintenance to Seasonal Salaries to cover overage Net budget effect is zero.
- \$ 497 Transfer of appropriations from Misc. Contractual Services to Seasonal Salaries to balance grant allotment Net budget effect is zero
- \$ 41,000 Transfer of appropriations from Merchandise & Fuel for Resale, etc. to Seasonal Salaries for ENM Net budget effect is zero
- \$ 7,585 Transfer of appropriations from Misc. Contractual Services, Property Maintenance, etc. to Seasonal Salaries at MW Net budget effect is zero
- \$ 18,210 Transfer of appropriations from HB Food/Bev for Resale, Enterprise Exp., Sales Tax, Janitorial to MW Tips Net budget effect is zero
- \$ 517,232 Transfer of appropriations from Misc. Contractual Services, Utilities & Office Equipment to FT Salaries

 Net budget effect is zero
- \$ 190,000 Transfer of appropriations from Capital Labor to Capital Salaries/Fringes

 Net budget effect is zero
- A \$ 740,691 Total increase (decrease) to Salaries

52 FRINGE BENEFITS

- \$ 2,352 Transfer of appropriations from Printing Expense to Employee Benefits as approved by the EPA (grantor)
 Net budget effect is zero
- **B** \$ 2,352 Total increase (decrease) to Fringe Benefits

53 CONTRACTUAL SERVICES

- \$ 3,000 Transfer of appropriations from Property Maintenance to Service Maint. Contracts Net budget effect is zero.
- \$ (1,000) Transfer of appropriations from Turf Management Services to Gasoline/Diesel to cover budget shortfalls Net budget effect is zero.
- \$ 25,000 Transfer of appropriations from Enterprise Seasonal Wages to Claims/Settlements/Awards for HR Settlement. Net budget effect is zero.
- \$ (10,000) Transfer of appropriations from Contractual Services to Minor Computer Equipment for iPads

Appropriations 2018 - Legend - Amendment #9

Net budget effect is zero.

- \$ (14,000) Transfer of appropriations from Misc. Contractual Svcs. To Employment Expenses to cover actual costs. Net budget effect is zero.
- \$ (2,290) Transfer of appropriations from Misc. Contractual Services to Fuel to cover actual costs. Net budget effect is zero.
- \$ (497) Transfer of appropriations from Misc. Contractual Services to Seasonal Salaries to balance grant allotment Net budget effect is zero
- \$ (4,285) Transfer of appropriations from Misc. Contractual Services to Seasonal Salaries at MW Net budget effect is zero
- \$ (5,000) Transfer of appropriations from Misc. Contractual Services to Water/Sewer to cover budget shortfall Net budget effect is zero
- \$ (900) Transfer of appropriations from Maintenance Contracts to Electricity and Cell Phone Expense to cover shortfalls Net budget effect is zero.
- \$ 100,000 Increase in appropriations to establish Emerald Necklace restricted fund at Community West Bank Appropriation increase will come from existing restricted fund balance
- \$ (119,733) Transfer of appropriations from Misc. Contractual Services to FT Salaries Net budget effect is zero.
- C \$ (29,705) Total increase (decrease) to Contractual Services

Appropriations 2018 - Legend - Amendment #9

54 C	FFICE	OPER.	ATIONS
------	-------	-------	---------------

\$ 250	Increase in appropriations for Zoo Memberships/Licenses
	Appropriation increase will come from existing restricted fund balance

- \$ (3,000) Transfer of appropriations from Property Maintenance to Service Maint. Contracts Net budget effect is zero.
- \$ 2,000 Transfer of appropriations from Overtime to Fuel to cover budget shortfall Net budget effect is zero.
- \$ 100 Increase in appropriations for Sales Tax for new volunteer merchandise program Net budget effect is zero.
- \$ 220 Increase in appropriations for Zoo Sponsorship Expense for conservation programs Appropriation increase will be offset by restricted fund revenue
- \$ 15,000 Transfer of appropriations from Bedford Seasonal Wages to Water/Sewer for the Lakefront. Net budget effect is zero.
- \$ 1,000 Transfer of appropriations from Turf Management Services to Gasoline/Diesel to cover budget shortfalls Net budget effect is zero.
- \$ 1,000 Transfer of appropriations from Capital Equipment to Cell Phone Expense for a needed phone upgrade Net budget effect is zero.
- \$ 28,125 Increase in appropriations for Sales Tax for Golf operations Appropriation increase will be offset by increased revenues
- \$ 5,715 Increase in appropriations for Credit Card Expense for Golf operations Appropriation increase will be offset by increased revenues
- \$ 3,445 Increase in appropriations for Credit Card Expense for Golf operations Appropriation increase will be offset by increased revenues
- \$ 10,000 Transfer of restricted fund appropriations from Contractual Services to Minor Computer Equipment for iPads Net budget effect is zero.
- \$ 7,000 Transfer of appropriations from Golf Seasonal Wages to Vehicle Repairs.

 Net budget effect is zero.
- \$ 4,000 Transfer of appropriations from Golf Seasonal Wages to Herbicides & Insecticides. Net budget effect is zero.
- \$ (6,500) Transfer of appropriations from Minor Computer Equipment to Capital Equipment for capitalizable items. Net budget effect is zero.
- \$ 1,000 Increase in restricted fund appropriations for new Gorilla Safe program funds Appropriation increase will be offset by restricted fund revenues
- \$ 14,000 Transfer of appropriations from Misc. Contractual Svcs. To Employment Expenses to cover actual costs. Net budget effect is zero.
- \$ 2,290 Transfer of appropriations from Misc. Contractual Services to Fuel to cover actual costs. Net budget effect is zero.
- \$ (1,067) Transfer of appropriations from Golf Property Maintenance to Seasonal Salaries to cover overage Net budget effect is zero.
- \$ 2,700 Increase in appropriations for Credit Card Expense to cover increased business Appropriation increase will be offset by increased sales revenue
- \$ (2,352) Transfer of appropriations from Printing Expense to Employee Benefits as approved by the EPA (grantor)

Appropriations 2018 - Legend - Amendment #9

Net budget effect is zero

- \$ (6,125) Transfer of appropriations from Vehicle Repairs, Repair Service, etc. to Misc. Capital Equip. for excavator bucket Net budget effect is zero.
- \$ (41,000) Transfer of appropriations from Merchandise & Fuel for Resale, etc. to Seasonal Salaries for ENM Net budget effect is zero
- \$ (3,300) Transfer of appropriations from Property Maintenance, Fuel, etc. to Seasonal Salaries at MW Net budget effect is zero
- \$ (2,300) Transfer of appropriations from First Aid Supplies & Uniforms to Capital Equipment for confined space multi-gas monitor Net budget effect is zero
- \$ 5,000 Transfer of appropriations from Misc. Contractual Services to Water/Sewer to cover budget shortfall Net budget effect is zero
- \$ (18,210) Transfer of appropriations from HB Food/Bev for Resale, Enterprise Exp., Sales Tax, Janitorial to MW Tips Net budget effect is zero
- \$ (5,367) Transfer of appropriations from various Repairs & Maintenance accounts to Capital Equipment for Brookside salt spreader Net budget effect is zero.
- \$ 900 Transfer of appropriations from Maintenance Contracts to Electricity and Cell Phone Expense to cover shortfalls Net budget effect is zero.
- \$ (8,000) Transfer of appropriations from Electricity & Gas to Capital Equipment for an 80" CAT skid loader and snow plow Net budget effect is zero.
- \$ (397,499) Transfer of appropriations from Utilities & Office Equipment to FT Salaries

 Net budget effect is zero
- **D** \$ (390,975) Total increase (decrease) to Office Operations
 - \$ 322,363 TOTAL INCREASE (DECREASE) TO OPERATIONS

2019 Rates & User Fees

Golf Courses

DESCRIPTION	DURING PEAK USE (MARCH-OCTOBER)	2018 RATES	PROPOSED 2019 RATES
	BIG MET		
Greens Fees	9-hole Weekday; Weekends and Holidays after 2 pm	\$15	\$16
	18-hole Weekday; Weekends and Holidays after 2 pm	\$26	\$28
	Extra 9-hole Weekday; Weekends and Holidays after 2	#11	
	pm	\$11	\$12
	9-hole Weekend/Holiday before 2 pm	\$19	\$20
	18-hole Weekend/Holiday before 2 pm	\$32	\$34
	Extra 9-hole Weekend/Holiday before 2 pm	\$13	\$14
	Jr./Sr. 9-hole Weekday; Weekends and Holidays after 2 pm	\$10.50	\$10.50
	Jr./Sr. 18-hole Weekday; Weekends and Holidays after 2 p	\$18	\$18
	Spectator (Walking)	\$3	\$3
	Handicap Fee	\$25	\$40
Power Cars	9-hole (per player/spectator; includes tax)	7/player	\$8
	18-hole (per player/spectator; includes tax)	13/player	\$14
	Extra 9-hole (per player/spectator; includes tax)	6/player	\$6
Hand Carts	9-holes	\$3	\$4
	18-holes	\$4	\$6
Club Rentals	9-hole regular clubs	\$9	\$10
	18-hole regular clubs	\$15	\$17
	9-hole junior clubs	\$6	\$6
C ICD I	18-hole junior clubs	\$9	\$9
Golf Pro Lessons	Individual, Head Professional	\$45/40 minutes	\$40/half hour
	Cuerry on to F	\$75/hour	\$70/hour
	Group up to 5		\$40 per
Golf Outings	Groups of 12 - 32 with tee times	Cart rontal Ir	person/hour / Sr. rates apply
don outnigs	Shotgun Starts, Partial or Modified Shotguns, 36-72		ranging from \$44 to
	players		shotgun pricing
	piayers		andise prize fund
Ski Rentals	Cross Country Ski Rental – Adults, Weekday	\$10 first hour, \$5	\$10 first hour, \$5
om remais	Gross dountry our remain readies, weekaay	each extra hour	each extra hour
	Cross Country Ski Rental – Junior (12 & under),	\$7 first hour, \$3	\$7 first hour, \$3
	Weekday	each extra hour	each extra hour
	Cross Country Ski Rental – Adults, Weekends & Holidays	\$12 first hour,	12 first hour,
		\$5 each extra	\$5 each extra hour
		hour	
	Cross Country Ski Rental – Junior (12 & under),	\$8 first hour, \$3	\$8 first hour, \$3
	Weekends & Holidays	each extra hour	each extra hour
Snow Shoe Rentals	Snow Shoe Rental – Adult, Weekday	\$8 first hour, \$3	\$8 first hour, \$3
		each extra hour	each extra hour
	Snow Shoe Rental – Junior (12 & under), Weekday	\$5 first hour, \$2	\$5 first hour, \$2
	, (, , , , , , , , , , , , , , , , , ,	each extra hour	each extra hour
	Snow Shoe Rental – Adult, Weekends & Holidays	\$10 first hour, \$3	\$10 first hour, \$3
	·	each extra hour	each extra hour
	Snow Shoe Rental – Junior (12 & under), Weekends &	\$6 first hour, \$2	\$6 first hour, \$2
	Holidays	each extra hour	each extra hour
Clubhouse Room Rental	Year round	See concessions	See concessions

DESCRIPTION	DURING PEAK USE (MARCH-OCTOBER)	2018 RATES	PROPOSED 2019 RATES
	LITTLE MET		
Greens Fees	9-hole Weekday; Weekends and Holidays after 2 pm	\$10.50	\$11.50
di cells rees	9-hole Weekend/Holiday before 2 pm	\$10.50	\$11.50
	Jr./Sr. 9-hole Weekday; Weekends and Holidays after 2	\$12.50	\$13.30
	pm	ΨΟ	ΨΟ
	Spectator (Walking)	\$3	\$3
Power Cars	9-hole (per player/spectator; includes tax)	\$7/player	\$8
Hand Carts	9-hole	\$7/player	\$4
Club Rentals	9-hole regular clubs	\$9 \$9	\$10
crub Rentuis	9-hole junior clubs	\$6	\$6
Golf Outings	Groups 12-32 with tee times	Car rental, Jr./S	
	Shotgun Starts	Sliding schedule ra	
	3-1-1-6-11-1-1	\$27/person including	
		fun	
	Shotguns, Weekends before Memorial Day and in October	\$20.50 per player inc	
	MASTICK WOODS	r	
Greens Fees	9-hole Weekday; Weekends and Holidays after 2 pm	\$10.50	\$11.50
urcens rees	9-hole Weekend/Holiday before 2 pm	\$12.50	\$13.50
	Jr./Sr. 9-hole Weekday; Weekends and Holidays after 2	\$8.00	\$8
	pm	40.00	40
Foot Golf	18-hole regular	\$10.50	\$10.50
	18-hole Weekend/Holiday before 2 pm	\$12.50	\$12.50
	Spectator (Walking)	\$3	\$3
	All day Foot Golf Weekday; Weekends and Holidays after	\$15	\$15
	2 pm		
	All day Foot Golf Weekend/Holiday before 2 pm	\$17	\$17
	All day Jr./Sr. Foot Golf Weekday; Weekends and	\$13	\$13
ъ с	Holidays after 2 pm	ф п / 1	t o
Power Cars	9-hole (per player/spectator; includes tax)	\$7/player	\$8
Hand Carts	9-hole	\$3 \$9	\$4
Club Rental	9-hole regular clubs 9-hole junior clubs	\$9 \$6	\$10 \$6
Soccer Ball	Soccer Ball Rental	\$3	\$3
Golf Outings	Groups of 12 - 32 with tee times	Car rental, Jr./S	
don outnigs	Shotgun Starts	Sliding schedule ra	
	Shotgan starts	\$27/person including	
		fun	
	Shotguns, Weekends before Memorial Day and in Oct.	\$20.50 per player incl	luding merchandise
		prize f	
	MANAKIKI		
Greens Fees	9-hole Weekday, (Mon-Thu); Weekends and Holidays	\$18	\$19
	after 2 pm		
	18-Hole Weekday, (Mon-Thu); Weekends and Holidays	\$32	\$34
	after 2 pm		
	Extra 9-hole Weekday, (Mon-Thu); Weekends and	\$14	\$15
	Holidays after 2 pm		
	9-hole Weekend/Holiday before 2 pm	\$26	\$27
	18-hole Weekend/Holiday before 2 pm	\$42	\$44
	Extra 9-hole Weekend/Holiday before 2 pm	\$16	\$17
	9-hole Friday	\$21	\$22
	18-hole Friday	\$36	\$38
	Extra 9-hole Friday	\$15	\$16
	Jr./Sr. 9-hole Weekday; Weekends and Holidays after 2	+=3	+=0
	pm	\$12.50	\$12.50

DESCRIPTION	DURING PEAK USE (MARCH-OCTOBER)	2018 RATES	PROPOSED 2019 RATES
	Jr./Sr. 18-hole Weekday; Weekends and Holidays after 2	\$21	\$21
	Jr./Sr. Extra 9-hole Weekday; Weekends and Holidays after 2	\$8.50	\$8.50
	Spectator (Walking)	\$3	\$3
	Handicap Fee	\$25	\$40
	Practice tee	\$4	\$4
Power Cars	9-hole (per player/spectator; includes tax)	\$7/player	\$8
	18-hole (per player/spectator; includes tax)	\$13/player	\$14
	Extra 9-hole (per player/spectator; includes tax)	\$6/player	\$6
Hand Carts	9-hole	\$3	\$4
	18-hole	\$4	\$6
Club Rental	9-hole regular clubs	\$9	\$10
	18-hole regular clubs	\$15	\$17
	9-hole junior clubs	\$6	\$6
	18-hole junior clubs	\$9	\$9
Golf Pro Lessons	Individual-Head Professional	\$45/40minutes;	\$45/40minutes;
		\$80/hour	\$80/hour
Golf Outings	Groups of 12 - 32 with tee times	Cart rental, Jr./	
	Shotgun Starts, Partial or Modified shotguns, 36 - 72 players	Sliding schedule r \$72/person for including mercha	shotgun pricing
	SLEEPY HOLLOW		
Greens Fees	9-hole Weekday (Mon-Thu); Weekends and Holidays after 2 pm	\$18	\$19
	18-Hole Weekday (Mon-Thu); Weekends and Holidays after 2 pm	\$32	\$34
	Extra 9-hole Weekday (Mon-Thu); Weekends and Holidays after 2 pm	\$14	\$15
	9-hole Weekend/Holiday before 2 pm	\$26	\$27
	18-hole Weekend/Holiday before 2 pm	\$42	\$44
	Extra 9-hole Weekend/Holiday before 2 pm	\$16	\$17
	9-hole (Friday)	\$21	\$22
	18-hole (Friday)	\$36	\$38
	Extra 9-hole (Friday)	\$15	\$16
	Jr./Sr. 9-hole	\$12.50	\$12.50
	Jr./Sr. 18-hole	\$21	\$21
	Jr./Sr. Extra 9-hole Weekday; Weekends and Holidays after 2 pm	\$8.50	\$8.50
	Spectator (Walking)	\$3	\$3
	Handicap Fee	\$25	\$40
Power Cars	9-hole (per player/spectator; includes tax)	\$7/player	\$8
	18-hole (per player/spectator; includes tax)	\$13/player	\$14
	Extra 9-hole (per player/spectator; includes tax)	\$6/player	\$6
Hand Carts	9-hole	\$3	\$4
	18-hole	\$4	\$6
Club Rentals	9-hole regular clubs	\$9	\$10
	18-hole regular clubs	\$15	\$17
Driving Range	1/2/3 baskets	\$4.50/\$7.75/\$11	\$4.50/\$7.75/\$11
	Baker's Dozen	\$40	\$40
Golf Pro Lessons	Individual, Head Professional	\$40 \$50/1/2 hour	\$40 \$55/1/2 hour
anii eta ressaiis	murriuudi, medu muessiviidi	\$50/1/2 hour \$90/hour	\$55/1/2 nour \$100/hour
		w/video analysis	w/video analysis
	-2 hour package	\$180	\$200
	-3 hour package	\$180 \$240	\$200 \$270
	-10 hour package	\$240 \$700	\$800
	-10 Hour package	\$700	\$000

Golf Outings Groups of 12-32 with tee times Shotgun Starts, Partial or Modified Shotguns, 40-72 players Car rental, Jr./Sr. rates apply Sliding schedule for new outing from \$53-\$72/person for starts.	hotgun
Shotgun Starts, Partial or Modified Shotguns, 40-72 Sliding schedule for new outing	hotgun
	hotgun
	ise prize
pricing including merchand fund.	
SHAWNEE HILLS	
Greens Fees 9-hole Weekday; Weekends and Holidays after 2 pm \$15	\$16
18-hole Weekday; Weekends and Holidays after 2 pm \$26	\$28
Extra 9-hole Weekday; Weekends and Holidays after 2 \$11	\$12
9-hole Weekend/Holiday before 2 pm \$19	\$20
18-hole Weekend/Holiday before 2 pm \$32	\$34
Extra 9-hole Weekend/Holiday before 2 pm \$13	\$14
Par 3 Weekday \$10	\$10.50
Par 3 Weekend/Holiday \$12	\$12.50
Jr./Sr. 9-hole Weekday; Weekends and Holidays after 2 \$10.50	\$10.50
Jr./Sr. 18-hole Weekday; Weekends and Holidays after 2 \$18	\$18
Extra 9-hole Jr./Sr Weekday; Weekends and Holidays \$7.50 after 2 pm	\$7.50
Jr./Sr. Par 3 Weekday Only \$7.50	\$7.50
Spectator (Walking) \$3	\$3
Foot Golf 18-hole Regular \$10.50	\$10.50
18-hole Weekend/Holiday before 2 pm \$12.50	\$12.50
Jr./Sr. 18-hole Weekday; Weekends and Holidays after 2 \$8.00	\$8
All day Foot Golf Weekday; Weekends and Holidays after	\$15
2 pm \$15	412
All day Jr./Sr. Foot Golf Weekday; Weekends and	\$13
Holidays after 2 pm \$13 Power Cars \$7/player	\$8
18-hole (per player/spectator; includes tax) \$13/player	\$14
Extra 9-hole (per player/spectator; includes tax) \$6/player	\$6
Hand Carts 9-hole \$3	\$4
18-hole \$4	\$6
Club Rentals 9-hole regular clubs \$9	\$10
18-hole regular clubs \$15	\$17
9-hole junior clubs \$6	\$6
18-hole junior clubs \$9	\$9
Soccer Ball Rental Soccer Ball \$3	\$3
	′\$7.75 <i>/</i> \$11
Baker's Dozen \$40	\$40
	/half hour;
\$70/hour; \$80/hour \$80/ho	\$70/hour; ur w/video
w/video analysis	analysis
	erson/hour
Golf Outings Groups of 12 - 32 with tee times Cart rental, Jr./Sr. rates a	,
Shotgun Starts, Partial or Modified Shotguns, 40 - 72 Sliding schedule ranging from	
players \$60/person for pricing inc	
merchandise prize fu	

DECCRIPTION	DUDING DEAU LICE (MADOU OCTODED)	2018	PROPOSED
DESCRIPTION	DURING PEAK USE (MARCH-OCTOBER)	RATES	2019 RATES
	Par 3 Shotgun Starts, Partial or Modified Shotguns, 40 -	Sliding schedule ranging from \$25- \$29/person for shotgun pricing	
	72 players	including mercha	ndise prize fund
	SENECA		
Greens Fees	9-hole Weekday; Weekends and Holidays after 2 pm	\$14	\$16
	18-hole Weekday; Weekends and Holidays after 2 pm	\$24	\$28
	Extra 9-hole Weekday; Weekends and Holidays after 2	\$10	\$12
	pm		
	9-hole Weekend/Holiday before 2 pm	\$18	\$20
	18-hole Weekend/Holiday before 2 pm	\$30	\$34
	Extra 9-hole Weekend/Holiday before 2 pm	\$12	\$14
	Jr./Sr. 9-hole Weekday; Weekends and Holidays after 2 pm	\$9.50	\$10.50
	Jr./Sr. 18-hole Weekday; Weekends and Holidays after 2 pm	\$16	\$18
	Jr./Sr. Extra 9-hole Weekday; Weekends and Holidays after 2 pm	\$6.50	\$7.50
	Spectator (Walking)	\$3	\$3
	Handicap Fee	\$25	\$40
D C	Practice tee	\$4	\$4
Power Cars	9-hole (per player/spectator; includes tax) 18-hole (per player/spectator; includes tax)	\$4 \$7/player	\$8
	Extra 9-hole (per player/spectator; includes tax)	\$13/player	\$14 \$6
Hand Carts	9-hole	\$137 player \$3	\$4
nunu cur ts	18-hole	\$4	\$6
Club Rentals	9-hole regular clubs	\$9	\$10
	18-hole regular clubs	\$15	\$17
	9-hole junior clubs	\$6	\$6
	18-hole junior clubs	\$9	\$9
Golf Pro Lessons	Individual, Head Professional	\$45/40 minutes	\$45/40 minutes
		\$75/hour	\$75/hour
C-16 O	Group Rate; 3 or more students	\$20/per per	
Golf Outings	Groups of 12 - 32 with tee times		ıl, Jr./Sr. rates apply
	Shotgun Starts, Partial or Modified Shotguns, 40 - 72 players	Sliding schedule rai \$60/person for s including merchai	hotgun pricing
	WASHINGTON		
Greens Fees	9-hole Weekday; Weekends and Holidays after 2 pm	\$10.50	\$11.50
di eens rees	9-hole Weekend/Holiday before 2 pm	\$10.50	\$11.50
	Jr./Sr. 9-hole Weekday & Holiday after 2 pm	\$12.50	\$13.50
	First Tee Junior 9-hole Weekday Only	\$1	\$1
	Spectator (Walking)	\$3	\$3
Power Cars	9-hole (per player/spectator; includes tax)	\$7/player	\$8
Hand Carts	9-hole	\$3	\$4
Club Rentals	9-hole regular clubs	\$9	\$10
	9-hole junior clubs	\$6	\$6
Driving Range	1/2/3 baskets	\$4.50/\$7.75/\$11	\$4.50/\$7.75/\$11
	Baker's Dozen	\$40	\$40
a	First Tee Junior 1 basket	\$1	\$1
Short Game Practice Area/ Putting Green	Ball stem and one hour use	\$4	\$4.50
3	Ball Stem Combo Tube (one hour use & driving range)	\$6	\$6.50
Golf Pro Lessons	Individual, Head Professional	\$45/40 minutes;	\$45/40 minutes;
		\$75/hour	\$75/hour

DESCRIPTION	DURING PEAK USE (MARCH-OCTOBER)	2018 RATES	PROPOSED 2019 RATES
DESCRIT TION	Group Lesson, Two Students	\$30 each/45	\$35 each/45
	Group Lesson, Three Students	minutes \$25 each/50 minutes	minutes \$25 each/50 minutes
Golf Outings	Groups of 12 - 32 with tee times		l, Jr./Sr. rates apply
	Shotgun Starts	Sliding schedule rangi \$27/person including fund	ing from \$23-
	Shotguns, Weekends before Memorial Day and in Oct.	\$20.50 per player incl prize f	
	ALL COURSES	r	
Bonus Rounds Annual	One year membership in the Bonus Rounds Program	\$25	\$30
Memberships	October-December	\$20	\$25
	GOLF CONCESSIONS	ΨΔΟ	ΨΔΟ
Concession		Menu prices will flucto market value, availa however, prices will equitable value. Me determined at the b respective season, an upon rec	bility and brands; be set at fair and enu prices will be beginning of each d will be available
Canopy Rental	Shawnee Hills & Seneca	\$50 fee waived with purch	
	Big Met Grille Terrace Rental	\$75 an hour, or \$45 mor	
		Fee waived for go purchase greens fees bever	, along with food &
	Sleepy Hollow Valley View Rental	\$100 an hour, or \$6 mor Fee waived for go purchase greens fees bever	00 for 6 hours or e. olf outings that along with food &
	Rates for juniors (17 & under) and seniors (persons age 60 c and weekends and holidays after 2 pm from the opening of t Day. Leagues are eligible for Bonus Rounds; however, individual g Individual golf outings, league or shotgun rates may vary bo the discretion of the Executive Director of Golf Operations. "Spring/Fall" (starts Tuesday after Columbus Day) and disco rate) are dependent on course conditions and market. Note: Power car, hand cart and club rentals include sales to be scheduled in advance by contract. Price modification can be initiated by the Executive Director marketing solutions like "Golf Now".	the course through Tuesd golfers must each buy a n ased on course availabilit ounted rates (up to and n ax. Golf outings/small gr	day after Columbus membership. ty and/or market at including the fall roup outings must

DESCRIPTION	DURING LOW USE (SPRING/FALL)	2018 RATES	PROPOSED 2019 RATES
	BIG MET		
Greens Fees	9-hole Weekday, Weekends & Holidays	\$11	\$12
dicens i ces	18-hole Weekday, Weekends & Holidays	\$19	\$21
	Extra 9-hole Weekday, Weekends & Holidays	\$8	\$9
	Extra 7 note weekday, weekenas a nondays	,,,	**
	Replays	One free round per paid round, must purchase 18-holes, no rain checks	One free round per paid round, must purchase 18-holes, no rain checks. Monday - Thursday
	9-hole Weekday, Weekends & Holidays, Juniors &	\$9.50	\$9.50
	Seniors		
	18-hole Weekday, Weekends & Holidays, Juniors & Seniors	\$16	\$16
	Extra 9-hole Weekday, Weekends & Holidays, Juniors & Seniors	\$6.50	\$6.50
	LITTLE MET		
Greens Fees	9-hole Weekday, Weekends & Holidays (All Golfers)	\$7.50	\$8.50
	Replays	One free round	One free round per
		per paid round, must purchase 9- holes, no rain checks	paid round must purchase 9-holes, no rain checks Monday - Thursday
	MASTICK WOODS	Circuit	Tionaay Tharoaay
Greens Fees	9-hole Weekday, Weekends & Holidays (All Golfers)	\$7.50	\$8.50
	Replays	One free round per paid round must purchase 9- holes, no rain checks	One free round per paid round must purchase 9-holes, no rain checks Monday - Thursday
Foot Golf	18-hole (All golfers)	\$7.50	\$7.50
	Hore (golden)	7.755	7.100
	MANAKIKI		
Greens Fees	9-hole Weekday, Weekends & Holidays	\$14	\$15
	18-Hole Weekday, Weekends & Holidays	\$22	\$24
	Extra 9-hole Weekday, Weekends & Holidays	\$8	\$9
	An additional \$.50 fee applies to 9-holes on Weekends & Holidays during low use An additional \$1 fee applies to 18-holes on Weekends & Holidays during low use		
	Replays	No Charge	One free round per paid round, must purchase 18-holes, no rain checks Monday - Thursday
	9-hole Weekdays, Weekends & Holidays, Juniors & Seniors		\$11.50
	18-hole Weekday, Weekends & Holidays, Weekend, Juniors & Seniors		\$19

		2018	PROPOSED
DESCRIPTION	DURING LOW USE (SPRING/FALL)	RATES	2019 RATES
	Extra 9-hole Weekday, Weekends & Holidays, Juniors &		\$7.50
	Seniors		
	SLEEPY HOLLOW		
Greens Fees	9-hole Weekday, Weekends & Holidays	\$14	\$15
	18-Hole Weekday, Weekends & Holidays	\$22	\$24
	Extra 9-hole Weekday, Weekends & Holidays	\$8.50	\$9
	An additional \$.50 fee applies to 9-holes on Weekends &		
	Holidays during low use		
	An additional \$1 fee applies to 18-holes on Weekends &		
	Holidays during low use	N. 01	
	Replays	No Charge	One free round per
			paid round, must purchase 18-holes,
			no rain checks
			Monday - Thursday
	9-hole Weekdays, Weekends & Holidays, Juniors &		\$11.50
	Seniors		
	18-hole Weekday, Weekends & Holidays, Weekend,		\$19
	Juniors & Seniors		
	Extra 9-hole Weekday, Weekends & Holidays, Juniors &		\$7.50
	Seniors		
	SHAWNEE HILLS	***	***
Greens Fees	9-hole Weekday, Weekends & Holidays	\$11	\$12
	18-hole Weekday, Weekends & Holidays Extra 9-hole Weekday, Weekends & Holidays	\$19 \$8	\$21 \$9
	Replays	One free round	One free round per
	noplayo	per paid round,	paid round, must
		must purchase	purchase 18-holes,
		18-holes, no rain	no rain checks
		checks	Monday - Thursday
	Par 3 Weekday, Weekends & Holidays	\$7.50	\$7.50
	Par 3 Replays	One free round	One free round per
		per paid round, must purchase 9-	paid round, must purchase 9-holes,
		holes, no rain	no rain checks
			Monday - Thursday
	9-hole Weekday, Weekends & Holidays, Juniors &	\$9.50	\$9.50
	Seniors		
	18-hole Weekday, Weekends & Holidays, Weekend,	\$16.00	\$16
	Juniors & Seniors	Φ.C. F.O	# 6.50
	Extra 9-hole Weekday, Weekends & Holidays, Juniors & Seniors	\$6.50	\$6.50
Foot Golf	18-hole (All golfers)	\$7.50	\$7.50
1000 0011	To note (rin goners)	Ψ7.50	Ψ7.50
	· · · · · · · · · · · · · · · · · · ·		
	SENECA		
Greens Fees	9-hole Weekday, Weekends & Holidays	\$10	\$12
	18-hole Weekday, Weekends & Holidays	\$17	\$21
	Extra 9-hole Weekday, Weekends & Holidays Replays	\$7 One free round	\$9 One free round per
	періауз	per paid round,	paid round, must
		must purchase	purchase 18-holes,
		18-holes, no rain	no rain checks
		checks	Monday - Thursday

DESCRIPTION	DURING LOW USE (SPRING/FALL)	2018 RATES	PROPOSED 2019 RATES
	9-hole Weekdays, Weekends & Holidays, Juniors & Seniors	\$9.50	\$9.50
	18-hole Weekdays, Weekends & Holidays, Juniors &		
	Seniors	\$16	\$16
	Extra 9-hole Weekdays, Weekends & Holidays, Juniors & Seniors	\$6.50	\$6.50
	WASHINGTON		
Greens Fees	9-hole Weekday, Weekends & Holidays (All Golfers)	\$7.50	\$8.50
	Replays	One free round	One free round per
		per paid round,	paid round, must
		must purchase 9-	purchase 9-holes,
		holes, no rain	no rain checks
		checks	Monday - Thursday

<u>Zoo</u>

DESCRIPTION		2018 RATES	PROPOSED 2019 RATES
Admissions	Adult (ages 12 and over)	\$14.95*	\$16.95*
	Senior (ages 62 and over)	\$12.95*	\$14.95*
	Junior (ages 2 to 11)	\$10.95*	\$12.95*
	Child (under 2 years of age)	Free	Free
	Zoo Society members (general membership fees are remitted to Cleveland Metroparks semi-annually)	Free	Free
	In-County School Groups – Ages 2-17	\$2.00**	\$2.00**
	In-County School Group Chaperones – Ages 18+	\$2.00**	\$2.00**
	Out-of-County School Groups – Ages 2-17	\$6.00**	\$6.00 * *
	Out-of-County School Group Chaperones – Ages 18+	\$8.00	\$8.00**
	Youth Groups – Ages 2-11	\$6.00**	\$6.00**
	Youth Group Chaperones – Ages 18+	\$8.00	\$8.00**
	Groups	\$2.25 off Adult and Junior tickets	\$10.00-\$12.50***
	Free Hours: Residents of Cuyahoga County and Hinckley Townsh		vill receive fee-
	exempt Zoo only admission on Mondays except legal holidays the		
Giraffe Feeding	General Public (ages 2 and older)	\$2.50 (3 for \$5)	\$2.50 (3 for \$5)
	Zoo Society Members	\$2.50 (3 for \$5)	\$2.50 (3 for \$5)
Birthday Party	Cleveland Zoological Members only (ages 2-12)		
Package	Admission to Zoo and The RainForest, selected food packages an two hours) in The RainForest. Arrangements are made in advan maximum of 20 guests. (Aramark remits food sales monthly). Birthday Party Package		
	Face Painting	\$75.00	\$75.00
	Stuff-a-Plush	\$125.00	\$125.00
	Live Animal Encounter	\$125.00	\$150.00
Other Fees	4D Theater	\$4.00	\$4.00
other rees	Nectar (seasonal)	\$2.50	\$2.50
	Train (per person charge)	\$2.50	\$2.50
	Camel Rides (per person charge)	\$6.00	\$6.00
	Zoo Keys	\$3.00	\$3.00
	Total Experience Package: (includes Zoo Key, Train, 4D Theate Giraffe Feed, Lorikeet Feed, Camel Ride)		
	General Public	\$9.95	\$10.95***
	Zoo Society Members	\$8.95	\$10.95***
	Annual Total Experience Package (for CZS Members): (include also receive \$1.00 off Giraffe Fee, Lorikeet Feed, Camel Ride)	-	
	Family, Family Plus and Family Select Memberships	\$79.00	\$84.00
	Zoo Society Members	\$49.00	\$54.00
	Education Classes (depending upon nature of program) Out-of-County outreach "Traveling Professor Wylde"	\$4.00-\$7,000.00 \$100.00-\$800.00	\$4.00-\$7,000.00 \$100.00-\$800.00
	Carousel - General Public Carousel - Zoo Society Members	\$3.00 \$2.50	\$3.00 \$2.50
	Unlimited Carousel Ride Pass General Public	\$8.00	\$8.00
	Unlimited Carousel Ride Pass Zoo Society Members	\$6.00	\$6.00
Zoo Rentals	The RainForest	\$100.00- \$15,000.00	\$100.00 \$15,000.00
		ΨΙΟ,ΟΟΟ.ΟΟ	ΨΙΘ,ΟΟΟ.ΟΟ

DESCRIPTION

2018 PROPOSED RATES 2019 RATES

1-800 People	\$3,000.00	\$3,000.00
Non-profit organization	20% discount	20% discount
Stillwater Place (Price to be quoted based on number of		\$50.00-
attendees and additional needs including food)	\$50-\$30,000	\$30,000.00
Windows on the World Room	\$75/hour-2 hour	\$75.00/hour-2
	minimum.	hour minimum.
Auditorium	\$75/hour-2 hour	\$75.00/hour-2
	minimum	hour minimum
Palava Hut	\$1,000.00/day	\$1,000.00/day
Tucker Court	\$300.00/day	\$300.00/day
Primate Canopy	\$300.00/day	\$300.00/day
Waterfowl Lake Tent	\$300.00/day	\$300.00/day
Carousel 1 (formerly Savanna Ridge)	\$300.00/day	\$300.00/day
Carousel 2 (formerly Wild Wings)	\$300.00/day	\$300.00/day
Primate Cat & Aquatics	\$1,200.00/night	\$1,200.00/night
Reinberger Homestead	\$800.00/night	\$800.00/night
Wolf Cabin	\$800.00/night	\$800.00/night
African Elephant Crossing	\$1,500.00/night	\$1,500.00/night
Wade Hall and Deck	\$1,000.00/night	\$1,000.00/night
Photos	\$100.00/hr	\$100.00/hr
Premium Live Animal Encounter - Events	\$500.00	\$500.00
Live Animal Encounter - Events	\$125.00	\$150.00
Ceremonies	\$500.00/90 min.	\$500.00/90 min.

Groups: A group shall consist of 20 or more people. Arrangements for rates shall be made at least one month prior to visit. Payment must be received at least 72 hours prior to visit.

- Groups that have not paid in advance will be cancelled and charged full admission at the gate.
- Groups/admissions/rental fees may vary based on availability and/or market at the discretion of the Executive Director of Cleveland Metroparks Zoo.

School groups: All school and groups, public or private, registered with the State Department of Education as a school and having an IRN number.

Youth groups: Groups such as youth groups, church groups, boy and girl scouts and YMCA/YWCA, pre-schools and headstarts not contained in a school building.

- For all School groups and Youth Groups may receive one free chaperone admission for each 10 Juniors (ages 2-17) registered in advance. Additional chaperones will receive \$2.00 admission if registered in advance.
- A ratio of one (1) chaperone for every 10 students is the minimum required for all School Groups and Youth Groups. Bus driver for pre-registered group enters free.

Special Needs Visitors: With a reservation, and at least five (5) clients, all handicapped groups (physical and developmental) are admitted for \$2.00, regardless of residency status.

All military and their immediate families get 50% off with valid ID.

Zoo-related organizations: Upon presentation of identification and/or membership cards, members of these organizations will be admitted free to the Zoo and The RainForest: AZA, AAZK, AAZK and Intermuseum Council.

- * \$2.00 discount for admission tickets purchased online
- ** One chaperone receives free admission per 10 junior admissions (ages 2-17) in advance. Additional chaperones for In-County School Groups (\$2.00), Out-of-County School Groups (\$8.00) and Youth Groups (\$8.00) at discounted rate.
- *** Price range pending finalization of group bundling conversation
- **** Total Experience Package pricing dependent upon inclusion of Stunt Dog Show in 2019. No price increase proposed without the addition of the Stunt Dog Show

The Chalet

DESCRIPTION		Current 2018-2019 Season Rates	Proposed 2019/2020 Season Rates
	Spring, Summer & Fall Rentals		
March 16-Nov. 14	Basic Chalet/Tent	\$600	\$600
Sat/Sun	Chalet/Tent/Concessions	\$650	\$650
10:30am-10:30pm	Early Entry	\$65/hr	\$65/hr
	3-Hour Pre-Event Planning	\$300	\$300
10:30pm-midnight	After Hours Fee	\$100/hr	\$100/hr
Sat/Sun 10:30am -10:30pm	Wedding & Special Event Package (Includes building, concession, 2-tents, 3-hours pre-event planning, janitorial services after event – 150 guests or less)	\$1,300	\$1,300
Mon-Fri 10:30am-10:30pm	Wedding & Special Event Package (Includes building, concession, 2-tents, 3-hours pre-event planning, janitorial services after event – 150 guests or less)	\$1,250	\$1,250
	Ranger	Current Rate	Current Rate
10:30pm-midnight	After Hours Fee	\$100/hr	\$100/hr
Half Day - PM	Basic Chalet/Tent	\$400	\$400
Fri. Evening	Chalet Concession	\$450	\$450
5:00pm-10:30pm	Early Entry	\$65/hr	\$65/hr
	Hourly Rental (2 hour minimum) as available Additional Charges:	\$85/hr	\$85/hr
	Rangers	Current Rate	Current Rate
	Hayride: 4 trips minimum/maximum 25 riders	\$300	\$300
	4-6 trips	\$65/each trip over 4	\$65/each trip over
	7-12 trips	\$65/each wagon over 6	\$65/each wagon over 6
	13 or more trips	\$65/each wagon over 12	\$65/each wagon over 12
	Tent Rental (small size available)	\$40-\$350	\$40-\$350
Business Day	Basic Chalet/Tent	\$400	\$400
Mon-Fri	Chalet/Refrigerator/Tent	\$450	\$450
8am-4pm	Early Entry	\$65/hr	\$65/hr
	Birthday Party Rental (<i>During Public Hours-Designated Times. Food must be purchased from Concession. May bring a birthday cake</i>).	\$50	\$50
	Season Passes	th c o	4.0
	-Individual Adult -Individual Child	\$60 \$50	\$60 \$50
	-Family (up to 4)	\$150 \$150	\$150 \$150
	Pre-Holiday Season Pass (through December 24th)	Ψ130	Ψ150
	-Individual Adult	\$54	\$54
	-Individual Child	\$45	\$45
	-Family (up to 4)	\$135	\$135
Weekend/Holidays	Admission	*10	***
	-Adult	\$12	\$12
	-Child -One Ride Ticket	\$10 \$6	\$10 \$6
	-One Ride Upgrade (adult/child)	\$6/4	\$6/4
	Group Admission	ψ0/1	Ψ0/1

DESCRIPTION		Current 2018-2019 Season Rates	Proposed 2019/2020 Season Rates
	-Adult	\$11	\$11
	-Child	\$9	\$9
		• •	•
	Locker Fees	\$0.75	\$0.75
Discount	Military Discount (maximum 6 people - Military ID required)	N/A	50% of
	Private Rental	,	
	-100 Patrons, 4-hr rental	\$850	\$900
	-100 Patrons, 3-hr rental	\$750	\$800
	-Over 100 Patrons	\$7/each	\$8/each
	-Additional hour of private tobogganing following initial 3	NA	\$22!
	hr rental – 100 patrons	MI	Ψ22.
	Early Entry (Set Up)	\$65/hr	\$65/h
	-After Event Building Use (Non-Tobogganing)	\$100/hr	\$100/h
	Additional Charges	, 200,	, , , , ,
	-Ranger	Current Rate	Current Rat
	Small Group Party Rental (Maximum 150 Riders)		
	(Available Thursdays in Jan-Feb-March. Other discounts and rates do not apply. Not available during Holiday Hours. Only available during Thursday Public Hours)		
	-30 riders for 4 hour period	\$300	\$30
	-Maximum 50 riders per group – Rate Per Person over 30 Harvest Hayrides	\$8/each	\$8/eac
Sat Evening	Public Per-Person admission		
6-10pm	Saturday/Tractor/Dance (6-10 pm)		
Hayrides, Square	-Adult	\$9	\$
Dance, Designated Dates Only	-Child	\$7	\$
	Group Rates - Building, Grounds and Concession Open		
Designated Dates,	Day Rides		
10am-2pm	-Preschool & Seniors pre-arranged	\$120/wagon	\$120/wago:
Saturday Evenings	-Tractor-Drawn Wagons	\$175/tractor	\$175/tracto
6-10 pm	Public Hayrides pre-arranged tractor-drawn wagons; includes square dance (Saturday Evenings)	\$175/wagon	\$175/wago
	Canopy Rental Packages		
	Saturday Hayrides		
	-Tent Rental Only	\$200	\$20
	-Tent and 1 Hay Wagon	\$350	\$35
	-Tent and 2 Hay Wagons	\$500	\$50
	-Tent and 3 Hay Wagons	\$650	\$65
	-Tent and 4 Hay Wagons	\$800	\$80
	Sundays		
	No Public Hayrides on Sunday		
Various Times: Sunday Private Package 3hrs-4 hayrides	-3 Tractor drawn, private wagon with building rental	\$500	\$50
Oct. 14-March 16	Concessions Menu prices will fluctuate with suppliers, market value, availab	ility and brands, how	youar prices will be
OCC. 14-MAICH 10	set at fair and equitable value. Menu prices will be determined season, and will be available upon request		
*****	Carbonated beverages (includes ice) – 12oz cans	\$20/case	\$20/case
With rental, 2	Carbonated beverages finctudes ice i = 1202 cans	⊅ZU/Lase	DZU/LASE

DESCRIPTION		Current 2018-2019 Season Rates	Proposed 2019/2020 Season Rates
advance notice; payment 2 weeks prior to event with final deposit	Coffee – 64oz pot, 20oz coffee packet filter, cream, sugar & stirrers	\$10	\$10
	Coffee Cups – Sleeve of 50, 12oz, hot cups	\$8	\$8
	Toboggan Season Buffet	, ,	y, depending upon quest
	Manager approved discounted rates may apply based on marke Non-profit organizations receive a 10% discount on spring, sum	,	

Ledge Pool/Wallace Lake

			PROPOSED
		2018	2019
DESCRIPTION		RATES	RATES
Ledge Pool &	Advanced Sale – Season Pass		
Recreation Area	-Individual (tax district)	\$70	\$70
	-Individual (non-tax district)	\$85	\$85
	-Family (2-6 people, tax district)	\$115	\$115
	-Family (2-6 people, non-tax district)	\$145	\$144
	(Pre-Season; December – May 1st \$10 Discount for Individual a		
	Season Pass		, , ,
	-Individual (tax district)	\$80	\$80
	-Individual (non-tax district)	\$95	\$95
	-Family (2-6 people, tax district)	\$130	\$130
	-Family (2-6 people, non-tax district)	\$160	\$160
	Season Pass ID Replacement	\$3	\$3
	Child Care Provider/Additional Family Member Pass	\$45	\$45
	<u>Admissions</u>		
	-Adult	\$7	\$7
	-Child (3-11 years)	\$6	\$6
	-Child (2 years and under)	Free	Free
	-Senior (65 and over)	Free	Free
	-Advanced sale swim ticket	\$5	\$5
Admission Discount	<u> Military Discount (maximum 6 people - Military ID required)</u>	N/A	50%off
	<u>Swim Lessons</u>		
	-Non-member	\$65	\$65
	-Member	\$45	\$45
	<u>Junior Lifeguarding Course</u>		
	-Non-member	\$65	\$65
	-Member	\$45	\$45
	<u>Lifeguard Course</u>		
	-Full Course	\$215	\$215
	-Review Course	\$90	\$90
	-Waterfront Lifeguard Module	\$35-\$85	\$35-\$85
	<u>Lifeguard Instructor Course</u>	\$215	\$215
	Water Safety Instructor Course	\$215	\$215
	<u>Pool Party Rental Package</u> (tent/tables plus admission for up t		#00
	-Non-member	\$90	\$90
	-Member	\$65	\$65
	Private Pool Party Rentals Drivate Pontal with 2 Lifequands	\$200	\$200
	-Private Rental with 3 Lifeguards	\$200 \$150	\$200 \$150
	-Non-profit Groups/Employees <u>Dive-In Movie Tube Rentals</u>	\$130	\$130
	-Single	\$6	\$6
	-Double	\$8	\$8
	ARC Pet First Aid	ΨΟ	ΨΟ
	-With Dog and Cat First Aid Book	\$65	\$65
	-With Dog or Cat First Aid Book	\$50	\$50
	ARC Babysitter's Training	Ψ30	Ψ30
	-Non-member	\$80	\$80
	-Member	\$60	\$60
	ARC CPR for the Professional Rescuer Challenge Course	\$50-\$80	\$50-\$80
	ARC Community CPR/First Aid	\$50-\$80	\$50-\$80
	Private Swim Lesson	\$25	\$25

		P	ROPOSED		
		2018	2019		
DESCRIPTION		RATES	RATES		
Ledge Pool &	Boy Scout/Girl Scout Swim Badge Assessment	\$15	\$15		
Recreation Area	<u>Paddleboat</u>				
(cont.)	-2-3 Person Rental for ½ hour	\$12			
	-4-5 Person Rental for ½ hour	\$12	\$12		
	-2-3 Person Rental for 1 hour	\$15	\$15		
	-4-5 Person Rental for 1 hour	\$15	\$15		
Ledge Rock Café	Menu Prices will fluctuate with suppliers, market value, availability and brands; however, prices				
Food Concession	will be set at a fair and equitable value. Menu prices will be deter	mined at the beginn	ing of each		
	respective season and will be available upon request				
Wallace Lake	<u>Paddleboats</u>				
	-2-3 Person Rental for ½ hour	\$12	\$12		
	-4-5 Person Rental for ½ hour	\$12	\$12		
	-2-3 Person Rental for 1 hour	\$15	\$15		
	-4-5 Person Rental for 1 hour	\$15	\$15		
	<u>Kayaks</u>				
	-1-Person Rental for 1 hour	\$20	\$20		
	Stand-up Paddle Board Rental				
	-1 hour	\$20	\$20		
Wallace Lake	Menu Prices will fluctuate with suppliers, market value, availability and brands; however, prices				
Concession	will be set at a fair and equitable value. Menu prices will be deter	mined at the beginn	ing of each		
	respective season and will be available upon request				

Outdoor Experiences

DESCRIPTION		2018 RATES	PROPOSED 2018 RATES
Outdoor	Classrooms and Conference Rooms	\$25-\$100/hr	\$25-\$100/hr
Experiences	Bus Tours Brecksville Nature Center Water Lab (<i>Groups up to 30</i>	\$15-\$700	\$15-\$1500
	participants) (May-Oct.)	\$30-\$70	\$30-\$70 \$30-\$500
	Summer Day Camps Value added public programs	\$30-\$350/session \$2-\$300	\$2-\$300
	Escape-to-Nature programs	\$50-\$2,000	\$50-\$2,000
	O.R. Programs (See specific course offerings in catalogs)	\$5-\$1,200	\$5-\$1,200
	O.R. Equipment Rentals	\$5-\$100	\$5-\$100
	Group Programs	\$30-\$1,000	\$30-\$1,000

Park Operations/Ranger Department/Marinas

DESCRIPTION		2018 RATES	PROPOSED 2019 RATES
Park	Conference Room Rentals -Weekdays & Weekends		
Operations	- <u>Hickory Room</u> (seats 70 max. auditorium style 50 max. classroom style)	\$75/hr (2hr. min.)	\$75/hr (2hr. min.)
	(Includes use of room, kitchen with microwave and refrigerato set up; dishes/silverware/tablecloths/pitchers/cups/glasses, documents of the computer Projector Rental		
	Fishing Guide Permit	φ τ ο / 11	φ ε ο / 11
	-In County -Out of County	\$50/annually \$100/annually	\$50/annually \$100/annually
	Note: Rentals are not available for groups or organizations will program taking place while renting a facility.		
	For community groups, clubs, corporate, business etc.		
Ranger	<u>Parking Violation Fees</u>		
Department	General Offense Parking Ticket		
	-Fine remitted within 30 days	\$25	\$25
	-Fine remitted within 30-59 days	\$50	\$50
	-Fine remitted within 60-90 days	\$100	\$100
	Handicapped Parking Violation Fees		
	-Fine remitted within 30 days	\$250	\$250
	-Fine remitted within 30-59 days -Fine remitted within 50-90 days	\$350 \$500	\$350 \$500
Rivergate Heritage Parking	351.03 Prohibited Standing or Parking Spaces:	\$300	\$300
	- A1 On sidewalk or trail; within 10 days	\$15	\$15
	- A1 On sidewalk or trail; after 10 days	\$25	\$25
	-A2 In front of driveway; within 10 days	\$15	\$15
	-A2 In front of driveway; after 10 days	\$25	\$25
	-A4 Within 10 ft of fire hydrant; within 10 days	\$15 \$25	\$15 \$25
	-A4 Within 10 ft of fire hydrant; after 10 days -A5 On crosswalk; within 10 days	\$25 \$15	\$25 \$15
	-A5 On crosswalk; after 10 days	\$25	\$25
	-A14 Where signs prohibit parking; within 10 days	\$15	\$15
	-A14 Where signs prohibit parking; after 10 days	\$25	\$25
	-A15 Within one foot of another parked vehicle; within 10 days	\$15	\$15
	-A15 Within one foot of another parked vehicle; after 10 days	\$25	\$25
	-A16 Parking lot, fee required; within 10 days	\$20	\$20
	-A16 Parking lot, fee required; after 10 days	\$30	\$30
	-351.04 Parking; handicapped location; within 10 days	\$40	\$40
	-351.04 Parking; handicapped location; after 10 days	\$50	\$50
	Ranger Special Detail Fees for patron-reserved park events	\$45	\$45
	(January 1-December 31)		
E. 55 th Marina	24' Dock (April 15-October 16)	\$1,320	\$1,320
	28' Dock (April 15-October 16)	\$1,543	\$1,543
	30' Dock (April 15-October 16)	\$1,654	\$1,654
	32' Dock (April 15-October 16)	\$1,764	\$1,764

			PROPOSED
DESCRIPTION		2018	2019
		RATES	RATES
	36' Dock (April 15-October 16)	\$1,984	\$1,984
	40' Dock (April 15-October 16)	\$2,205	\$2,205
	Winter Storage (October 16-April 15)	\$275	\$275
	Fall Extended Transient Dockage	\$150/November	\$150/November
	Transient Dockage	\$1.75/Ft./Night	\$1.75/Ft./Night
EN Marina	7' Beam & under (May 1 st – October 16 th)	\$1,415	\$1485
	7'1" – 7'6" Beam (May 1 st – October 16 th)	\$1,535	\$1610
	7'7" – 8' Beam (<i>May 1st – October 16th</i>)	\$1,600	\$1680
	8'1" – 8'6" Beam <i>(May 1st – October 16th)</i>	\$1,740	\$1825
	8'7" - 9' Beam (<i>May 1st - October 16th</i>)	\$1,835	\$1925
	9'1" – 9'6" Beam (<i>May 1st – October 16th</i>)	\$1,930	\$2025
	9'7" – 10' Beam (May 1st – October 16th)	\$2,030	\$2130
	10'1" – 10'6" Beam (May 1 st – October 16 th)	\$2,130	\$2235
	10'7" – 11' Beam (May 1st – October 16th)	\$2,210	\$2320
	11'1" – 11'6" Beam (May 1st – October 16th)	\$2,310	\$2425
	$11'7'' - 12'$ Beam (May 1^{st} – October 16^{th})	\$2,410	\$2530
	Jet Ski In-Water (May 1st – October 16th)	\$385	\$405
	Rack Dockage (May 1st – April 30th)	\$1,790	\$1880
	Summer Boat Storage (May 15st – Sept. 30th)	\$3.50 per sq.ft.	\$3.50 per sq.ft.
	Summer Trailer Storage (May 15th – Sept.30th)		
	Single-Axle	\$140	\$200
	Dual-Axle	\$150	\$210
	Tri-Axle	\$160	\$220
	Winter Storage (October 15 th – May 14 th)	\$18.99 per ft.	\$18.99 per ft.
Food & Beverage	Scenic Valley Room (Emerald Necklace Marina)	φ10.55 pc1 1α	\$200/hr (min. 2
Rental Spaces			hrs)
	Lock 44 Room (Merwin's Wharf)		\$100/hr (min. 2
	Green Space adjacent to Merwin's Wharf		hrs) \$50/hr (min. 2
	dreen space adjacent to Mer win 3 Whari		hrs)
	Merwin's Wharf Entire Restaurant (only on days when		\$150/hr (min. 2
	restaurant is closed to public)		hrs)
	E.55 On the Lake Patio		\$50/hr (min. 2 hrs)
	E.55 On the Lake Sand Volleyball Court (only available		\$25/hr (min. 2
747 . M	when leagues are not scheduled)	40 41 5	hrs)
Water Taxi	Boarding Pass Private Boat Rental (weddings/company outings) subject	\$0-\$15 \$150/hr	\$0-\$25 \$150/hr
	to limits of water taxi schedule	Ψ130/111	Ψ130/111
Parking Lots	Daily Rate	\$2-\$10	\$2-\$10
	Special Event Rate	\$5-\$40	\$5-\$40
*Cleveland Metropar	ks may decide to waive water taxi fees if corporate Sponsorsh	ip is secured.	

\$175/2hrs

Included in Fee

\$375 (5 hours or

\$150/image

\$50/minute

No Charge

No Charge

\$25

less.)

\$50

\$175/2hrs

Included in Fee

\$375 (5 hours or

\$150/image

\$50/minute

No Charge

No Charge

\$25

less.)

\$50

Marketing/Special Events/Experiences/Finance

DESCRIPTION		2018 RATES	PROPOSED 2019 RATES
MARKETING	Shelters – Tier I – (Weekdays – MonFri.)	\$150	\$150
SPECIAL EVENTS	(Weekends - Sat., Sun. & Holidays)	Proposed pilot to	Proposed pilot to
EXPERIENCES		test multiple daypart rentals	test multiple daypart rentals
		(at 3 shelters);	(at 3 shelters);
		daily increase to	daily increase to
		\$250 total, AM	\$250 total, AM
		\$125 and PM \$125	\$125 and PM \$125
	Shelters – Tier II – (Weekdays – MonFri.)	\$100	\$100
	(Weekends – Sat., Sun. & Holidays)	\$175	\$175
	Shelters – Tier III – (Weekdays – MonFri.)	\$50	\$50
	(Weekends – Sat., Sun. & Holidays)	\$100	\$100
	*Brookside Valley Event Site:		
	Special Event (Monday – Friday)	\$50-\$50,000	\$50-\$50,000
	Special Event (Saturday, Sunday & Holidays)	\$50-\$50,000	\$50-\$50,000
	Large Group (Monday-Friday)	\$50-\$50,000	\$50-\$50,000
	Large Group (Saturday, Sunday & Holidays)	\$50-\$50,000	\$50-\$50,000
	Picnic (Monday – Friday)	\$50-\$50,000	\$50-\$50,000
	Picnic (Saturday, Sunday & Holidays)	\$50-\$50,000	\$50-\$50,000
	Ball Diamonds (Monday – Friday)	\$75/4hrs	\$75/4hrs
	Athletic & Multipurpose Fields (Monday – Sunday)	\$75/4hrs	\$75/4hrs
	Nature Centers – (Monday-Sunday as available)		
	-Rocky River	\$75/hr (2hr. min)	\$75/hr (2hr. min)
	-Garfield Park	\$75/hr (2hr. min)	\$75/hr (2hr. min)
	-North Chagrin	\$75/hr (2hr. min)	\$75/hr (2hr. min)
	-CanalWay Center	\$75/hr (2hr. min)	\$75/hr (2hr. min)
	-WestCreek Watershed Leadership Center	\$75/hr (2hr. min)	\$75/hr (2hr. min)
	-Look About Lodge	\$75/hr (2hr. min)	\$75/hr (2hr. min)
	All Nature Centers - (6PM - Midnight)	\$800	\$800

Birthday Parties

Commercial Photo
Daily Charge

Fishing Permit

Image use

illustrations

Minute
Speakers Bureau

Common use of existing photo, slide, video or

Presentation within tax district

Presentation outside tax district

AV Rentals

Clean Up Fee

DESCRIPTION

PROPOSED 2018 RATES **2019 RATES**

\$28

\$24

\$28

\$32

\$65

\$75

\$50-\$50,000

\$28

\$24

\$28

\$32

\$65

\$75

\$50-\$50,000

		IUIIDO	
MARKETING SPECIAL EVENTS EXPERIENCES (continued)	Exercise/Fitness/Dog Training, etc. (for profit groups) (Scheduled in general area – limited to 25 registrants per session, depending on area used).	\$25	\$25
	Game Packages	\$25 per day	\$25 per day
	(Equipment offered in nine picnic areas when permit issued f	or reservable picn	ic shelters)
	*Lakefront	\$50-\$50,000	\$50-\$50,000
	**Races & A-thons	\$100-\$20,000	\$100-\$20,000
	***Rivergate	\$150-\$50,000	\$150-\$50,000
	Weddings Ceremonies scheduled in general/shared-use areas (never in general public shelters) or any Park District Facility	\$100 per ceremony	\$100 per ceremony
	"Emerald Necklace" Publication		
	Annual subscription fee in tax district	Free	Free
	Annual subscription fee non-tax district	Free	Free
	Hinckley Lake Boathouse		
	Rowboats, Canoes and Single Kayaks, Stand-up Paddleboard, Corcl		
	1 hour	\$20	\$20
	2 hours	\$26	\$26
	3 hours	\$32	\$32
	Tandem Kayaks		
	1 hour	\$22	\$22
	2 hours	\$24	\$24

Pontoon Boat - 9 person (2 hour limit per renter)

Pontoon Boat - 12 person (2 hour limit per renter)

3 hours

1 hour 2 hours

3 hours

*Wendy Park

Paddle Boat with Canopy

^{***} Price to be quoted based on number of attendees and or square footage utilized, as well as additional needs such as fencing, portable restrooms, refuse, operations, marketing and ranger staff support, food and beverage. Price ranges from \$150-\$50,000.

FINANCE DEPARTMENT	Non-clearing,* returned checks	\$20.00/check	\$30.00/check
*As defined by admin	istrative procedure.		

^{*}Price to be quoted based on number of attendees and or square footage utilized, as well as additional needs such as fencing, portable restrooms, refuse, operations, marketing and ranger staff support, food and beverage. Price ranges from \$50-

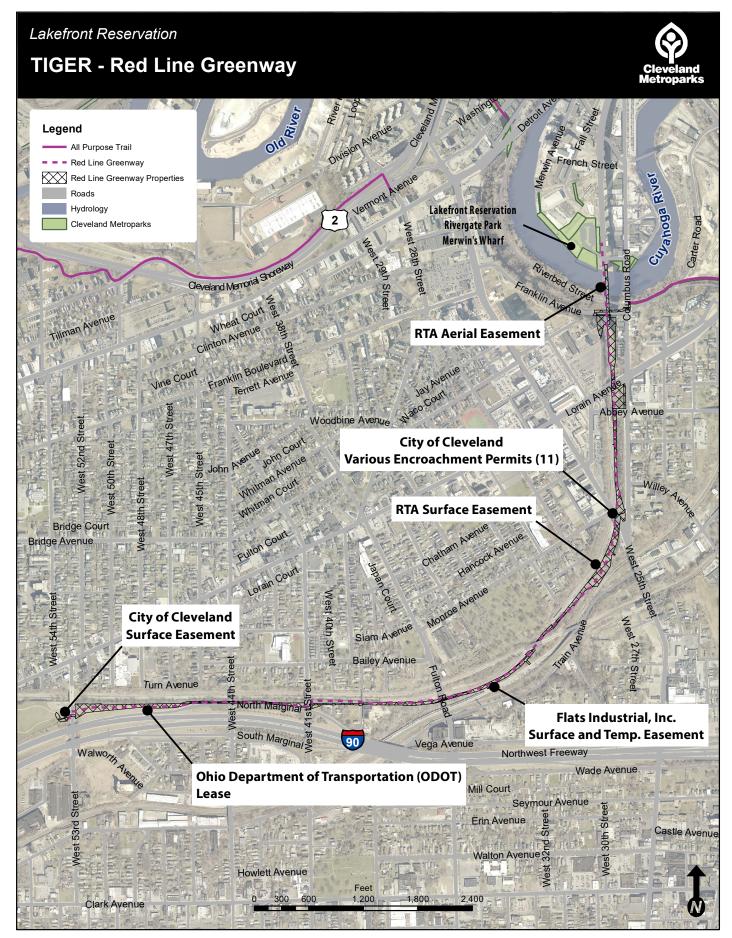
^{**} Price to be quoted based on number of attendees and or square footage utilized, as well as additional needs such as fencing, portable restrooms, refuse, operations, marketing and ranger staff support, food and beverage. Price ranges from \$100-\$50,000.

CLEVELAND METROPARKS

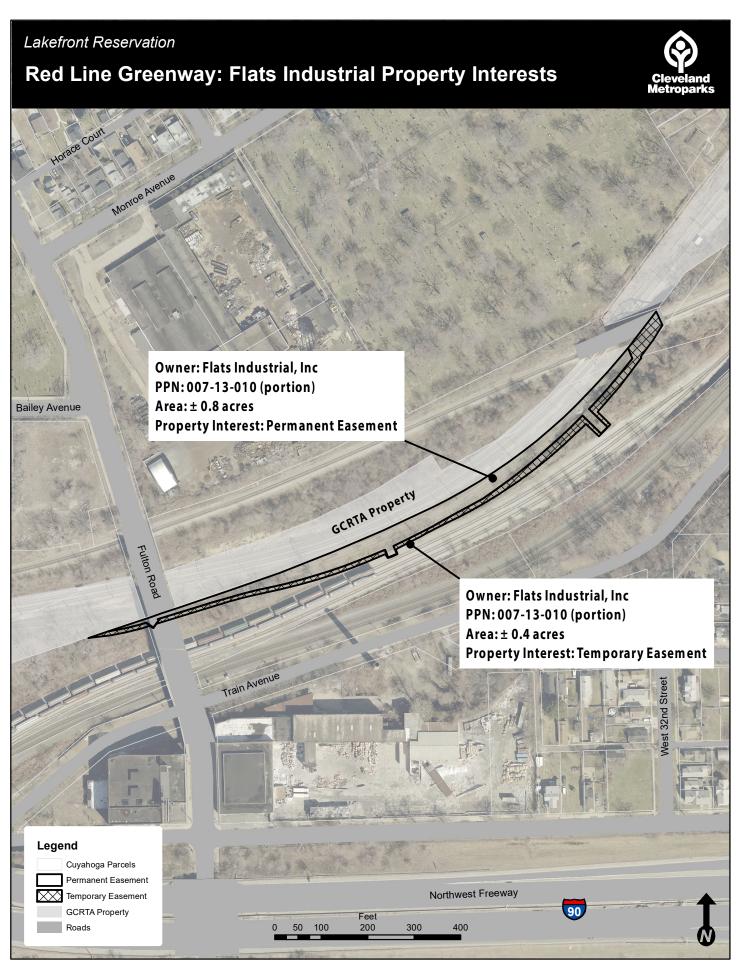
Appropriations 2018 - Legend - Amendment #9

CAPITAL **CAPITAL LABOR** \$ (190,000) Transfer of appropriations from Capital Contracts (various projects) to Capital Material for LakeLink Connector project Net budget effect is zero. \$ (190,000) Total increase (decrease) to Capital Labor **CAPITAL MATERIALS** <u>572</u> \$ (438,361) Transfer of appropriations from Capital Contracts (various projects) to Capital Material for LakeLink Connector project Net budget effect is zero. \$ (438,361) Total increase (decrease) to Capital Materials **573 CAPITAL CONTRACTS** \$ 438,361 Transfer of appropriations from Capital Contracts (various projects) to Capital Material for LakeLink Connector project Net budget effect is zero. \$ 438,361 Total increase (decrease) to Capital Contracts **574 CAPITAL EQUIPMENT** (1,000) Transfer of appropriations from Capital Equipment to Cell Phone Expense for a needed phone upgrade Net budget effect is zero. 6,500 Transfer of appropriations from Minor Computer Equipment to Capital Equipment for capitalizable items. \$ Net budget effect is zero. 6,125 Transfer of appropriations from Vehicle Repairs, Repair Service, etc. to Misc. Capital Equip. for excavator bucket \$ Net budget effect is zero. 2,300 Transfer of appropriations from First Aid Supplies & Uniforms to Capital Equipment for confined space multi-gas monitor \$ Net budget effect is zero. \$ 5,367 Transfer of appropriations from various Repairs & Maintenance accounts to Capital Equipment for Brookside salt spreader Net budget effect is zero. \$ 8,000 Transfer of appropriations from Electricity & Gas to Capital Equipment for an 80" CAT skid loader and snow plow Net budget effect is zero. 27,292 Total increase (decrease) to Capital Equipment 576 **LAND** Increase in appropriations for 2018 land acquisition due to additional opportunities. Appropriation increase is requested. - Total increase (decrease) to Land \$ (162,708) TOTAL INCREASE (DECREASE) TO CAPITAL \$ 159,655 GRAND TOTAL - INCREASE (DECREASE) FOR AMENDMENT

Brecksville Reservation **City of North Royalton & Rodriguez Properties** Owner: City of North Royalton PPN: 487-01-001 Road Area: ± 14.8 Acres North Gateway Owner: Romeo C. Rodriguez PPN: 487-03-019 Area: ± 3.1 Acres Akins Parkway **Cleveland Metroparks Brecksville Reservation** Lindberg Cleveland Metroparks City of North Royalton ■ Rodriguez Property **Facility Footprints** Hydrology All Purpose Trail 250 500 1,000 1,500 Hiking Trail



G:\StrategicInitiatives\ISmith\Projects\TIGER Acquisitions\LK - RLG RTA 01-17\RLG 12-18.mxd | Map Made: 01/03/2017 ids



AN EMERGENCY RESOLUTION DECLARING THE NECESSITY AND INTENT OF THE BOARD OF PARK COMISSIONERS OF THE CLEVELAND METROPOLITAN PARK DISTRICT TO APPROPRIATE AN EASEMENT IN CERTAIN REAL PROPERTY PURSUANT TO OHIO REVISED CODE SECTION 1545.11

WHEREAS, Ohio Revised Code Section 1545.11 authorizes the Board of Park Commissioners of the Cleveland Metropolitan Park District (the "Board") to acquire lands for the conservation of natural resources of the state and to those ends may create parkways and develop trails as the Board deems conducive to the general welfare;

WHEREAS, the duly authorized representatives of the Board have made several attempts over the course of many months to discuss the potential acquisition of the property interests with the owner of the property, but such attempts have not been responded to in a meaningful way by the property owner (who is located out of state);

WHEREAS, the duly authorized representatives of the Board have sent the Notice of Intent to Acquire and Good Faith Offer to the owner of the property as required under Ohio Revised Code Sections 163.04 and 163.041 on November 30, 2018 (and was received by the owner of the property on December 4, 2018);

WHEREAS, the Board is nearing the deadline to acquire the particular property interests at issue necessary to complete the Redline Greenway Project (the "Project") which is a part of the Transportation Investment Generating Economic Recovery Re-Connecting Cleveland Project ("TIGER Project"); and

WHEREAS, the property interests are required to complete the Project and to become eligible for reimbursement under the TIGER Project.

NOW THEREFORE, BE IT RESOLVED by the Board of Park Commissioners of the Cleveland Metropolitan Park District:

SECTION 1. That the Board considers it necessary and declares its intention to appropriate a permanent easement and a temporary easement in and to the premises described and depicted in **Exhibit A** (the "Property") for the public purpose of conserving the natural resources of the state and to those ends to create parkways and develop trails as the Board deems conducive to the general welfare.

SECTION 2. That the Board has informed the property owner of its intent to acquire the easement interests in the Property necessary for the completion of the Project, made a good faith offer to acquire those interests based on the fair market value of those interests, and has been unable to reach an agreement with the property owner.

SECTION 3. That the Board finds and determines that all formal actions of the Board concerning to and relating to the passage of this Resolution were taken in an open meeting of the Board in compliance with applicable law.

SECTION 4. That this Resolution is declared to be an emergency measure necessary for the immediate preservation of the natural resources of the state and to those ends to create parkways and develop trails as the Board deems conducive to the general welfare, and for the further reason that it is immediately necessary to initiate the proceedings for acquisition of the aforesaid permanent easement and temporary easement over the Property to preserve and conserve the natural resources of the state and to those ends to create parkways and develop trails as the Board deems conducive to the general welfare.

WHEREFORE, this Resolution shall be in full force and effect immediately upon its passage and approval by the Board of Park Commissioners of the Cleveland Metropolitan Park District.

Dan T. Moore, President
Board of Park Commissioners

Bruce G. Rinker, Vice-President
Board of Park Commissioners

Debra K. Berry, Vice-President Board of Park Commissioners

CERTIFICATE OF RECORDING OFFICER

I, the undersigned, herby certify that the foregoing is a true and correct copy of the resolution adopted by Cleveland Metroparks on the 20th day of December 2018, and that I am duly authorized to execute this certificate.

Brian M. Zimmerman
Chief Executive Officer

EXHIBIT ALegal Description of Permanent Easement

Flats Industrial, Inc. Permanent Easement

Situated in the City of Cleveland, County of Cuyahoga and State of Ohio, and known as being part of Original Brooklyn Township Lot Nos. 53 and 68, also being known as part of Parcel No. 4 of land described in AFN 199907070896, being the lands of Flats Industrial, Inc., fka Flats Industrial Railroad Company, and further described as follows:

Commencing at the most southerly corner of said Parcel No. 4; Thence northerly and easterly along the northerly line of said Parcel No. 4, the following ten courses:

North 01° 39' 22" West, 62.73 feet;

425.54 feet along the arc of a curve to the left, said arc having a radius of 1,860.08 feet, central angle 13° 06' 28", chord bearing North 79° 41' 44" East, 424.61 feet;

408.38 feet along the arc of a curve to the left, said arc having a radius of 1,865.68 feet, central angle 12° 32' 30", chord bearing North 65° 21' 09" East, 407.57 feet;

North 59° 04' 54" East, 22.83 feet;

North 62° 10' 32" East, 67.11 feet;

North 58° 59' 38" East, 322.82 feet;

North 30° 14' 32" West, 30.62 feet;

North 48° 40' 05" East, 535.76 feet;

268.15 feet along the arc of a curve to the right, said arc having a radius of 2,085.03 feet, central angle 07° 22' 08", chord bearing North 53° 47' 52" East, 267.97 feet;

North 71° 25' 15" East, 479.35 feet to the Point of Beginning;

Thence, continuing along the northerly line of said Parcel No. 4 the following five courses:

- 1) North 71° 25' 15" East, 271.87 feet;
- 2) Thence 477.46 feet along the arc of a curve to the left, said arc having radius of 3,661.58 feet, central angle 07° 28' 16", chord bearing North 67° 41' 07" East, 477.12 feet;
- 3) Thence 380.18 feet along the arc of a curve to the left, said arc having a radius of 1,159.04 feet, central angle 18° 47' 38", chord bearing North 54° 33' 10" East, 378.48 feet;
- 4) Thence 148.54 feet along the arc of a curve to the left, said arc having a radius of 1,550.52 feet, central angle 05° 29' 20", chord bearing North 42° 24' 41" East, 148.48 feet;
- 5) Thence 16.66 feet along the arc of a curve to the left, said arc having a radius of 1,550.52 feet, central angle 0° 36' 56", chord bearing North 39° 21' 33" East, 16.66 feet;
- 6) Thence South 22° 59' 50" East, 25.12 feet;
- 7) Thence 143.03 feet along the arc of a curve to the right, said arc having a radius of 1,568.93 feet, central angle 05° 13' 24", chord bearing South 40° 51' 07" West, 142.98 feet;
- 8) Thence South 45° 58' 14" East, 55.72 feet;
- 9) Thence South 44° 01' 46" West, 20.00 feet;
- 10) Thence North 45° 58' 14" West, 55.75 feet;

Flats Industrial, Inc. Permanent Easement

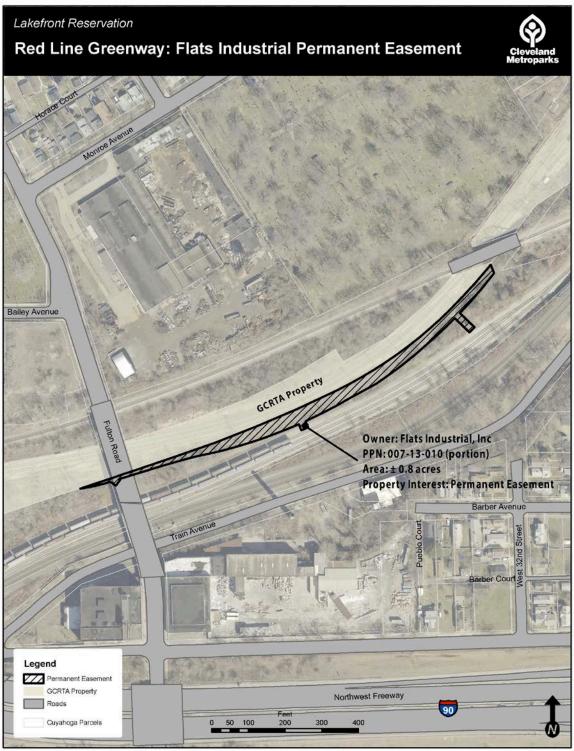
- 11) Thence 279.31 feet along the arc of a curve to the right, said arc having a radius of 1,397.58 feet, central angle 11° 27' 02", chord bearing South 50° 13' 57" West, 278.84 feet;
- 12) Thence 181.64 feet along the arc of a curve to the right, said arc having a radius of 3,890.60 feet, central angle 02° 40' 30", chord bearing South 61° 32' 57" West, 181.63 feet;
- 13) Thence South 64° 38' 24" West, 36.17 feet;
- 14) Thence South 22° 24' 36" East, 18.50 feet;
- 15) Thence South 67° 35' 24" West, 20.00 feet;
- 16) Thence North 22° 24' 36" West, 17.89 feet;
- 17) Thence 291.70 feet along the arc of a curve to the right, said arc having a radius of 1,350.39 feet, central angle 12° 22' 35", chord bearing South 72° 29' 36" West, 291.13 feet;
- 18) Thence South 76° 28' 20" West, 29.92 feet;
- 19) Thence South 74° 19' 44" West, 43.70 feet;
- 20) Thence South 73° 00' 01" West, 147.15 feet;
- 21) Thence South 53° 13' 41" East, 3.46 feet;
- 22) Thence South 36° 45' 48" West, 20.00 feet;
- 23) Thence North 53° 14' 07" West, 18.12 feet;
- 24) Thence South 73° 26' 46" West, 18.18 feet;
- 25) Thence South 75° 53' 42" West, 27.97 feet;
- 26) Thence South 79° 34' 44" West, 38.37 feet to the Point of Beginning and containing 35,366 square feet (0.8119 acres).

This description was prepared by Jarrod R. Schnell, PS#8623, for Cleveland Metroparks based on a boundary survey by Frank M. Cirnski, PS# 5714, for Flats Industrial Railroad Company, dated December, 1998, and a boundary survey by Louise A. Veverka, PS# 7513, for Greater Cleveland Regional Transit Authority, dated February 26, 2015. The bearings are based on said Veverka boundary survey. References to recorded deeds are those of the Cuyahoga County Recorder's Office.

Jarrod R. Schnell P.S. # 8623 Cleveland Metroparks



Depiction of Permanent Easement



G:\StrategicInitiatives\ISmith\Projects\TIGER Acquisitions\LK - RLG RTA 01-17\RLG Flats Permanent Easement 09-18.mxd | Map Made: 09/26/2018 ids

Legal Description of Temporary Easement

Flats Industrial, Inc. Temporary Easement

Situated in the City of Cleveland, County of Cuyahoga and State of Ohio, and known as being part of Original Brooklyn Township Lot Nos. 53 and 68, also being known as part of Parcel No. 4 of land described in AFN 199907070896, being the lands of Flats Industrial, Inc., fka Flats Industrial Railroad Company, and further described as follows:

Commencing at the most southerly corner of said Parcel No. 4; Thence northerly and easterly along the northerly line of said Parcel No. 4, the following ten courses:

North 01° 39' 22" West, 62.73 feet;

425.54 feet along the arc of a curve to the left, said arc having a radius of 1,860.08 feet, central angle 13° 06' 28", chord bearing North 79° 41' 44" East, 424.61 feet;

408.38 feet along the arc of a curve to the left, said arc having a radius of 1,865.68 feet, central angle 12° 32' 30", chord bearing North 65° 21' 09" East, 407.57 feet;

North 59° 04' 54" East, 22.83 feet;

North 62° 10' 32" East, 67.11 feet;

North 58° 59' 38" East, 322.82 feet;

North 30° 14' 32" West, 30.62 feet;

North 48° 40' 05" East, 535.76 feet;

268.15 feet along the arc of a curve to the right, said arc having a radius of 2,085.03 feet, central angle 07° 22' 08", chord bearing North 53° 47' 52" East, 267.97 feet;

North 71° 25' 15" East, 433.86 feet to the Point of Beginning;

- 1) Thence North 71° 25' 15" East, 45.49 feet along the northerly line of said Parcel No. 4;
- 2) Thence North 79° 34' 44" East, 38.37 feet;
- 3) Thence North 75° 53' 42" East, 27.97 feet;
- 4) Thence North 73° 26' 46" East, 18.18 feet;
- 5) Thence South 53° 14' 07" East, 18.12 feet;
- 6) Thence North 36° 45' 48" East, 20.00 feet;
- 7) Thence North 53° 13' 41" West, 3.46 feet;
- 8) Thence North 73° 00' 01" East, 147.15 feet;
- 9) Thence North 74° 19' 44" East, 43.70 feet;
- 10) Thence North 76° 28' 20" East, 29.92 feet;
- 11) Thence 291.70 feet along the arc of a curve to the left, said arc having a radius of 1,350.39 feet, central angle 12° 22' 35", chord bearing North 72° 29' 36" East, 291.13 feet;
- 12) Thence South 22° 24' 36" East, 17.89 feet;
- 13) Thence North 67° 35' 24" East, 20.00 feet;
- 14) Thence North 22° 24' 36" West, 18.50 feet;
- 15) Thence North 64° 38' 24" East, 36.17 feet;

Flats Industrial, Inc. Temporary Easement

- 16) Thence 181.64 feet along the arc of a curve to the left, said arc having a radius of 3,890.60 feet, central angle 02° 40' 30", chord bearing North 61° 32' 57" East, 181.63 feet;
- 17) Thence 279.31 feet along the arc of a curve to the left, said arc having a radius of 1,397.58 feet, central angle 11° 27' 02", chord bearing North 50° 13' 57" East, 278.84 feet;
- 18) Thence South 45° 58' 14" East, 55.75 feet;
- 19) Thence North 44° 01' 46" East, 20.00 feet;
- 20) Thence North 45° 58' 14" West, 55.72 feet;
- 21) Thence 143.03 feet along the arc of a curve to the left, said arc having a radius of 1,568.93 feet, central angle 05° 13' 24", chord bearing North 40° 51' 07" East, 142.98 feet;
- 22) Thence North 22° 59' 50" West, 25.12 feet;
- 23) Thence 36.80 feet along the arc of a curve to the left, said arc having a radius of 1,550.53 feet, central angle 01° 21' 36", chord bearing North 38° 22' 17" East, 36.80 feet;
- 24) Thence North 37° 39' 35" East, 62.71 feet;
- 25) Thence South 24° 05' 29" East, 32.27 feet;
- 26) Thence South 31° 32' 02" West, 37.02 feet;
- 27) Thence South 36° 54' 20" West, 45.74 feet to a northerly corner of said Parcel No. 4;
- 28) Thence South 23° 35' 09" East, 3.72 feet along a northerly line of said Parcel No. 4;
- 29) Thence 149.08 feet along the arc of a curve to the right, said arc having a radius of 1,227.03 feet, central angle 06° 57' 41", chord bearing South 39° 20' 14" West, 148.99 feet;
- 30) Thence South 45° 56' 18" East, 40.10 feet;
- 31) Thence South 44° 01' 46" West, 35.86 feet;
- 32) Thence North 46° 08' 42" West, 40.14 feet;
- 33) Thence South 46° 50' 40" West, 68.01 feet;
- 34) Thence 298.43 feet along the arc of a curve to the right, said arc having a radius of 1,020.13 feet, central angle 16° 45' 40", chord bearing South 56° 14' 19" West, 297.36 feet;
- 35) Thence South 62° 32' 11" West, 119.96 feet;
- 36) Thence South 22° 24' 36" East, 12.15 feet;
- 37) Thence South 67° 35' 24" West, 36.00 feet;
- 38) Thence North 22° 24' 36" West, 10.68 feet;
- 39) Thence 271.20 feet along the arc of a curve to the right, said arc having a radius of 1,238.74 feet, central angle 12° 32′ 38″, chord bearing South 72° 24′ 27″ West, 270.66 feet;
- 40) Thence 75.34 feet along the arc of a curve to the left, said arc having a radius of 975.00 feet, central angle 04° 25' 37", chord bearing South 75° 57' 32" West, 75.32 feet;
- 41) Thence South 73° 01' 30" West, 151.77 feet;
- 42) Thence South 36° 45' 48" West, 28.39 feet;
- 43) Thence North 53° 14' 07" West, 20.74 feet;
- 44) Thence 94.45 feet along the arc of a curve to the right, said arc having a radius of 534.01 feet, central angle 10° 08' 01", chord bearing South 77° 53' 28" West, 94.32 feet;

Flats Industrial, Inc. Temporary Easement

45) Thence South 83° 00' 00" West, 32.95 feet to the Point of Beginning and containing 18,692 square feet (0.4291 acres).

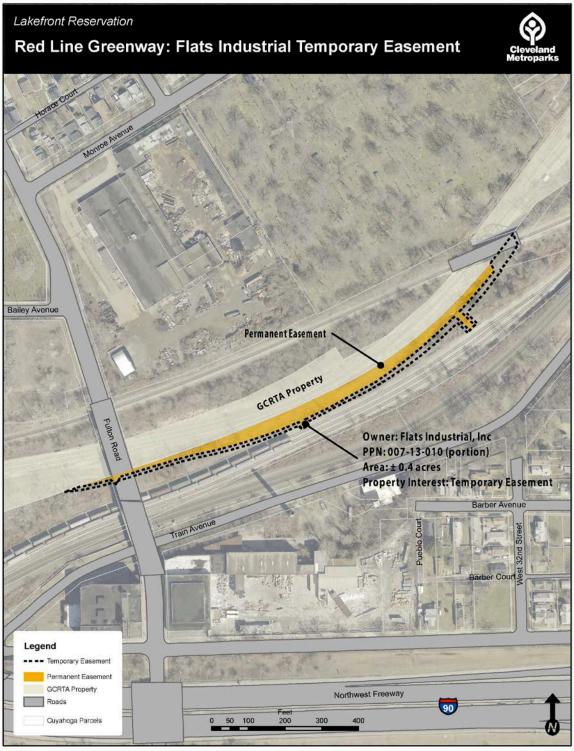
This description was prepared by Jarrod R. Schnell, PS#8623, for Cleveland Metroparks based on a boundary survey by Frank M. Cirnski, PS# 5714, for Flats Industrial Railroad Company, dated December, 1998, and a boundary survey by Louise A. Veverka, PS# 7513, for Greater Cleveland Regional Transit Authority, dated February 26, 2015. The bearings are based on said Veverka boundary survey. References to recorded deeds are those of the Cuyahoga County Recorder's Office.

arrod R. Schnell P.S. # 8623

Jarrod R. Schnell P Cleveland Metroparks



Depiction of Temporary Easement



G:\StrategicInitiatives\ISmith\Projects\TIGER Acquisitions\LK - RLG RTA 01-17\RLG Flats Temporary Easement 09-18.mxd | Map Made: 09/26/2018 ids

Resolution of Authorization Coastal Management Assistance Grant December 20, 2018

WHEREAS, the State of Ohio through the Ohio Department of Natural Resources Office of Coastal Management, administers financial assistance through the federal Coastal Management Assistance Grant Program, and

WHEREAS, Cleveland Metroparks desires financial assistance under the Coastal Management Assistance Grant Program,

WHEREAS, Cleveland Metroparks desires to complete coastal planning activities for bluff stabilization and improved beach access in Huntington Reservation, Cuyahoga County, Ohio, and

NOW, THEREFORE, be it resolved by the Board of Park Commissioners of the Cleveland Metropolitan Park District:

That the Board of Park Commissioners of the Cleveland Metropolitan Park District approves filing this application for financial assistance.

That Brian M. Zimmerman is hereby authorized and directed to execute and file an application with the Ohio Department of Natural Resources and to provide all information and documentation required to become eligible for possible funding assistance.

That the Board of Park Commissioners of the Cleveland Metropolitan Park District does agree to obligate the funds required to satisfactorily complete the proposed project and become eligible for reimbursement under the terms of the Coastal Management Assistance Grant Program.

Dan T. Moore, President Board of Park Commissioners

CERTIFICATE OF RECORDING OFFICER

I the undersigned, herby certify that the foregoing is a true and correct copy of the resolution adopted by Cleveland Metroparks on the 20th day of December 2018, and that I am duly authorized to execute this certificate.

Brian M. Zimmerman Chief Executive Officer DECEMBER 20, 2018 87923-88192

RESOLUTION NO. 18-12-170

The following vouchers have been reviewed as to legality of expenditure and conformity with the Ohio Revised Code.

Attest:	
	Chief Financial Officer

BE IT RESOLVED, that the payment of the following items, which may include Then and Now Certificates, are ratified by the Board of Park Commissioners. All expenditures have been reviewed and approved for payment by the Chief Financial Officer and Chief Executive Officer in accordance with the by-laws of the Board of Park Commissioners.

Checks dated November 9, 2018 in the amount of \$384,362.25

Checks dated November 16, 2018 in the amount of \$892,692.09

Checks dated November 21, 2018 in the amount of \$314,744.23

Checks dated November 30, 2018 in the amount of \$1,768,011.27

Checks dated December 7, 2018 in the amount of \$832,851.53

Net Payroll dated October 14, 2018 to October 27, 2018 in the amount of \$1,214,716.43

Withholding Taxes in the amount of \$279,739.33

Net Payroll dated October 28, 2018 to November 10, 2018 in the amount of \$1,172,369.54

Withholding Taxes in the amount of \$269,895.48

Net Payroll dated November 11, 2018 to November 24, 2018 in the amount of \$1,245,782.02

Withholding Taxes in the amount of \$303,600.93

Bank Fees/ADP Fees in the amount of \$44,683.36

ACH Debits (First Energy; Sales Tax) in the amount of \$408,280.59

Visa/Travel Purchasing Card dated November 4, 2018 to December 1, 2018 in the amount of \$372,386.29

Total amount: \$9,504.115.34 PASSED: December 20, 2018

Attest:			
_			

President of The Board of Park Commissioners

Chief Executive Officer

RECOMMENDED ACTION:

That the Board of Park Commissioners approves Resolution No. 18-12-170 listed above.

DECEMBER 20, 2018 87923-88192

RESOLUTION NO. 18-12-170

The following vouchers have been reviewed as to legality of expenditure and conformity with the Ohio Revised Code.

Attest:	
	Chief Financial Officer

BE IT RESOLVED, that the payment of the following items, which may include Then and Now Certificates, are ratified by the Board of Park Commissioners. All expenditures have been reviewed and approved for payment by the Chief Financial Officer and Chief Executive Officer in accordance with the by-laws of the Board of Park Commissioners.

Checks dated November 9, 2018 in the amount of \$384,362.25

Checks dated November 16, 2018 in the amount of \$892,692.09

Checks dated November 21, 2018 in the amount of \$314,744.23

Checks dated November 30, 2018 in the amount of \$1,768,011.27

Checks dated December 7, 2018 in the amount of \$832,851.53

Net Payroll dated October 14, 2018 to October 27, 2018 in the amount of \$1,214,716.43

Withholding Taxes in the amount of \$279,739.33

Net Payroll dated October 28, 2018 to November 10, 2018 in the amount of \$1,172,369.54

Withholding Taxes in the amount of \$269,895.48

Net Payroll dated November 11, 2018 to November 24, 2018 in the amount of \$1,245,782.02

Withholding Taxes in the amount of \$303,600.93

Bank Fees/ADP Fees in the amount of \$44,683.36

ACH Debits (First Energy; Sales Tax) in the amount of \$408,280.59

Visa/Travel Purchasing Card dated November 4, 2018 to December 1, 2018 in the amount of \$372,386.29

Total amount: \$9,504.115.34 PASSED: December 20, 2018

Attest:			
_			

President of The Board of Park Commissioners

Chief Executive Officer

RECOMMENDED ACTION:

That the Board of Park Commissioners approves Resolution No. 18-12-170 listed above.

Cleveland Metroparks Financial Performance 12/31/2018

	2017 YTD Actual	2017 Annual Budget	2017 YTD % of Budget Used	2018 YTD Actual	2018 Annual Budget	2018 Remaining Budget	2018 YTD % of Budget Used
Revenues:							
Property Tax	74,699,735	74,233,000	100.6%	75,726,605	75,283,000	(443,605)	100.6%
Local Gov't, Donations, Gifts, Grants	11,678,821	24,589,603	47.5%	13,441,503	24,767,130	11,325,627	54.3%
Interest Income	255,333	225,000	113.5%	470,603	225,000	(245,603)	209.2%
Charges for Services	26,701,347	27,330,411	97.7%	27,754,498	28,213,684	459,186	98.4%
Damages and Fines	80,287	140,192	57.3%	89,834	93,768	3,934	95.8%
Self-Funded	7,990,327	8,681,000	92.0%	8,913,459	9,286,027	372,568	96.0%
Total Revenues	121,405,850	135,199,206	89.8%	126,396,502	137,868,609	11,472,107	91.7%
Operating Expenditures:							
Salaries and Benefits	64,385,776	65,695,610	98.0%	66,317,160	67,805,201	1,488,041	97.8%
Contractual Services	3,993,426	5,163,639	77.3%	3,979,540	6,218,499	2,238,959	64.0%
Operations	21,145,966	25,899,670	81.6%	22,090,915	26,611,073	4,520,158	83.0%
Self-Funded	6,714,616	8,811,454	76.2%	7,257,148	9,387,659	2,130,511	77.3%
Operating Expenditures	96,239,784	105,570,373	91.2%	99,644,763	110,022,432	10,377,669	90.6%
Operating Results - Surplus/(Subsidy)	25,166,066	29,628,833	84.9%	26,751,739	27,846,177	1,094,438	96.1%
Capital Expenditures:							
Capital Project Labor	874,568	876,945	99.7%	863,362	885,000	21,638	97.6%
Construction Material	3,131,790	6,823,381	45.9%	2,589,431	5,269,165	2,679,734	49.1%
Construction Contracts	16,612,415	36,795,011	45.1%	18,233,024	36,347,011	18,113,987	50.2%
Construction Equipment	2,218,942	2,767,725	80.2%	2,697,173	3,235,864	538,691	83.4%
Animal Acquisition	52,495	88,467	59.3%	44,426	77,100	32,674	57.6%
Land Acquisition	1,830,537	1,982,543	92.3%	4,524,549	4,597,463	72,914	98.4%
Capital Expenditures	24,720,747	49,334,072	50.1%	28,951,965	50,411,603	21,459,638	57.4%

Cleveland Metroparks Golf Operations 12/31/2018

	2017 YTD Actual	2017 Annual Budget	2017 YTD % of Budget Used	2018 YTD Actual	2018 Annual Budget	2018 Remaining Budget	2018 YTD % of Budget Used
Operating Revenues:							
Driving Range/Practice Tee	336,452	304,786	110.4%	305,742	334,800	29,058	91.3%
Equipment Rentals	967,939	1,476,430	65.6%	1,204,279	1,533,158	328,879	78.5%
Food Service	815,789	751,000	108.6%	914,047	932,550	18,503	98.0%
Greens Fees	3,439,852	3,330,279	103.3%	3,066,478	3,285,241	218,763	93.3%
Merchandise Sales	369,358	382,285	96.6%	367,086	370,500	3,414	99.1%
Professional Services	134,766	128,102	105.2%	133,855	118,423	(15,432)	113.0%
Other Golf Revenue	(70,976)	421,554	-16.8%	340,362	306,430	(33,932)	111.1%
Total Revenues	5,993,179	6,794,436	88.2%	6,331,849	6,881,102	549,253	92.0%
Operating Expenditures:							
Salaries and Benefits	3,828,947	3,936,501	97.3%	3,890,038	4,229,289	339,251	92.0%
Contractual Services	33,202	61,709	53.8%	30,894	57,851	26,957	53.4%
Operations	2,028,025	2,715,799	74.7%	2,323,616	2,836,261	512,645	81.9%
Utilities	457,696	517,542	88.4%	426,689	551,089	124,400	77.4%
Operating Expenses	1,570,329	2,198,257	71.4%	1,896,927	2,285,172	388,245	83.0%
Total Operating Expenditures	5,890,174	6,714,009	87.7%	6,244,548	7,123,401	878,853	87.7%
Operating Results - Surplus/(Subsidy)	103,005	80,427	28.1%	87,301	(242,299)	(329,600)	36.0%
Capital Expenditures:							
Capital Labor	332,019	_	0.0%	270,539	285,000	14,461	94.9%
Construction Material	227,602	952,400	23.9%	296,520	544,249	247,729	54.5%
Construction Contracts	368,753	1,486,677	24.8%	1,078,819	1,265,750	186,931	85.2%
Construction Equipment	635,779	697,663	91.1%	665,570	697,900	32,330	95.4%
Total Capital Expenditures	1,564,153	3,136,740	49.9%	2,311,448	2,792,899	481,451	82.8%
Net Surplus/(Subsidy)	(1,461,148)	(3,056,313)	47.8%	(2,224,147)	(3,035,198)	(811,051)	73.3%

Cleveland Metroparks
Golf Operations by Location
12/31/2018

	Big Me	t (18)	Little IV	let (9)	Mastick V	Woods (9)	Manak	tiki (18)	Sleepy Ho	llow (18)
	2017	2018	2017	2018	2017	2018	2017	2018	2017	2018
Operating Revenues:										
Driving Range/Practice Tee	-	-	-	-	-	-	2,339	1,802	112,831	94,710
Equipment Rentals	161,112	181,472	57,366	59,661	36,729	34,965	195,260	251,975	243,147	260,508
Food Service	170,896	193,127	28,586	30,097	16,771	16,889	130,220	124,764	264,747	306,391
Greens Fees	632,585	576,690	189,847	154,786	156,406	134,544	623,789	570,580	745,688	626,588
Merchandise Sales	66,508	72,364	19,453	16,617	12,658	11,817	53,517	60,722	106,569	93,810
Professional Services	510	(145)	-	-	6,400	6,545	4,990	8,885	29,113	14,549
Other Golf Revenue	(22,045)	59,075.48	(4,037)	11,549	9,121	10,274	(8,741)	34,575	(76,861)	28,179
Operating Revenues	1,009,566	1,082,583	291,215	272,709	238,085	215,034	1,001,374	1,053,303	1,425,234	1,424,735
Operating Expenditures:										
Salaries and Benefits	624,971	577,324	162,331	167,666	151,525	134,747	557,754	553,829	653,967	750,598
Contractual Services	6,244	6,386	2,460	1,546	684	1,081	5,201	1,436	11,047	12,641
Operations	324,910	376,419	96,670	102,187	90,951	111,883	260,643	292,171	544,341	552,752
Utilities	50,220	45,218	29,831	22,121	39,251	45,604	79,540	70,290	126,030	108,110
Operating Expenses	274,690	331,201	66,839	80,066	51,700	66,279	181,103	221,881	418,311	444,642
Operating Expenditures	956,125	960,129	261,461	271,399	243,160	247,711	823,598	847,436	1,209,355	1,315,991
Operating Surplus/(Subsidy)	53,441	122,454	29,754	1,310	(5,075)	(32,677)	177,776	205,867	215,879	108,744
Capital Expenditures:										
In-House Capital Labor	-	-	-	-	1,226	-	-	2,930	67,642	2,125
Capital Material	123	13,961	-	-	-	-	14,271	38,317	8,014	51,817
Capital Contracts	-	18,072	-	-	-	-	59,616	14,582	6,608	-
Capital Equipment	100,001	-	-	-	-	-	389,026	31,331	44,250	316,875
Capital Expenditures	100,124	32,033	- '	- '	1,226	- '	462,913	87,160	126,513	370,817
Net Surplus/(Subsidy)	(46,683)	90,421	29,754	1,310	(6,301)	(32,677)	(285,137)	118,707	89,365	(262,073)
-										
[Shawnee	Hills (27)	Washingto	n Park (9)	Senec	ca (27)	Golf A	Admin	Tot	al
	Shawnee 2017	Hills (27) 2018	Washingto 2017	n Park (9) 2018	Senec	ca (27) 2018	Golf /	Admin 2018	Tot 2017	al 2018
Operating Revenues:			-							I
Operating Revenues: Driving Range/Practice Tee			-							I
	2017	2018	2017	2018	2017	2018			2017	2018
Driving Range/Practice Tee	2017 75,341	70,328	138,286	2018 132,039	2017 7,655	2018 6,864			2017 336,452	2018 305,742
Driving Range/Practice Tee Equipment Rentals	75,341 130,621	70,328 236,868	2017 138,286 18,791	2018 132,039 19,075	7,655 124,915	2018 6,864 159,754			336,452 967,939	305,742 1,204,279
Driving Range/Practice Tee Equipment Rentals Food Service	75,341 130,621 104,588	70,328 236,868 106,983	2017 138,286 18,791 17,471	2018 132,039 19,075 17,853	7,655 124,915 82,509	6,864 159,754 117,943	2017		336,452 967,939 815,789	305,742 1,204,279 914,047
Driving Range/Practice Tee Equipment Rentals Food Service Greens Fees	75,341 130,621 104,588 569,621	70,328 236,868 106,983 485,495	138,286 18,791 17,471 90,633 17,558 35,325	2018 132,039 19,075 17,853 72,789	7,655 124,915 82,509 425,901 30,553 38,187	6,864 159,754 117,943 445,007 40,038 45,848	2017 - - - 5,381 15,792 -	2018 - - - - - -	336,452 967,939 815,789 3,439,852 369,358 134,766	305,742 1,204,279 914,047 3,066,478 367,086 133,855
Driving Range/Practice Tee Equipment Rentals Food Service Greens Fees Merchandise Sales	75,341 130,621 104,588 569,621 46,750 20,241 (35,689)	70,328 236,868 106,983 485,495 53,123 16,044 40,125.45	138,286 18,791 17,471 90,633 17,558 35,325 74,056	132,039 19,075 17,853 72,789 18,595 42,130 82,642	7,655 124,915 82,509 425,901 30,553 38,187 (29,733)	6,864 159,754 117,943 445,007 40,038 45,848 36,021.97	2017 - - - 5,381 15,792 - 22,954	2018 - - - - - - - 37,921	336,452 967,939 815,789 3,439,852 369,358 134,766 (70,976)	305,742 1,204,279 914,047 3,066,478 367,086 133,855 340,362
Driving Range/Practice Tee Equipment Rentals Food Service Greens Fees Merchandise Sales Professional Services Other Golf Revenue Operating Revenues	75,341 130,621 104,588 569,621 46,750 20,241	70,328 236,868 106,983 485,495 53,123 16,044	138,286 18,791 17,471 90,633 17,558 35,325	2018 132,039 19,075 17,853 72,789 18,595 42,130	7,655 124,915 82,509 425,901 30,553 38,187	6,864 159,754 117,943 445,007 40,038 45,848	2017 - - - 5,381 15,792 -	2018 - - - - - -	336,452 967,939 815,789 3,439,852 369,358 134,766	305,742 1,204,279 914,047 3,066,478 367,086 133,855
Driving Range/Practice Tee Equipment Rentals Food Service Greens Fees Merchandise Sales Professional Services Other Golf Revenue Operating Revenues Operating Expenditures:	75,341 130,621 104,588 569,621 46,750 20,241 (35,689) 911,473	70,328 236,868 106,983 485,495 53,123 16,044 40,125.45 1,008,966	138,286 18,791 17,471 90,633 17,558 35,325 74,056 392,119	2018 132,039 19,075 17,853 72,789 18,595 42,130 82,642 385,124	7,655 124,915 82,509 425,901 30,553 38,187 (29,733) 679,987	6,864 159,754 117,943 445,007 40,038 45,848 36,021.97 851,476	2017	2018 	336,452 967,939 815,789 3,439,852 369,358 134,766 (70,976) 5,993,179	305,742 1,204,279 914,047 3,066,478 367,086 133,855 340,362 6,331,849
Driving Range/Practice Tee Equipment Rentals Food Service Greens Fees Merchandise Sales Professional Services Other Golf Revenue Operating Revenues	75,341 130,621 104,588 569,621 46,750 20,241 (35,689)	70,328 236,868 106,983 485,495 53,123 16,044 40,125.45	138,286 18,791 17,471 90,633 17,558 35,325 74,056	132,039 19,075 17,853 72,789 18,595 42,130 82,642	7,655 124,915 82,509 425,901 30,553 38,187 (29,733)	6,864 159,754 117,943 445,007 40,038 45,848 36,021.97	2017 - - - 5,381 15,792 - 22,954	2018 - - - - - - - 37,921	336,452 967,939 815,789 3,439,852 369,358 134,766 (70,976)	305,742 1,204,279 914,047 3,066,478 367,086 133,855 340,362
Driving Range/Practice Tee Equipment Rentals Food Service Greens Fees Merchandise Sales Professional Services Other Golf Revenue Operating Revenues Operating Expenditures:	75,341 130,621 104,588 569,621 46,750 20,241 (35,689) 911,473	70,328 236,868 106,983 485,495 53,123 16,044 40,125.45 1,008,966	138,286 18,791 17,471 90,633 17,558 35,325 74,056 392,119	2018 132,039 19,075 17,853 72,789 18,595 42,130 82,642 385,124	7,655 124,915 82,509 425,901 30,553 38,187 (29,733) 679,987	6,864 159,754 117,943 445,007 40,038 45,848 36,021.97 851,476	2017	2018 	336,452 967,939 815,789 3,439,852 369,358 134,766 (70,976) 5,993,179	305,742 1,204,279 914,047 3,066,478 367,086 133,855 340,362 6,331,849
Driving Range/Practice Tee Equipment Rentals Food Service Greens Fees Merchandise Sales Professional Services Other Golf Revenue Operating Revenues Operating Expenditures: Salaries and Benefits	75,341 130,621 104,588 569,621 46,750 20,241 (35,689) 911,473	70,328 236,868 106,983 485,495 53,123 16,044 40,125.45 1,008,966	138,286 18,791 17,471 90,633 17,558 35,325 74,056 392,119	2018 132,039 19,075 17,853 72,789 18,595 42,130 82,642 385,124	7,655 124,915 82,509 425,901 30,553 38,187 (29,733) 679,987	6,864 159,754 117,943 445,007 40,038 45,848 36,021.97 851,476	2017	2018 	336,452 967,939 815,789 3,439,852 369,358 134,766 (70,976) 5,993,179	305,742 1,204,279 914,047 3,066,478 367,086 133,855 340,362 6,331,849
Driving Range/Practice Tee Equipment Rentals Food Service Greens Fees Merchandise Sales Professional Services Other Golf Revenue Operating Revenues Operating Expenditures: Salaries and Benefits Contractual Services Operations Utilities	75,341 130,621 104,588 569,621 46,750 20,241 (35,689) 911,473 487,368 2,000 279,854 49,883	70,328 236,868 106,983 485,495 53,123 16,044 40,125.45 1,008,966 484,071 2,458 339,396 48,808	138,286 18,791 17,471 90,633 17,558 35,325 74,056 392,119 242,983 1,290 105,980 44,772	2018 132,039 19,075 17,853 72,789 18,595 42,130 82,642 385,124 256,034 824 129,912 43,152	7,655 124,915 82,509 425,901 30,553 38,187 (29,733) 679,987 534,720 3,668 244,538 <i>36,228</i>	6,864 159,754 117,943 445,007 40,038 45,848 36,021.97 851,476 527,341 4,522 332,144 40,913	2017 5,381 15,792 22,954 44,128 413,328 608 80,136 1,941	2018 37,921 37,921 438,428 - 86,752 2,473	336,452 967,939 815,789 3,439,852 369,358 134,766 (70,976) 5,993,179 3,828,947 33,202 2,028,025 457,696	305,742 1,204,279 914,047 3,066,478 367,086 133,855 340,362 6,331,849 3,890,038 30,894 2,323,616 426,689
Driving Range/Practice Tee Equipment Rentals Food Service Greens Fees Merchandise Sales Professional Services Other Golf Revenue Operating Revenues Operating Expenditures: Salaries and Benefits Contractual Services Operations Utilities Operating Expenses	75,341 130,621 104,588 569,621 46,750 20,241 (35,689) 911,473 487,368 2,000 279,854 49,883 229,971	70,328 236,868 106,983 485,495 53,123 16,044 40,125,45 1,008,966 484,071 2,458 339,396 48,808 290,588	138,286 18,791 17,471 90,633 17,558 35,325 74,056 392,119 242,983 1,290 105,980 44,772 61,208	2018 132,039 19,075 17,853 72,789 18,595 42,130 82,642 385,124 256,034 824 129,912 43,152 86,760	7,655 124,915 82,509 425,901 30,553 38,187 (29,733) 679,987 534,720 3,668 244,538 36,228 208,310	6,864 159,754 117,943 445,007 40,038 45,848 36,021.97 851,476 527,341 4,522 332,144 40,913 291,231	2017 5,381 15,792 - 22,954 44,128 413,328 608 80,136 1,941 78,195	2018 37,921 37,921 438,428 - 86,752 2,473 84,279	336,452 967,939 815,789 3,439,852 369,358 134,766 (70,976) 5,993,179 3,828,947 33,202 2,028,025 457,696 1,570,329	305,742 1,204,279 914,047 3,066,478 367,086 133,855 340,362 6,331,849 3,890,038 30,894 2,323,616 426,689 1,896,927
Driving Range/Practice Tee Equipment Rentals Food Service Greens Fees Merchandise Sales Professional Services Other Golf Revenue Operating Revenues Operating Expenditures: Salaries and Benefits Contractual Services Operations Utilities Operating Expenses Operating Expenditures	75,341 130,621 104,588 569,621 46,750 20,241 (35,689) 911,473 487,368 2,000 279,854 49,883 229,971	70,328 236,868 106,983 485,495 53,123 16,044 40,125,45 1,008,966 484,071 2,458 339,396 48,808 290,588 825,925	138,286 18,791 17,471 90,633 17,558 35,325 74,056 392,119 242,983 1,290 105,980 44,772 61,208 350,253	2018 132,039 19,075 17,853 72,789 18,595 42,130 82,642 385,124 256,034 824 129,912 43,152 86,760 386,770	7,655 124,915 82,509 425,901 30,553 38,187 (29,733) 679,987 534,720 3,668 244,538 36,228 208,310 782,926	6,864 159,754 117,943 445,007 40,038 45,848 36,021.97 851,476 527,341 4,522 332,144 40,913 291,231 864,007	2017 5,381 15,792 - 22,954 44,128 413,328 608 80,136 1,941 78,195 494,072	2018 37,921 37,921 438,428 - 86,752 2,473 84,279 525,180	336,452 967,939 815,789 3,439,852 369,358 134,766 (70,976) 5,993,179 3,828,947 33,202 2,028,025 457,696 1,570,329 5,890,174	305,742 1,204,279 914,047 3,066,478 367,086 133,855 340,362 6,331,849 3,890,038 30,894 2,323,616 426,689 1,896,927 6,244,548
Driving Range/Practice Tee Equipment Rentals Food Service Greens Fees Merchandise Sales Professional Services Other Golf Revenue Operating Revenues Operating Expenditures: Salaries and Benefits Contractual Services Operations Utilities Operating Expenses Operating Expenditures Operating Expenses Operating Surplus/(Subsidy)	75,341 130,621 104,588 569,621 46,750 20,241 (35,689) 911,473 487,368 2,000 279,854 49,883 229,971	70,328 236,868 106,983 485,495 53,123 16,044 40,125,45 1,008,966 484,071 2,458 339,396 48,808 290,588	138,286 18,791 17,471 90,633 17,558 35,325 74,056 392,119 242,983 1,290 105,980 44,772 61,208	2018 132,039 19,075 17,853 72,789 18,595 42,130 82,642 385,124 256,034 824 129,912 43,152 86,760	7,655 124,915 82,509 425,901 30,553 38,187 (29,733) 679,987 534,720 3,668 244,538 36,228 208,310	6,864 159,754 117,943 445,007 40,038 45,848 36,021.97 851,476 527,341 4,522 332,144 40,913 291,231	2017 5,381 15,792 - 22,954 44,128 413,328 608 80,136 1,941 78,195	2018 37,921 37,921 438,428 - 86,752 2,473 84,279	336,452 967,939 815,789 3,439,852 369,358 134,766 (70,976) 5,993,179 3,828,947 33,202 2,028,025 457,696 1,570,329	305,742 1,204,279 914,047 3,066,478 367,086 133,855 340,362 6,331,849 3,890,038 30,894 2,323,616 426,689 1,896,927
Driving Range/Practice Tee Equipment Rentals Food Service Greens Fees Merchandise Sales Professional Services Other Golf Revenue Operating Revenues Operating Expenditures: Salaries and Benefits Contractual Services Operations Utilities Operating Expenses Operating Expenses Operating Expenditures Operating Surplus/(Subsidy) Capital Expenditures:	75,341 130,621 104,588 569,621 46,750 20,241 (35,689) 911,473 487,368 2,000 279,854 49,883 229,971	70,328 236,868 106,983 485,495 53,123 16,044 40,125.45 1,008,966 484,071 2,458 339,396 48,808 290,588 825,925 183,041	2017 138,286 18,791 17,471 90,633 17,558 35,325 74,056 392,119 242,983 1,290 105,980 44,772 61,208 350,253 41,866	2018 132,039 19,075 17,853 72,789 18,595 42,130 82,642 385,124 256,034 824 129,912 43,152 86,760 386,770 (1,646)	7,655 124,915 82,509 425,901 30,553 38,187 (29,733) 679,987 534,720 3,668 244,538 36,228 208,310 782,926 (102,939)	6,864 159,754 117,943 445,007 40,038 45,848 36,021.97 851,476 527,341 4,522 332,144 40,913 291,231 864,007 (12,531)	2017 5,381 15,792 22,954 44,128 413,328 608 80,136 1,941 78,195 494,072 (449,944)	2018 37,921 37,921 438,428 - 86,752 2,473 84,279 525,180 (487,259)	336,452 967,939 815,789 3,439,852 369,358 134,766 (70,976) 5,993,179 3,828,947 33,202 2,028,025 457,696 1,570,329 5,890,174 103,005	305,742 1,204,279 914,047 3,066,478 367,086 133,855 340,362 6,331,849 3,890,038 30,894 2,323,616 426,689 1,896,927 6,244,548 87,301
Driving Range/Practice Tee Equipment Rentals Food Service Greens Fees Merchandise Sales Professional Services Other Golf Revenue Operating Revenues Operating Expenditures: Salaries and Benefits Contractual Services Operations Utilities Operating Expenses Operating Expenses Operating Surplus/(Subsidy) Capital Expenditures: In-House Capital Labor	75,341 130,621 104,588 569,621 46,750 20,241 (35,689) 911,473 487,368 2,000 279,854 49,883 229,971 769,222	70,328 236,868 106,983 485,495 53,123 16,044 40,125,45 1,008,966 484,071 2,458 339,396 48,808 290,588 825,925	138,286 18,791 17,471 90,633 17,558 35,325 74,056 392,119 242,983 1,290 105,980 44,772 61,208 350,253	2018 132,039 19,075 17,853 72,789 18,595 42,130 82,642 385,124 256,034 824 129,912 43,152 86,760 386,770	7,655 124,915 82,509 425,901 30,553 38,187 (29,733) 679,987 534,720 3,668 244,538 36,228 208,310 782,926 (102,939)	6,864 159,754 117,943 445,007 40,038 45,848 36,021.97 851,476 527,341 4,522 332,144 40,913 291,231 864,007 (12,531)	2017 5,381 15,792 - 22,954 44,128 413,328 608 80,136 1,941 78,195 494,072	2018 37,921 37,921 438,428 - 86,752 2,473 84,279 525,180	336,452 967,939 815,789 3,439,852 369,358 134,766 (70,976) 5,993,179 3,828,947 33,202 2,028,025 457,696 1,570,329 5,890,174 103,005	305,742 1,204,279 914,047 3,066,478 367,086 133,855 340,362 6,331,849 3,890,038 30,894 2,323,616 426,689 1,896,927 6,244,548 87,301
Driving Range/Practice Tee Equipment Rentals Food Service Greens Fees Merchandise Sales Professional Services Other Golf Revenue Operating Revenues Operating Expenditures: Salaries and Benefits Contractual Services Operations Utilities Operating Expenses Operating Expenses Operating Surplus/(Subsidy) Capital Expenditures: In-House Capital Labor Capital Material	75,341 130,621 104,588 569,621 46,750 20,241 (35,689) 911,473 487,368 2,000 279,854 49,883 229,971 769,222 142,251	70,328 236,868 106,983 485,495 53,123 16,044 40,125.45 1,008,966 484,071 2,458 339,396 48,808 290,588 825,925 183,041	2017 138,286 18,791 17,471 90,633 17,558 35,325 74,056 392,119 242,983 1,290 105,980 44,772 61,208 350,253 41,866	2018 132,039 19,075 17,853 72,789 18,595 42,130 82,642 385,124 256,034 824 129,912 43,152 86,760 386,770 (1,646)	7,655 124,915 82,509 425,901 30,553 38,187 (29,733) 679,987 534,720 3,668 244,538 36,228 208,310 782,926 (102,939)	6,864 159,754 117,943 445,007 40,038 45,848 36,021.97 851,476 527,341 4,522 332,144 40,913 291,231 864,007 (12,531)	2017 5,381 15,792 22,954 44,128 413,328 608 80,136 1,941 78,195 494,072 (449,944)	2018 37,921 37,921 438,428 - 86,752 2,473 84,279 525,180 (487,259)	336,452 967,939 815,789 3,439,852 369,358 134,766 (70,976) 5,993,179 3,828,947 33,202 2,028,025 457,696 1,570,329 5,890,174 103,005	305,742 1,204,279 914,047 3,066,478 367,086 133,855 340,362 6,331,849 3,890,038 30,894 2,323,616 426,689 1,896,927 6,244,548 87,301
Driving Range/Practice Tee Equipment Rentals Food Service Greens Fees Merchandise Sales Professional Services Other Golf Revenue Operating Revenues Operating Expenditures: Salaries and Benefits Contractual Services Operations Utilities Operating Expenses Operating Expenses Operating Surplus/(Subsidy) Capital Expenditures: In-House Capital Labor	75,341 130,621 104,588 569,621 46,750 20,241 (35,689) 911,473 487,368 2,000 279,854 49,883 229,971 769,222 142,251	70,328 236,868 106,983 485,495 53,123 16,044 40,125.45 1,008,966 484,071 2,458 339,396 48,808 290,588 825,925 183,041	2017 138,286 18,791 17,471 90,633 17,558 35,325 74,056 392,119 242,983 1,290 105,980 44,772 61,208 350,253 41,866	2018 132,039 19,075 17,853 72,789 18,595 42,130 82,642 385,124 256,034 824 129,912 43,152 86,760 386,770 (1,646)	7,655 124,915 82,509 425,901 30,553 38,187 (29,733) 679,987 534,720 3,668 244,538 36,228 208,310 782,926 (102,939)	6,864 159,754 117,943 445,007 40,038 45,848 36,021.97 851,476 527,341 4,522 332,144 40,913 291,231 864,007 (12,531)	2017	2018 37,921 37,921 438,428 - 86,752 2,473 84,279 525,180 (487,259)	336,452 967,939 815,789 3,439,852 369,358 134,766 (70,976) 5,993,179 3,828,947 33,202 2,028,025 457,696 1,570,329 5,890,174 103,005	305,742 1,204,279 914,047 3,066,478 367,086 133,855 340,362 6,331,849 3,890,038 30,894 2,323,616 426,689 1,896,927 6,244,548 87,301 270,539 296,520 1,078,819
Driving Range/Practice Tee Equipment Rentals Food Service Greens Fees Merchandise Sales Professional Services Other Golf Revenue Operating Revenues Operating Expenditures: Salaries and Benefits Contractual Services Operations Utilities Operating Expenses Operating Expenses Operating Surplus/(Subsidy) Capital Expenditures: In-House Capital Labor Capital Material	75,341 130,621 104,588 569,621 46,750 20,241 (35,689) 911,473 487,368 2,000 279,854 49,883 229,971 769,222 142,251	70,328 236,868 106,983 485,495 53,123 16,044 40,125.45 1,008,966 484,071 2,458 339,396 48,808 290,588 825,925 183,041	2017 138,286 18,791 17,471 90,633 17,558 35,325 74,056 392,119 242,983 1,290 105,980 44,772 61,208 350,253 41,866	2018 132,039 19,075 17,853 72,789 18,595 42,130 82,642 385,124 256,034 824 129,912 43,152 86,760 386,770 (1,646)	7,655 124,915 82,509 425,901 30,553 38,187 (29,733) 679,987 534,720 3,668 244,538 36,228 208,310 782,926 (102,939)	6,864 159,754 117,943 445,007 40,038 45,848 36,021.97 851,476 527,341 4,522 332,144 40,913 291,231 864,007 (12,531)	2017 5,381 15,792 22,954 44,128 413,328 608 80,136 1,941 78,195 494,072 (449,944)	2018 37,921 37,921 438,428 - 86,752 2,473 84,279 525,180 (487,259)	336,452 967,939 815,789 3,439,852 369,358 134,766 (70,976) 5,993,179 3,828,947 33,202 2,028,025 457,696 1,570,329 5,890,174 103,005	305,742 1,204,279 914,047 3,066,478 367,086 133,855 340,362 6,331,849 3,890,038 30,894 2,323,616 426,689 1,896,927 6,244,548 87,301
Driving Range/Practice Tee Equipment Rentals Food Service Greens Fees Merchandise Sales Professional Services Other Golf Revenue Operating Revenues Operating Expenditures: Salaries and Benefits Contractual Services Operations Utilities Operating Expenses Operating Expenditures Operating Surplus/(Subsidy) Capital Expenditures: In-House Capital Labor Capital Material Capital Contracts	75,341 130,621 104,588 569,621 46,750 20,241 (35,689) 911,473 487,368 2,000 279,854 49,883 229,971 769,222 142,251	70,328 236,868 106,983 485,495 53,123 16,044 40,125.45 1,008,966 484,071 2,458 339,396 48,808 290,588 825,925 183,041	2017 138,286 18,791 17,471 90,633 17,558 35,325 74,056 392,119 242,983 1,290 105,980 44,772 61,208 350,253 41,866	2018 132,039 19,075 17,853 72,789 18,595 42,130 82,642 385,124 256,034 824 129,912 43,152 86,760 386,770 (1,646)	7,655 124,915 82,509 425,901 30,553 38,187 (29,733) 679,987 534,720 3,668 244,538 36,228 208,310 782,926 (102,939)	6,864 159,754 117,943 445,007 40,038 45,848 36,021.97 851,476 527,341 4,522 332,144 40,913 291,231 864,007 (12,531)	2017	2018 37,921 37,921 438,428 - 86,752 2,473 84,279 525,180 (487,259)	336,452 967,939 815,789 3,439,852 369,358 134,766 (70,976) 5,993,179 3,828,947 33,202 2,028,025 457,696 1,570,329 5,890,174 103,005	305,742 1,204,279 914,047 3,066,478 367,086 133,855 340,362 6,331,849 3,890,038 30,894 2,323,616 426,689 1,896,927 6,244,548 87,301 270,539 296,520 1,078,819

Cleveland Metroparks Zoo Zoo Operations 12/31/2018

12/51/2016	2017	2017	2017	2018	2018	2018	2018
	YTD	Annual	YTD % of	YTD	Annual	Available	YTD % of
	Actual	Budget	Budget Used	Actual	Budget	Budget	Budget Used
Operating Revenues:							
General & Special Event Admissions	4,164,437	4,114,800	101.2%	4,569,999	4,253,147	(316,852)	107.4%
Zoo Guest Experience	965,545	973,363	99.2%	939,879	1,073,941	134,062	87.5%
Zoo Society Attendance	2,024,774	1,982,500	102.1%	1,925,438	2,005,250	79,812	96.0%
Zoo Souvenirs/Refreshments	1,495,597	1,587,620	94.2%	1,690,288	1,687,600	(2,688)	100.2%
Education	426,664	870,548	49.0%	433,965	396,831	(37,134)	109.4%
Zoo Rental and Events	398,905	-	0.0%	400,470	450,000	49,530	89.0%
Consignment Admissions	340,288	400,000	85.1%	306,056	400,000	93,944	76.5%
Gifts & Donations	(68,325)	200	-34162.5%	11,091	200	(10,891)	5545.5%
Miscellaneous	(10,039)	10,729	-93.6%	1,687	10,488	8,801	16.1%
Total Revenues	9,737,846	9,939,760	98.0%	10,278,873	10,277,457	(1,416)	100.0%
r							
Operating Expenditures:							
Salaries and Benefits	14,544,052	15,053,495	96.6%	14,930,839	16,265,009	1,334,170	91.8%
Contractual Services	227,918	298,316	76.4%	202,921	326,055	123,134	62.2%
Operations	4,612,200	5,549,216	83.1%	4,876,746	5,688,583	811,837	85.7%
Utilities	2,155,050	2,485,305	86.7%	2,289,286	2,465,464	176,178	92.9%
Operating Expenses	2,457,150	3,063,911	80.2%	2,587,460	3,223,119	635,659	80.3%
Total Operating Expenditures =	19,384,170	20,901,027	92.7%	20,010,506	22,279,647	2,269,141	89.8%
Operating Surplus/(Subsidy)	(9,646,324)	(10,961,267)	88.0%	(9,731,633)	(12,002,190)	(2,270,557)	81.1%
Capital Revenues:							
Zoo Animal Revenue	1,940	_	0.0%	_	_	_	0.0%
Total Revenues	1,940		-				0.0%
Capital Expenditures:	1,340	-	-	-	=	=	U /0
Capital Labor	33,238	_	0.0%	32,322	_	(32,322)	0.0%
Construction Material	224,194	812,268	27.6%	281,378	1,224,745	943,367	23.0%
Construction Contracts	1,907,954	3,805,138	50.1%	1,925,655	6,681,068	4,755,413	28.8%
Construction Equipment	207,266	418,491	49.5%	314,330	641,701	327,371	49.0%
Animal Acquisition	52,495	88,467	59.3%	44,426	77,100	32,674	57.6%
Total Capital Expenditures	2,425,147	5,124,364	47.3%	2,598,111	8,624,614	6,058,825	30.1%
Capital Surplus/(Subsidy)	(2,423,207)	(5,124,364)	47.3%	(2,598,111)	(8,624,614)	(6,058,825)	30.1%
Capital Sulpius/(Subsici)	(2)-120,207,	(3)12-1,30-1,	47.107.0	(2,000,222)	(0,02-1,02-1,	(0,000,020,	30.2,3
Restricted Fund Revenue:							
Operating	499,685	278,200	179.6%	662,243	415,388	(246,855)	159.4%
Capital	2,223,847	3,744,784	59.4%	3,759,952	4,080,129	320,177	92.2%
Total Restricted Fund Revenues	2,723,532	4,022,984	67.7%	4,422,195	4,495,517	73,322	98.4%
Restricted Fund Expenditures:	, -,-	,- ,-	-	, , -	,,-	-,-	
Operating	852,757	1,254,148	68.0%	668,932	1,187,231	518,299	56.3%
Capital	925,877	3,056,268	30.3%	4,437,052	4,621,316	184,264	96.0%
Total Restricted Fund Expenditures	1,778,634	4,310,416	41.3%	5,105,984	5,808,547	702,563	87.9%
Restricted Fund Surplus/(Subsidy)	944,898	(287,432)	-328.7%	(683,789)	(1,313,030)	(629,241)	52.1%

Cleveland Metroparks Enterprise Operations 12/31/2018

	2017	2017	2017	2018	2018	2018	2018
	YTD	Annual	YTD % of	YTD	Annual	Remaining	YTD % of
	Actual	Budget	Budget Used	Actual	Budget	Budget	Budget Used
Operating Revenues:							
Concession Sales	4,739,679	4,551,010	104.1%	5,021,225	5,413,970	392,745	92.7%
Dock Rentals	699,149	665,000	105.1%	769,660	695,000	(74,660)	110.7%
Chalet Operations	373,520	454,068	82.3%	368,537	425,868	57,331	86.5%
Hayrides	41,349	23,625	175.0%	21,340	25,000	3,660	85.4%
Aquatics	175,297	206,375	84.9%	181,415	210,450	29,035	86.2%
Gifts and Donations	-	-	0.0%	2,481	-	(2,481)	0.0%
Damages and Fines	1,510	2,240	67.4%	1,945	2,240	295	86.8%
Total Revenues	6,030,504	5,902,318	102.2%	6,366,603	6,772,528	405,925	94.0%
Operating Expenditures:							
Salaries and Benefits	3,193,733	3,107,096	102.8%	3,346,578	3,743,097	396,519	89.4%
Contractual Services	82,202	98,267	83.7%	50,462	88,337	37,875	57.1%
Operations	2,587,576	2,899,247	89.2%	2,817,147	3,205,537	388,390	87.9%
Total Operating Expenditures	5,863,511	6,104,610	96.1%	6,214,187	7,036,971	822,784	88.3%
Operating Results - Surplus/(Subsidy)	166,993	(202,292)	182.6%	152,416	(264,443)	(416,859)	157.6%

Cleveland Metroparks
Enterprise Operations by Location
12/31/2018

Operating Revenues
Operating Expenditures
Operating Surplus/(Subsidy)

Merwin's Wharf		Wallace	e Lake	Huntington C	oncessions	Edgewater Beach House	
2017	2018	2017	2018	2017	2018	2017	2018
2,138,344	2,173,071	69,418	61,944	190,898	178,035	953,252	853,798
2,114,050	2,115,691	59,794	55,760	171,218	155,752	767,053	696,798
24,294	57,380	9,624	6,184	19,680	22,283	186,199	157,000

Operating Revenues
Operating Expenditures
Operating Surplus/(Subsidy)

Mobile Con	Mobile Concessions		Concessions	Edgewate	er Pier	East 55th Restaurant		
2017	2017 2018		2017 2018		2017 2018		2018	
-	-	43,732	33,366	112,884	82,096	398,039	506,797	
1,247	-	46,744	37,831	115,435	83,447	430,465	505,854	
(1,247)	-	(3,012)	(4,465)	(2,552)	(1,351)	(32,426)	943	

Operating Revenues
Operating Expenditures
Operating Surplus/(Subsidy)

East 55th Marina		Emerald Neckla	ce Restaurant	Emerald Neck	lace Marina	Parking		
2017	2018 2017		2018	3 2017		2017	2018	
803,727	882,494	211,050	375,006	355,786	473,329	163,208	172,895	
359,434	360,234	242,392	382,503	267,164	340,602	20,095	23,289	
444,293	522,260	(31,343)	(7,497)	88,622	132,727	143,113	149,606	

Operating Revenues
Operating Expenditures
Operating Surplus/(Subsidy)

Γ	Chalet		Ledge	Lake	Enterprise Adr	ministration	Total		
	2017 2018 2017		2017	2018	2017	2018	2017	2018	
Γ	414,869	389,876	175,297	183,896	-	-	6,030,504	6,366,603	
	341,215	323,942	129,865	138,824	797,340	993,660	5,863,511	6,214,187	
Γ	73,654	65,934	45,432	45,072	(797,340)	(993,660)	166,993	152,416	

Cleveland Metroparks Nature Shops and Kiosk Operations 12/31/2018

	2017 YTD Actual	2017 Annual Budget	2017 YTD % of Budget Used	2018 YTD Actual	2018 Annual Budget	2018 Remaining Budget	2018 YTD % of Budget Used
Operating Revenues:							
Charges for Services	637,549	556,500	114.6%	594,768	655,000	60,232	90.8%
Total Revenues	637,549	556,500	114.6%	594,768	655,000	60,232	90.8%
Operating Expenditures:							
Salaries and Benefits	255,361	268,205	95.2%	284,886	336,097	51,211	84.8%
Contractual Services	11,098	15,112	73.4%	11,859	17,339	5,480	68.4%
Operations	269,501	250,360	107.6%	265,805	290,403	24,598	91.5%
Total Operating Expenditures	535,959	533,677	100.4%	562,550	643,839	81,289	87.4%
Operating Results - Surplus/(Subsidy)	101,589	22,823	345.1%	32,218	11,161	(21,057)	188.7%

Cleveland Metroparks
Kiosk/Nature Shop Operations by Location
12/31/2018

Operating Revenues
Operating Expenditures
Operating Surplus/(Subsidy)

ſ	North Chagrin		Rocky River		West 0	Creek	Hinckley Lake Boat Shop		
	2017	2018	2017	2018	2017	2018	2017	2018	
Γ	68,089	67,326	132,663	112,919	38,830	33,941	324,775	306,286	
1	35,497	31,832	78,863	77,224	21,007	17,521	187,757	209,019	
	32,592	35,494	53,800	35,695	17,823	16,420	137,017	97,267	

Operating Revenues
Operating Expenditures
Operating Surplus/(Subsidy)

Nature Shop Mobile		Great North	ern Kiosk	Southpar	k Kiosk	Retail Division/Admin		
2017	2018	2017	2018	2017	2018	2017	2018	
43,180	32,565	30,012	-	-	-	-	-	
3,056	3,517	32,829	12,290	1,724	-	175,227	170,499	
40,124	29,048	(2,817)	(12,290)	(1,724)	-	(175,227)	(170,499)	

Operating Revenues
Operating Expenditures
Operating Surplus/(Subsidy)

Nature Shop	Edgewater	Total			
2017	2017 2018		2018		
-	41,731	637,549	594,768		
-	40,648	535,959	562,550		
-	1,083	101,589	32,218		

CLEVELAND METROPARKS ACCOUNTS RECEIVABLE AND INVESTMENTS SCHEDULES FOR THE MONTH ENDED DECEMBER 31, 2018

ACCOUNTS RECEIVABLE

RANGER/COURT FINES RECEIVABLE

Current	30 Days	60 Days	90 Days	Total
\$359,843	\$80,741	\$17,471	\$57,894	\$515,949

Total	
\$41,082	

INVESTMENTS

Date Placed	Bank	Description		Days of Duration	Rate	Date of Maturity	Interest Earned	EOM Balance
12/01/18	PNC Bank	Money Market	(A)	30	3.75%	12/31/18	\$3,605	\$1,152,898
12/01/18	Fifth Third Securities	Money Market	(B)	30	2.04%	12/31/18	\$6,713	\$3,953,287
Various	Fifth Third Securities	Certificates of Deposit	(C)	30	Various	Various	\$257	\$750,000
12/01/18	STAR Ohio	State pool	(D)	30	2.41%	12/31/18	\$23,985	\$11,902,662
12/01/18	STAR Plus	State pool	(E)	30	2.41%	12/31/18	\$1,356	\$675,136

(A) Government Performance Money Market Account.

\$18,433,983

- Investment balance ranged from \$6,649,293 to \$1,152,898 in December.
- (B) Federated Government Money Market Account used to temporarily reinvest Brokered Certificate of Deposit interest payments. Investment balance ranged from \$3,946,317 to \$3,953,287 in December.
- (C) Brokered Certificates of Deposit.

Maturities range from 4/8/19 through 10/07/19 at rates from 1.25% to 1.31%.

(D) State Treasurer's Asset Reserve (STAR Ohio).

Investment balance ranged from \$11,878,677 to \$11,902,662 in December.

(E) State Treasurer's Asset Reserve Plus Account (STAR Plus)

Investment balance ranged from \$673,780 to \$675,136 in December.

Source: William Chorba, CFO

01/11/19

CHIEF EXECUTIVE OFFICER'S REPORT

JANUARY 17, 2019

ACTION ITEMS.

(a) Chief Executive Officer's Retiring Guest(s):

(Originating Source: Brian M. Zimmerman, Chief Executive Officer)

Margaret H. Bender-Walker

Margaret (Marge) H. Bender-Walker has served Cleveland Metroparks for more than 27 years, utilizing her knowledge, skills and abilities as a Ranger, Ranger Sergeant, and Ranger Lieutenant. She was assigned to protect and preserve lands and facilities, ensure visitor safety, deter violators of park rules and laws of the State of Ohio, and supervise law enforcement personnel. Marge has provided superior service and law enforcement to the community through proactive, innovative and unbiased practices. She has made valuable contributions during her career which include serving as a traffic unit member, detective, Field Training Coordinator, Ranger Dispatch supervisor, and member of the Internet Crimes Against Children's Task Force and the Cuyahoga County Sexual Assault Response Team. Marge has attended numerous training opportunities, obtained Master Criminal Investigator certification, and utilized the acquired skills to make valuable contributions in her law enforcement position. She demonstrated a spirit of cooperation when she assisted Natural Resources staff with deer population management, and when she served on the Personnel Committee and Diversity Advisory Council. Marge's professionalism, dedication and positive representation has been an asset to the Ranger Department as evidenced by her letters of commendation, and her hard work has been appreciated by members of the Ranger Department and will not be forgotten.

RECOMMENDED ACTION:

That the Board recognize Margaret H. Bender-Walker for her years of service to Cleveland Metroparks and the greater Cleveland community by adopting the Resolution found on page <u>46</u>.

ACTION ITEMS (cont.)

(b) Designation of 2019 Legislative Consultant

(Originating Source: Brian M. Zimmerman, Chief Executive Officer)

Background

It is beneficial for Cleveland Metroparks to retain legislative consulting services related to the State of Ohio to monitor State programs, laws, and initiatives that impact the Park District. Local government funding, state grants, workers' compensation, etc., represent examples of Ohio legislative policy which potentially affect Cleveland Metroparks.

Recommendation Re: Capitol Consulting Group, Inc.

During November and December of 2009, the Board interviewed potential legislative consulting groups, and on February 25, 2010, the Board awarded 2010 consulting services to Capitol Consulting Group, Inc. who reflects the following:

President: Dan Jones

Located in Columbus; four full-time staff.

In 1982, Mr. Jones began his career as an employee of the Ohio House of Representatives.

In 1985, Mr. Jones embarked upon his lobbying career as Public Affairs Director for the Ohio Council of Retail Merchants.

In 1989, the State's largest Blue Cross/Blue Shield plan (Community Mutual Insurance Company), hired Mr. Jones as Manager of Government Affairs.

In 1990, Mr. Jones was recruited to serve as Legislative Liaison for Governor George Voinovich.

After leaving the Governor's office in 1992, Mr. Jones formed Capitol Consulting Group, Inc. where he has served the interests of a variety of private, corporate and association clients in the following: health care, manufacturing, agriculture, waste, construction, telecommunications and service industries.

Dan Jones is a graduate of The Ohio State University where he earned the following degrees: Bachelor of Science in International Business, Bachelor of Arts in Russian Language and a Masters in Business Administration.

Clients: Columbus Zoo and Aquarium

The Wilds

Big Brothers/Big Sisters of Central Ohio Ohio Nursery and Landscape Association American College of Surgeons, Ohio Chapter

American Electric Power

Columbus and Franklin County Metropolitan Park District

ACTION ITEMS (cont.)

Having worked successfully with Mr. Jones since 2010, staff has concluded that Capitol Consulting Group would continue to be effective in representing Cleveland Metroparks. Capitol Consulting has submitted a fee proposal and scope of work for professional services to commence January 1, 2019, payable in installments of \$2,500 per month, for an annual fee of \$30,000.

RECOMMENDED ACTION:

That the Board authorize the Chief Executive Officer to execute an agreement with Capitol Consulting Group, Inc., in form acceptable to the Chief Legal and Ethics Officer, for legislative consultant professional services from January 1, 2019 through December 31, 2019, at the rate of \$2,500 per month, for a total annual fee of \$30,000.

(c) Authorization and Revision to Change Fund and Petty Cash Fund (Originating Source: William Chorba, Chief Financial Officer)

State auditors require that the Board of Park Commissioners reauthorize existing, and approve revisions to, Change/Petty Funds amounts; and

WHEREAS, Cleveland Metroparks, to be able to operate revenue-producing operations, has a need for a Change Fund; and

WHEREAS, The Park District, to be able to make emergency cash purchases and necessary purchases in accordance with the Petty Cash Administrative Procedure, has a need for a Petty Cash Fund.

THEREFORE, BE IT RESOLVED, That the Board of Park Commissioners authorize a revised **Change Fund** of \$75,150 distributed as follows:

Location	Division Number	Custodian/Title	Currei 2018	nt	_	osed 19
Administrative Deposit Account, Finance Department	12010	G. Butzback, Controller; D. Skully, Director of Accounting & Financial Systems	\$	50	\$	50
Special Events/ Experience	13070	S. Cario, General Manager Events and Experiences	3	300		300
Nature Shops - North Chagrin	13301	K. Johnson, Manager of Retail; C. Duffy, Assistant Manager Nature Shops	2	200		200

ACTION ITEMS (cont.)

Location	Division Number	Custodian/Title	Current 2018	Proposed 2019
Nature Shops - Rocky River	13303	K. Johnson, Manager of Retail; N. Pagan, Warehouse Specialist	250	250
Nature Shops - West Creek	13304	K. Johnson, Manager of Retail;	200	200
Nature Shops - Hinckley Lake	13305	K. Johnson, Manager of Retail; M. Pinto, Manager of Hinckley Lake Boathouse and Store	900	900
Retail - Special Events Off-Site	13306	K. Johnson, Manager of Retail	250	250
Southpark Mall Kiosk	13308	K. Johnson, Manager of Retail	200	0
Great Northern Mall Kiosk	13309	K. Johnson, Manager of Retail	200	0
Nature Shops - Edgewater	13310	K. Johnson, Manager of Retail	200	200
Ledge Pool	15702	C. Moore, Aquatics/Facilities Manager	700	700
North Chagrin Nature Center	15602	B. Majeski, Center Manager; L. Barron, Information Specialist	50	50
Look-About- Lodge	15602	B. Majeski, Center Manager	50	50
Rocky River Outdoor Education	15604	V. Fetzer, Nature Center Manager; J. Salamon, Information Specialist	50	50
CanalWay Visitor Center	15605	S. Allen, Center Manager; J. Kubicki, Information Specialist	150	150
Outdoor Recreation	15608	R. Nagle, Outdoor Recreation Manager	200	200
Chalet (includes hayrides)	15703	A. McRitchie, Concession Manager	3,000	3,000
East 55 th Marina	15706	D. Hearns, General Manager of Marina Facilities & Operations A. Schill, Assistant Marina Manager	1,500	1,500
Emerald Necklace Marina	15707	D. Hearns, General Manager of Marina Facilities & Operations J. Lloyd, Assistant Marina Manager	3,000	3,000
Wildwood Marina	15708	D. Hearns, General Manager of Marina Facilities & Operations	0	1,000

ACTION ITEMS (cont.)

Location	Division Number	Custodian/Title	Current 2018	Proposed 2019
Park Operations Mobile Concessions	15801	B. Rockower, General Manager of Restaurant Food Service	8,000	8,000
Wallace Lake Concessions	15802	A. McRitchie, Concession Manager	500	500
Huntington Concessions	15803	A. McRitchie, Concession Manager	2,000	2,000
The Pier Edgewater Concessions	15805	A. McRitchie, Concession Manager	1,500	1,500
Hinckley Spillway Concessions	15806	A. McRitchie, Concession Manager	1,000	1,000
Euclid Beach Concessions	15807	O. Hearns, General Manager of Marina Facilities & Operations		1,000
Merwin's Wharf	15850	B. Rockower, General Manager of Restaurant Food Service	4,000	4,000
East 55 th Restaurant	15851	B. Rockower, General Manager of Restaurant Food Service 3,00		3,000
EN Marina Restaurant	15852	K. Beltavski – Assistant Restaurant Manager	2,000	2,000
Edgewater Beach House	15853	B. Rockower, General Manager of Restaurant Food Service	6,000	6,000
Zoo	17401	T. Savona, Director of Revenue; T. Moore, Admissions Manager Zoo Guest Services	20,000	20,000
Double Eagle Concessions	30020	K. Vitrano, General Manager of Restaurant, Food & Beverage – Golf	K. Vitrano, General Manager of Restaurant, 500	
Big Met Clubhouse	31101	M. Pucky, Golf Course General Manager; TBD, Golf Clubhouse Manager/Pro		1,500
Big Met Concessions	31102	K. Vitrano, General Manager of Restaurant, Food & Beverage – Golf	1,000	1,000
Little Met Clubhouse	31102	M. Pucky, Golf Course General Manager; B. McLaughlin, Golf Clubhouse Supervisor	800	800
Mastick Woods Clubhouse	31103	M. Pucky, Golf Course General Manager; M. Inman, Assistant Clubhouse Supervisor	800	800

ACTION ITEMS (cont.)

Location	Division Number	Custodian/Title	Current 2018	Proposed 2019
Manakiki Clubhouse	31401	B. Roeder, Golf Course General Manager B. Smith, Golf Clubhouse Manager/Pro	1,500	1,500
Sleepy Hollow Clubhouse	31501	C. Lewanski, Golf Course General Manager; J. Fiander, Golf Clubhouse Manager/Pro	1,500	1,500
Sleepy Hollow Concessions	31502	K. Vitrano, General Manager of Restaurant, Food & Beverage – Golf	1,000	1,000
Shawnee Hills Clubhouse	31601	M. Douglas, Golf Course General Manager; R. Short, Clubhouse Supervisor/Pro	1,500	1,500
Shawnee Hills Concessions	31602	K. Vitrano, General Manager of Restaurant, Food & Beverage – Golf	1,000	1,000
Washington Golf Learning Center Clubhouse	31701	B. Vecchio, Golf Course General Manager; M. Johnson, Golf Professional/Instructor & Special Events Manager	1,000	1,000
Seneca Clubhouse	31801	D. Donner, Golf Course General Manager; G. Koller, Golf Clubhouse Manager/Pro		1,500
Seneca Concessions	31802	K. Vitrano, General Manager of Restaurant, Food & Beverage – Golf	1,000	1,000
Total			\$ 74,050	\$ 75,150

FURTHER, BE IT RESOLVED, That the Board of Park Commissioners authorize a revised Petty Cash Fund of \$61,100, distributed as follows:

Location	Division Number	Custodian/Title	Current 2018	Proposed 2019
Administrative Petty Cash, Finance Department	12010	G. Butzback, Controller; D. Skully, Director of Accounting & Financial Systems	\$ 20,000	\$ 20,000
Special Purchase Account, Finance Department	12010	G. Butzback, Controller; D. Skully, Director of Accounting & Financial Systems	20,000	20,000
Nature Shops - North Chagrin	13301	K. Johnson, Manager of Retail; C. Duffy, Assistant Manager Nature Shops	50	50
Nature Shops - Rocky River	13303	K. Johnson, Manager of Retail; N. Pagan, Warehouse Specialist	50	50

ACTION ITEMS (cont.)

Location	Division Number	Custodian/Title	Current 2018	Proposed 2019
Nature Shops – West Creek	13304	K. Johnson, Manager of Retail	50	50
Nature Shops - Hinckley Lake	13305	K. Johnson, Manager of Retail; M. Pinto, Manager of Hinckley Lake Boathouse and Store	50	50
Nature Shops - Edgewater	13310	K. Johnson, Manager of Retail	100	100
Chalet	15703	A. McRitchie, Concession Manager	300	300
East 55 th Marina	15706	D. Hearns, General Manager of Marina Facilities & Operations A. Schill, Assistant Marina Manager	500	500
Emerald Necklace Marina	15707	D. Hearns, General Manager of Marina Facilities & Operations J. Lloyd, Assistant Marina Manager	500	500
Wildwood Marina	15708	D. Hearns, General Manager of Marina Facilities & Operations	0	500
Euclid Beach Concessions	15807	D. Hearns, General Manager of Marina Facilities & Operations	0	500
Merwin's Wharf	15850	B. Rockower, General Manager of Restaurant Food Service	2,000	2,000
East 55 th Restaurant	15851	B. Rockower, General Manager of Restaurant Food Service	2,000	2,000
EN Marina Restaurant	15852	K. Beltavski, Assistant Restaurant Manager	2,000	2,000
Edgewater Beach House	15853	B. Rockower, General Manager of Restaurant Food Service	6,000	2,000
Big Met Concessions	31102	K. Vitrano, General Manager of Restaurant, Food & Beverage – Golf	2,000	2,000
Little Met Clubhouse	31201	M. Pucky, Golf Course General Manager; B. McLaughlin, Golf Clubhouse Supervisor	500	500
Mastick Woods Clubhouse	31301	M. Pucky, Golf Course General Manager; M. Inman, Assistant Clubhouse Supervisor	1,000	1,000
Sleepy Hollow Concessions	31502	K. Vitrano, General Manager of Restaurant, Food & Beverage – Golf	2,500	2,500

ACTION ITEMS (cont.)

Location	Division Number	Custodian/Title	Current 2018	Proposed 2019
Shawnee Hills Concessions	31602	K. Vitrano, General Manager of Restaurant, Food & Beverage – Golf	2,000	2,000
Washington Golf Learning Center Clubhouse	31701	B. Vecchio, Golf Course General Manager; M. Johnson, Golf Professional/Instructor & Special Events Manager	500	500
Seneca Concessions	31802	K. Vitrano, General Manager of Restaurant, Food & Beverage – Golf	2,000	2,000
Total Petty Cash F	unds		\$ 64,100	\$ 61,100

RECOMMENDED ACTION:

That the Board of Park Commissioners authorize a revised Change/Petty Fund as listed above.

(d) Professional Services Agreement – RFQu 6335: ODOT LPA Construction Management Support for the Cleveland Metroparks TIGER Projects – Lakefront Reservation

(Originating Sources: Sean E. McDermott, P.E., Chief Planning and Design Officer/ Tammy Oliver, Director of Project Development)

Background:

On May 30, 2017, Cleveland Metroparks executed a federal grant agreement with the U.S. Department of Transportation for a \$7,950,000 Transportation Investment Generating Economic Recovery ("TIGER") grant associated with a suite of projects, collectively titled the Cleveland Metroparks TIGER Projects ("Project"). The Project entails five components: Wendy Park Bridge, Whiskey Island Connector, Red Line Greenway, Cleveland Lakefront Bikeway Connector, and Canal Basin Park Connector. The TIGER grant comprises about half of the overall funding for the Project.

Due to their proximity, the Cleveland Lakefront Bikeway Connector and Canal Basin Park Connector have been packaged together as the Lakefront Bikeway / Canal Basin Park Connectors ("Connectors"). On December 20, 2018, the Board approved the acceptance of Bid #6391 for the construction of the Connectors, which is ready to commence.

In order to start construction on the Connectors, a construction management support agreement is needed to fulfill the requirements set forth by the TIGER grant. As a federal source, the TIGER grant requires the Project components be administered as an Ohio Department of Transportation ("ODOT") Local Public Authority ("LPA") project,

ACTION ITEMS (cont.)

with Cleveland Metroparks as the local sponsor. On March 13, 2018, Cleveland Metroparks issued a Request for Qualifications (RFQu No. 6335) for professional design services and invited qualified design professionals to submit their qualifications for construction management support for the Project. The RFQu was written with the flexibility for firms to submit while only demonstrating interest on the project as a whole or just Wendy Park Bridge alone. One firm, as tabulated below, submitted in this fashion and was subsequently interviewed and ranked.

RFQu Response and Analysis:

Ten (10) firms interested in providing such services responded to RFQu No. 6335.

Qualifications were reviewed by a panel of Cleveland Metroparks staff, including Sean McDermott, Tammy Oliver, Bob Burichin, Jim Kamps, and John Kilgore. Following an interview of four (4) of the firms, and pursuant to Ohio Revised Code section 153.69 the top four (4) firms were ranked in order of most qualified. Quality Control Inspection, Inc., ("QCI") has been identified as the most qualified. QCI's team includes Greenman Pederson, Inc. and CTL Engineering, Inc. OCI's recent history of work includes

ODOT LPA Construction Management Support for the Cleveland Metroparks TIGER Projects Lakefront Reservation RFQu 6335						
Interview Gall Project (wendy Park Shortlist S						
CDM Smith Inc.						
CTL Engineering, Inc.						
DLZ Ohio Inc.						
Greenman Pederson, Inc.						
Hill International, Inc.	X	2	3			
H.R. Gray & Associates, Inc.	X	3	4			
Michael Baker International, Inc. X* N/A		2				
Quality Control Inspection, Inc. X		1	1			
S&ME Inc.						
Terracon Consultants, Inc.						

Indicates interview for Wendy Park Bridge services only

extensive experience with construction management support for a variety of similar projects, including Cleveland Metroparks' Mill Creek and Valley Parkway Connector trails, and their team meets the needs of all required services for the Project. Following the top ranking of QCI, a proposal for the desired services was requested.

Proposal Analysis:

A proposal was requested from QCI to conduct construction management support services for the Connectors portion of the Project. As part of these services, QCI will provide:

- An ODOT Prequalified Construction Engineer Level 2 as the Construction Project Engineer ("CPE") designated in charge of the work;
- Contract administration in accordance with the Construction Contract Administration section of the ODOT LPA Manual;
- A Documentation Clerk to assist the CPE in filing and organizing project documentation; and
- Construction materials testing services.

ACTION ITEMS (cont.)

To complement these services, Cleveland Metroparks will supply its own staff members to fulfill the additional LPA required positions, the Construction Inspector ("CI") and the Person in Responsible Charge ("PIRC"), for the Connectors construction. The Cleveland Metroparks supplied CI will act as a field representative, be in attendance at all times that the contractor is working and will provide reports to QCI's CPE. The PIRC will be the main point of contact for QCI's CPE. Cleveland Metroparks will also supply the Disadvantaged Business Enterprise, Equal Employment Opportunity and Prevailing Wage compliance duties, as required by the LPA process.

The tasks associated with the proposed QCI scope of work are to be performed for an amount not to exceed \$91,682.75. Throughout the process, Cleveland Metroparks staff will regularly monitor QCI's progress.

As this proposal is for services associated with the Connectors only, it is anticipated that staff will return to the Board for the approval of subsequent construction management support contract authorizations for the remaining Project components.

RECOMMENDED ACTION:

That the Board authorize the Chief Executive Officer to enter into a contract with Quality Control Inspection, Inc. as the most qualified firm for RFQu #6335 ODOT LPA Construction Management Support for the Cleveland Metroparks TIGER Projects – Lakefront Reservation, for an amount not to exceed \$91,682.75 for the performance of construction management support services as outlined above in a form acceptable to the Chief Legal and Ethics Officer, pursuant a proposal dated December 27, 2018.

(e) Cleveland Foundation Centennial Lake Link Trail North - Mulberry to Willow Street Bridge: Authorization of Grant Submittal to Clean Ohio Trails Fund (Originating Sources: Sean E. McDermott, P.E., Chief Planning and Design Officer/Sara Byrnes Maier, Senior Strategic Park Planner/Kristen Trolio, Grants Manager)

Background:

Over the last several years Cleveland Metroparks has been actively engaged in developing trails in the city of Cleveland around the lower Cuyahoga River Valley and the Flats neighborhood as part of efforts to construct an off-road trail network to serve the region. The 0.4 mile Cleveland Foundation Centennial Lake Link Trail (CFCT) South and 0.4 mile CFCT North opened in August 2015 and June 2017, respectively. Both trail segments were funded privately through a partnership with The Trust for Public Land and LAND Studio, with generous contributions from The Cleveland Foundation and The George Gund Foundation.

ACTION ITEMS (cont.)

In July 2016, Cleveland Metroparks was awarded a \$7,950,000 Transportation Investment Generating Economic Recovery (TIGER) discretionary grant from The U.S. Department of Transportation, with modal oversight from the Federal Highway Administration (FHWA). The TIGER application was the result of a partnership with The Trust for Public Land and LAND studio, and funds will be used to construct over four miles of new trails, including the Wendy Park Bridge, beginning in 2019.

The Cleveland Foundation Centennial Lake Link Trail North - Mulberry to Willow Street Bridge is a key remaining piece of the trail network that will fill the gap between the completed CFCT North and the TIGER grant-funded Wendy Park Bridge that will break ground this year. This ± 700 ft trail connector project and associated intersection and sidewalk improvements will enable access from the lakefront at Wendy Park on Whiskey Island to the Towpath Trail through via the CFCT and to the other TIGER-funded trail projects (see reference map on page 47).

Cleveland Metroparks is seeking construction funding for the Cleveland Foundation Centennial Lake Link Trail North - Mulberry to Willow Street Bridge in the amount of ±\$397,500 from the Clean Ohio Trails Fund (COTF) grant program, which is administered by the Department of Natural Resources on behalf of the State of Ohio. The total cost of construction for the project is \$530,000. The remaining \$132,500 in local match will be provided by Cleveland Metroparks, partners, and/or private funds.

RECOMMENDED ACTION:

That the Board authorize and agree to submit an application to the Ohio Department of Natural Resources for funding assistance from the Clean Ohio Trails Fund (COTF) grant program in the amount of \pm \$397,500 for the above listed Cleveland Foundation Centennial Lake Link Trail North - Mulberry to Willow Street Bridge project; upon grant award notification, to authorize and agree to obligate matching funds of up to \$132,500, in the approved program year, to satisfactorily complete said project and become eligible for reimbursement under the terms and conditions of the program; and further that the Board authorizes the Chief Executive Officer to enter into agreements and execute any other documents as may be required to accept the grant award; form of document(s) to be approved by the Chief Legal & Ethics Officer; and finally, that the Board authorize a resolution as referenced on page 48.

ACTION ITEMS (cont.)

(f) Modification of Agreement No. 30849 – E. L. Robinson Engineering of Ohio Co., Whiskey Island Connector – Lakefront Reservation

(Originating Sources: Sean E. McDermott, P.E., Chief Planning and Design Officer/ Tammy Oliver, Director of Project Development)

Background:

On June 15, 2017, the Board authorized an agreement with E. L. Robinson Engineering of Ohio Co. ("E. L. Robinson") for planning, environmental engineering, geotechnical services, final engineering and construction engineering associated with the design of the Whiskey Island Connector trail, in accordance with their proposal dated June 9, 2017 for an amount not to exceed \$346,467. Included within the base proposal and initial agreement were a series of potentially necessary tasks delineated as "as-authorized" tasks. On July 6, 2018, Cleveland Metroparks staff authorized an increase to the agreement for additional lighting design in an amount not to exceed \$7,154. Subsequently, on September 18, 2018, the Board approved a modification to the agreement for supplementary design to relocate two water mains and a force main that fell within the footprint of the trail as well as a re-alignment of the east end of the trail, in an amount not to exceed \$38,360 for a total contract cost of \$391,981.

Modification:

Throughout the design process, plans have been submitted to a variety of project partners and utility providers for review and comment, which included Norfolk Southern Corporation ("NS"), Northeast Ohio Regional Sewer District ("NEORSD"), Dominion East Ohio Gas ("Dominion"), and the Cleveland Water Department ("CWD"). As a result of these reviews and coordination, the project has been impacted both positively and negatively and, additional design work is required.

NS has demanded a relocation of the trail slightly north of its planned location. This relocation shifts the trail further on top of an existing NEORSD diversion structure, limiting access to its service hatch. NEORSD has agreed to the revised trail alignment, but is requiring Cleveland Metroparks to design a new service hatch and access system.

In this same section of trail, modifying the alignment to the south of a Dominion distribution gas-line valve avoids potentially costly conflicts with Dominion. In addition, and following extensive discussions with CWD, the re-alignment allows two existing water mains in a portion of the trail to remain in their current location during construction of the trail, with a relocation occurring at a later date in connection with future NEORSD work planned at Westerly Waste Water Treatment Plant, the details and responsibilities of such work are currently being determined.

ACTION ITEMS (cont.)

In total, the additional design work includes re-alignment of the trail at the west end of the project, design of a service hatch on the NEORSD diversion structure and access path, as well as revised approach structures, foundations, truss design, retaining wall and lighting plans for a portion of the trail that was impacted by the re-alignment. E. L. Robinson submitted a proposal on January 4, 2019 for a modification to the agreement in an amount not to exceed \$53,626. As the Whiskey Island Connector is a part of the Transportation Investment Generating Economic Recovery Grant, Ohio Department of Transportation district staff is also required to review the proposal and authorize Cleveland Metroparks to proceed with the modification, which is currently pending.

The base proposal and initial agreement also included minimal construction engineering phase costs, which do not include the full effort required for construction administration services. Staff will return to the Board to modify the agreement at the commencement of construction to include construction administration services once the full scope is identified and the project is bid.

RECOMMENDED ACTION:

That the Board authorize the Chief Executive Officer to execute a modification to the agreement with **E. L. Robinson Engineering of Ohio Co.**, for supplementary design and drawing modifications, for an additional amount not to exceed \$53,626, resulting in a total revised contract amount not to exceed \$445,607. Due to the use of federal funds for the design phase, Cleveland Metroparks must utilize ODOT's standard modification to the agreement. The modification and the form of any additional necessary agreements to be approved by the Chief Legal and Ethics Officer, pursuant to a proposal dated January 4, 2019.

(g) Dinosaur Exhibit at Cleveland Metroparks Zoo in 2020

(Originating Source: Christopher W. Kuhar, Executive Director, Cleveland Metroparks Zoo)

Exhibits of robotic dinosaurs are extremely popular at zoos and other recreational centers, and Cleveland Metroparks Zoo has hosted a successful dinosaur exhibit six times (2003, 2004, 2007, 2009, 2010, and 2013). Over these six exhibitions, we have seen increases in attendance, admission revenue, memberships and gift revenue commission.

Historically the Zoo has utilized pneumatic-powered robotic dinosaurs, but due to the popularity of dinosaur exhibits, advances in technologies have provided the opportunity to utilize electric powered dinosaurs. This is significant, as Cleveland Metroparks Zoo would require infrastructure investment to host another hydraulically-powered exhibit. Moreover, the advances in electric technology have allowed a dinosaur exhibit to be offered to the Zoo at a price significantly lower than previous hydraulically-powered exhibits.

ACTION ITEMS (cont.)

Proposal for 2020 Dinosaur Exhibit

Imagine Exhibitions has proposed an electric-powered dinosaur exhibit entitled "Dinosaurs Around the World." Imagine Exhibitions is the only company to offer an electric-powered dinosaur exhibit to date and, as such, is a sole-source vendor.

The Dinosaurs Around the World exhibit would consist of a minimum of 21 animatronic dinosaurs, to be installed by Imagine Exhibitions. The exhibit would run between the dates of Friday, May 22, 2020 and Sunday, November 1, 2020 at a cost of \$245,000, plus installation and related expenses not to exceed \$35,000. In order to secure this price, Cleveland Metroparks would pay a 20% deposit in 2019, with the balance to be paid in 2020.

RECOMMENDED ACTION:

That the Board authorize the Chief Executive Officer to enter into an Agreement with Imagine Exhibitions, Inc. for an electric dinosaur exhibit between May 22, 2020 and November 1, 2020 for an amount not to exceed \$280,000, including costs, with a deposit of approximately 20% to be paid in 2019 and the balance to be paid in 2020. This contract will be entered into in a form approved by Cleveland Metroparks Chief Legal and Ethics Officer.

AWARD OF BIDS:

RECOMMENDED ACTION:

THAT THE BOARD AUTHORIZE THE FOLLOWING BID AWARDS:

- (a) <u>Commodities Usage Report:</u>
 - Ohio Co-Op #6317: Goodyear Tires (see page 28);
- (b) RFP #6372: 2019 Information Technology Consulting Services (see page 29);
- (c) <u>RFP #6385</u>: Cold Beverage Products and Vending Machine Services (see page <u>31</u>);
- (d) Bid #6390: Uniform Apparel (see page 34);
- (e) <u>Bid #6394</u>: Emerald Necklace Marina Dredging (2019-2021) Rocky River Reservation (see page <u>35</u>);
- (f) Ohio Co-Op #6404: Goodyear, Bridgestone & Michelin Tires (see page 37);
- (g) GSA Co-Op #6405: Learning Management System (see page 38); and
- (h) <u>Co-Op #6408</u>: **Information Technology Equipment and Services** (see page <u>39</u>).

AWARD OF BIDS (cont.)

<u>COMMODITIES USAGE REPORT</u> - "In the event the original estimate exceeds 90% consumption, an action item will be presented to the Board."

OHIO CO-OP #6317 SUMMARY:

GOODYEAR TIRES for various equipment and vehicles to be supplied on an "as needed" basis from February 1, 2018 through January 31, 2019 to various locations throughout Cleveland Metroparks

ORIGINAL ESTIMATE \$75,000

(90% = \$67,500)

The estimated encumbrance was based upon a one (1) year spend of Goodyear tires throughout the Park District. With the increase replacement of tires for vehicles and equipment, additional funding is required. The requested commodity adjustment pays current invoices and anticipates remaining orders through January 31, 2019.

ORIGINAL AWARD (12/14/17) \$75,000 Additional Consumption/Final "Close-out" Estimate (1/31/19) 10,000 REVISED TOTAL AWARD: \$85,000

RECOMMENDED ACTION:

That the Board authorize the Chief Executive Officer to amend Resolution No. 17-12-189 to accommodate usage in excess of the original estimate as follows:

No. 17-12-189:

It was moved by Vice President Berry, seconded by President Rinker and carried, to award of Ohio Co-Op #6317 for the purchase of Goodyear tires for various equipment and vehicles from Conrad's Wholesale Tire, Wingfoot Commercial Tire Systems/Goodyear, and Sylvester Truck & Tire for a total amount of \$75,000 \$85,000 in full utilization of the State of Ohio Cooperative Agreement, Contract Number RS901417 and Cleveland Metroparks purchasing policies.

Vote on the motion was as follows:

Ayes: Ms. Berry and Mr. Rinker.

Nays: None.

AWARD OF BIDS (cont.)

RFP #6372 SUMMARY: 2019 INFORMATION TECHNOLOGY CONSULTING SERVICES

HIGHLIGHTS AT A GLANCE
2018 Expenditures = \$110,000
2019 Estimate = \$150,000

Background

Currently, Information Technology Services (ITS) hires outside IT consultant firms on a temporary basis to supplement the efforts of information technology contractors/companies on individual projects, such as web development and system administration services.

This recommendation provides the availability for ITS on relevant projects or initiatives to seek consultant services on an "as needed" basis for a one (1) year period beginning January 1, 2019 through December 31, 2019 with an option to renew for up to two (2) additional one-year terms. The objective is to garner the most appropriate consultant(s) that are best suited for the desired project(s).

The following is a summary of the consultants that responded to the RFP. The RFP detailed potential consulting projects under the headings of: Web Development, Database Administration, Information Security, Telecommunications/Communications, System Administration, and other Information Technology Services. Although there were many objectives, it was determined to choose consultants that were most critical/beneficial for networking or system administration consulting services.

As a result, the top consultants listed below were ranked based on: capabilities/biographies, prior work history, and pricing. Due to the complexity of IT projects, it is likely projects may be awarded to one or more consultants. Consultant(s) selection will be based on relevant criteria to the particular project. ITS staff will request a price proposal by the appropriate vendor and initiate a contract for said vendor.

Anticipated Vendors (include, but are not limited to):

- DevCare Solutions
- Global Solutions Group
- COGENT Infotech Corp
- Logicalis
- Systems Soft Technologies
- Swift Strategic Solutions
- Vertex Computer Systems
- V Group
- V2 Technology
- Securance LLC
- Avvenire Solutions

AWARD OF BIDS (cont.)

*Please note other vendors/consultants may be chosen throughout 2019 through the State of Ohio Cooperative Contract or another cooperative agreement available to government municipalities.

Cleveland Metroparks reserves the right to not award any contracts to any of the consultants listed above.

RECOMMENDED ACTION:

That the Board authorize the Chief Executive Officer to enter into an agreement, in a form approved by the Chief Legal & Ethics Officer, between Cleveland Metroparks and various consultants listed and summarized above, and maintained in the proposal file for RFP #6372, for a one (1) year period beginning January 1, 2019 through December 31, 2019, with an option to renew for two (2) additional one-year terms, with a total one (1) year cost not to exceed \$150,000. In the event the log of consumption approaches 90 percent of the estimate, an action item will be presented to the Board requesting an increase.

AWARD OF BIDS (cont.)

RFP #6385 SUMMARY: COLD BEVERAGE PRODUCTS AND VENDING MACHINE SERVICES

Background

Cleveland Metroparks solicited proposals from qualified proposers interested in providing exclusive cold beverage products, cold beverage/vending services, and cold beverage vending machines. Cleveland Metroparks sought proposers with considerable experience in providing this type of product and service. Cleveland Metroparks seeks to enter into a consecutive five and a half (5 ½) year contract with a potential three (3) year renewal. The renewal term is subject to formal negotiation between the parties and will be granted in Cleveland Metroparks sole discretion.

"Cold beverage" means any non-alcoholic carbonated and non-carbonated cold beverage in a bottle, can, box, or post-drink mix from a fountain drink dispenser including soft drinks, isotonic beverages, teas, energy drinks, waters, enhanced waters, high-end specialty drinks, milks, dairy drinks, and juices. If the successful proposer is unable to provide a particular product to meet consumer demand, Cleveland Metroparks reserves the right to provide a product from another vendor other than the proposer.

"Equipment" means the following types of equipment owned and operated by the proposer and used to sell or dispense beverages including, but not limited to, full service vending machines, beverage coolers, and fountain service equipment.

Proposals Received in Response to RFP#6385:

Cleveland Metroparks received proposals from two (2) internationally recognized cold beverage suppliers: 1) ABARTA Coca-Cola Beverages and 2) PepsiCo Foodservice. The following two vendor proposals each met the required RFP criteria.

The proposals are summarized as follows:

	<u>ABARTA</u>	<u>PepsiCo</u>
Financial Support	Corporate Sponsorship: \$120,000 Marketing Support: \$5,000	Corporate Sponsorship: \$150,000 Marketing/Potential Incentives: \$15,000 - \$75,000
Proposal summary	 Service response time: no commitment Sustainability commitment aligns with Cleveland Metroparks mission Financial support depends on minimum volume purchased for the term of the contract In-store promotions with retail partners Truck wrap marketing support All new equipment 4% increase on product annually All Point of Sale needs Willingness to allow Cleveland Metroparks Zoo to explore alternative water products for guests Competitive beverage and product supply pricing Sponsorship based on minimum purchased volume. For example: if we miss volume by 10%, sponsorship reduced by 10% 	 Service response time: 4-24 hours Sustainability commitment aligns with Cleveland Metroparks mission Purchasing incentives to support our future growth based on annual purchasing volume Utilization of existing market resources to promote Cleveland Metroparks All new equipment Better yield on fountain beverage product (5.0:1) 4% increase on product annually All Point of Sale needs Willingness to allow Cleveland Metroparks Zoo to explore alternative water products for guests Competitive beverage and product supply pricing
Total Services	\$125,000	\$150,000 - \$225,000

AWARD OF BIDS (cont.)

Evaluation of Proposal

To provide Cleveland Metroparks with cold beverage and vending services throughout the Park District, Cleveland Metroparks issued RFP #6385 to seek proposals for a *five and one half year* (5 ½) *contract term.* In reviewing the submitted proposals, Cleveland Metroparks staff considered the following criteria:

- Equipment and Variety:
 - Variety of product selection with focus on healthy options, sustainability, and service quality;
 - o New, state of the art, innovative equipment selections; and
 - o Proposal shall include a detailed description and specifications of proposed equipment, along with a schedule for machine maintenance.
- Marketing value:
 - Clear outline of the marketing support Proposer will provide to Cleveland Metroparks supporting Cleveland Metroparks' marketing efforts and enhance its brand exposure in Northeast Ohio.
- Corporate Sponsorship value
- Product Cost:
 - Proposal shall provide a detailed proposed product list with product pricing by size
- Historical Experience:
 - o Relevant projects of a similar nature, in particular cost and scope, and projects completed in Park Districts or for other government entities. Include:
 - o A description of the project and the products and services your company provided for the project, including key staff and roles;
 - Start and completion dates for each project, along with corporate sponsorship value;
 - Name, title and telephone number of the client contact most familiar with your services on the project; and
 - o History of collaboration between the Park District/Government Entity and your company.

Based on the above criteria, staff recommends PepsiCo Foodservice as the vendor of choice for the Cold Beverage Products and Vending Machine Services contract for the following reasons:

- Higher Corporate Sponsorship value;
- Higher marketing support promoting our brand to Northeast Ohio;
- A commitment to specific and responsive service maintenance standards which is critically important in Cleveland Metroparks fulfilling its core value of "guest focus";
- Purchasing incentives to support our future growth; and
- Agreement to not possess exclusivity over water sales and willingness to allow Cleveland Metroparks Zoo to explore alternative and more sustainable water solutions for guests which is critically important in Cleveland Metroparks fulfilling its core value of "sustainability."

AWARD OF BIDS (cont.)

RECOMMENDED ACTION:

That the Board authorize the Chief Executive Officer to enter into an agreement, in a form approved by the Chief Legal & Ethics Officer, between Cleveland Metroparks and PepsiCo Foodservice for its best proposal, as summarized above and maintained in the proposal file for RFP #6385, for the Cold Beverages Products and Vending Machine Services for a five and one half year (5 ½) contract term beginning on or about July 1, 2019 through on or about December 31, 2024, with an option to renew for three (3) additional years in Cleveland Metroparks sole discretion.

AWARD OF BIDS (cont.)

BID #6390 SUMMARY:

UNIFORM APPAREL to be ordered bi-annually (bulk) and with the option to be supplied on an "as needed" basis to various locations throughout Cleveland Metroparks, for a one (1) year period, beginning January 1, 2019 through December 31, 2019, with an option to renew for two (2) one (1) additional years.

HIGHLIGHTS AT A GLANCE
2018 Expenditure - \$240,000
2019 Estimate - \$250,000

This bid requires the awarded bidders to provide specified uniform apparel to Cleveland Metroparks to be ordered bi-annually (bulk) and with the option to be supplied on an "as needed" basis from January 1, 2019 through December 31, 2019 with an option to renew for two (2) one (1) additional years. This method is intended to insure quality control, performance, and service standards.

Staff worked diligently throughout 2018 to provide an all-inclusive list of apparel (excluding resale apparel, Aquatics, and Rangers) and reduced the number of items from ± 550 to ± 100 to be sourced through a bid. While the recommendation is for a split award, it is not entirely a "low bid" only that establishes the split. Factors such as quality, standardization, online ordering and payment capabilities, etc. were established to render lowest and best.

Also, new in 2019, staff will place two (2) bulk orders (spring and fall) and with the option for staff to have the availability to buy on an "as needed" basis.

The entire spreadsheet, recording all bids and alternatives submitted, is on file in the Office of Procurement.

Bids were received by four (4) bidders including,

- B.P. Britches
- Riddell
- PROforma 3rd Degree Marketing
- Patrick Lenehan & Associates (ProForma)

A split award will be recommended to B.P Britches and PROforma 3rd Degree Marketing.

RECOMMENDED ACTION:

That the Board authorize a split award, as noted in the bid summary and at the unit prices set forth in the Bid #6390, to the following lowest and best bidders: **B.P. Britches and PROforma 3rd Degree Marketing, for a total amount not to exceed \$250,000,** to be ordered bi-annually and the option to supplied "as needed" for a period beginning January 1, 2019 through December 31, 2019, with an option to renew for two (2) one (1) additional years. In the event the log of consumption approaches 90 percent of the estimate, an action item will be presented to the Board requesting an increase. In the event a vendor cannot satisfy the bid, the award will be given to the bidder who the Board, in its discretion, has reflected in the minutes as being the next lowest and best bidder who can satisfy the bid. The difference in cost and all related costs to the difference will be assumed by the original bidder and/or surety.

AWARD OF BIDS (cont.)

<u>BID # 6394 SUMMARY</u>: EMERALD NECKLACE MARINA DREDGING, YEARS 2019, 2020, 2021 – ROCKY RIVER RESERVATION

(Originating Sources: Sean E. McDermott, P.E., Chief Planning and Design Officer/John C. Kilgore, P.E., Manager of Facilities Engineering)

Background:

The U.S. Army Corps of Engineers (USACE) previously maintained Rocky River's main (Federal) channel from Lake Erie to the Cleveland Metroparks boat launching ramps at the Emerald Necklace Marina. The Federal channel runs down the middle of the river but does not extend all the way to the shoreline bulkheads at the marina or the boat launching ramps. In addition, the large amount of sediment deposited at the marina requires annual removal in order to stay open for dockage and boat launching. Therefore, in order to keep the marina in service, Cleveland Metroparks must perform a dredging project each year. The amount of material dredged each year is dependent on the pattern of river deposition from the previous year's storms and river flow. In 2016, Cleveland Metroparks bid a three-year contract for dredging services, which expired in 2018. Recent history of the dredging program is summarized as follows:

Year	Mobilization	Dredging Amt.	Unit Price	Total
2016	\$17,000	4,500 cu. yards	\$8.85/cu.yd.	\$56,825
2017	\$17,510	0 cu. yards	\$9.10/cu.yd.	\$0
2018	\$18,050	3,775 cu. yards	\$9.40/cu.yd.	\$53,535
Three Year Tota	al			\$110,360

2019 – 2021 Bid Proposal:

There are schedule time limits imposed by the USACE Permit so as not to interfere with fish stocking and migration, which are reviewed and adjusted each year. In 2019, it is anticipated that the USACE Permit will allow all of the dredging to take place within the first three weeks of April. In addition, the Permit allows the dredged sediment to be barged to an approved zone in Lake Erie where it will replenish local beaches. The restricted size of the marina and water depth precludes large dredging operations. There are a limited number of specialty contractors in this region who service small boat marinas along Lake Erie.

Based on the estimated maximum not to exceed dredging amount of 4,000 cubic yards, the cost estimate used for bidding purposes averaged \$65,500 per year. The mobilization cost, included with the Base Bid amounts, includes a required temporary turbidity curtain placed in the dredging zone to reduce suspended sediment in the downstream section of the river. Cleveland Metroparks will only pay for sediment actually removed and documented, plus the mobilization charge. The 2019 cost represents a Base Bid, with 2020 and 2021 bids as Alternates 1 and 2, respectively, to allow the options of single year or multiple year awards.

AWARD OF BIDS (cont.)

Bid Results:

On December 21, 2018, the following sealed bids were received for Bid #6394 – Emerald Necklace Marina Dredging, Years 2019, 2020 and 2021, Rocky River Reservation:

BID #6394						
Emerald Necklace Marina	Emerald Necklace Marina Dredging, Years 2019, 2020 and 2021, Rocky River Reservation					
Bidder: 2019 Base Bid: 2020 Alt 1: 2021 Alt 2: Total Bid:						
Geo. Gradel Co.	\$57,500	\$59,000	\$60,500	\$177,000		
Huffman Equipment Rental and Contracting, Inc.	\$60,000	\$61,000	\$62,000	\$183,000		

Engineer's Estimate for a Three-Year Total = \$196,500

Bid Analysis:

The lowest and best bid received was from Geo. Gradle Co. Staff recommends that the contact be awarded to Geo. Gradle Co. as the bidder that can perform the Base Bid and Base Bid Mobilization for 2019, plus Alternate No. 1 for the year 2020 and Alternate No. 2 for the year 2021. This company has been in business since 1903 and performed the last dredging contract at Emerald Necklace Marina. They have the proper equipment to perform the subject work.

RECOMMENDED ACTION:

That the Board authorize the Chief Executive Officer to enter into a contract with **Geo. Gradel Co.** as the lowest and best bidder for **Bid** #6394 – **Emerald Necklace Marina Dredging, Years 2019, 2020 and 2021, Rocky River Reservation**, Base Bid plus Alternate 1 and Alternate 2 for a combined not to exceed \$177,000, at unit prices reflected as bid. Form of the contract to be approved by the Chief Legal and Ethics Officer.

AWARD OF BIDS (cont.)

OHIO CO-OP #6404 SUMMARY:

GOODYEAR, BRIDGESTONE, and MICHELIN

TIRES for various equipment and vehicles to be supplied on an "as needed" basis from February 1, 2019 through January 31, 2020 to various locations throughout Cleveland Metroparks

HIGHLIGHTS AT A GLANCE	
2018-2019 Expenditures = \$85,000	
2019-2020 Estimate = \$95,000	

Background:

Cleveland Metroparks purchases Goodyear tires for various equipment and vehicles throughout the Park District. Staff recommends leveraging the State of Ohio Cooperative Agreement, Contract Number RS901417, for a one (1) year period beginning February 1, 2019 through January 31, 2020 to fulfill these needs.

Anticipated vendors (include, but are not limited to):

- Goodyear Tires
- Express Goodyear Tires
- Sylvester Truck and Tire

RECOMMENDED ACTION:

That the Board authorize the award of Ohio Co-Op #6404 for the purchase of Goodyear, Bridgestone, and Michelin Tires for various equipment and vehicles, for a total amount of \$95,000 in full utilization of the State of Ohio Cooperative Agreement, Contract Number RS901417 and Cleveland Metroparks purchasing policies. In the event the log of consumption approaches 90 percent of the estimate, an action item will be presented to the Board requesting an increase.

AWARD OF BIDS (cont.)

GSA CO-OP ORC 125.04 #6405: LEARNING MANAGEMENT SYSTEM

Background

In 2016, Human Resources and Risk Management purchased Oswald OnTrack (online training system) to address the need for online compliance training and record keeping. Although OnTrack worked for our need at the time, it no longer offers the necessary functionalities required by Cleveland Metroparks.

Cleveland Metroparks is seeking to purchase a full Learning Management System (LMS) for a three (3) year period beginning February 1, 2019 through January 31, 2022, with an option to renew for three (3) additional years. The new system will deliver eLearning, manage classroom-based instructor led training events, maintain training records, track training, and produce on demand compliance training reports. In addition, Cleveland Metroparks would also like the ability to create customized eLearning content, exams, and surveys in the new system.

The exams and surveys may be connected to either eLearning courses and/or instructor-led events. Furthermore, the new system must also be compatible and connect to ADP Enterprise; the current Human Resources Information System.

Cleveland Metroparks's Human Resources team is able to obtain the LMS it needs from Instructure for approximately \$70,000 less than the GSA accepted cooperative agreement price. In order to ensure it was getting the best product at a reasonable price, Human Resources obtained quotes from four companies: ADP, Cornerstone, Instructure, and NeoGov.

Bridge Learn by Instructure was identified as the most complete, comprehensive and ultimately best system for Cleveland Metroparks. They are in full cooperation with GSA contract number GS-35F-0247V and ORC125.04 as filed in the Procurement office.

RECOMMENDED ACTION:

That the Board authorize the Chief Executive Officer to enter into an agreement, in a form approved by the Chief Legal & Ethics Officer, between Cleveland Metroparks and Instructure in an amount not to exceed \$120,780, as summarized above and maintained on file for GSA Co-Op ORC 125.04 #6405, for the Learning Management System for a three (3) year period beginning February 1, 2019 through January 31, 2022, with an option to renew at Cleveland Metroparks sole discretion for additional three year period from February 1, 2022 through January 31, 2025. In the event the log of consumption approaches 90 percent of the estimate, an action item will be presented to the Board requesting an increase.

AWARD OF BIDS (cont.)

CO-OP #6408 SUMMARY: INFORMATION TECHNOLOGY EQUIPMENT AND

SERVICES for a one (1) year period beginning January 1, 2019 through December 31, 2019

HIGHLIGHTS AT A GLANCE
2018 Expenditure - \$300,000
2019 Estimate - \$350,000

This recommendation makes available certain equipment and services on an "as-needed" basis for a one (1) year period beginning January 1, 2019 through December 31, 2019 to the Information Technology Department (ITS) for the purchase of multiple items which may include but are not be limited to: desktop computers, laptops, servers, storage area network (SAN) storage devices, switches, firewall, phone system equipment, wireless equipment, and other related technologies and services.

In 2018, multiple items were procured from various vendors such as: Dell, Logicalis, CDWG, MCPc, and Integrated Precision Systems. The purchases from these vendors approved in this summary are part of a cooperative agreement (*e.g.*, either the State of Ohio, GSA pricing, or other purchasing cooperative programs).

The award will provide flexibility to purchase from various vendors based on need and availability. Furthermore, this recommendation will allow the ITS Department to purchase products more quickly and efficiently on state term or other purchasing cooperatives.

Vendors and Possible Equipment/Services (included but not limited to):

- **Dell (1675):** Cleveland Metroparks generally does two bulk purchases one at the beginning of the year and one at the end that is focused on desktop computers, laptops, etc. In addition, Networking Operations will purchase servers, additional storage, and other network equipment needed with various purchases done throughout the year.
- Logicalis (2264): Network switches, wireless access points, routers, firewalls, and necessary VoIP equipment.
- CDWG (1445): Anti-Virus Software, Renewals of various hardware and software, Microsoft Surface Devices, and other various technologies.
- MCPc (2325): Microsoft Software, Endpoints (desktops, laptops), and various hardware.
- Integrated Precision Systems (IPS) (4305): Access Control systems, security cameras, gate and door access.

RECOMMENDED ACTION:

That the Board approve the purchase of **Information Technology Equipment & Services** per Co-Op #6408 for a one (1) year period beginning January 1, 2019 through December 31, 2019, for a total cost not to exceed \$350,000. In the event the log of consumption approaches 90 percent of the estimate, an action item will be presented to the Board requesting an increase.

SERVICES (\$10,000 - \$50,000) ACQUIRED SINCE LAST BOARD MEETING (Presented 1/17/19)

Cleveland Metroparks By-Laws, Article 5 (Procurement), Section 4 (a), as revised and approved by the Board of Park Commissioners on January 10, 2013, "The CEO is authorized to enter into contracts and contract amendments for construction, change orders, and to purchase equipment, goods and services, and real estate, without prior approval of the Board in each instance, if the cost of the contract or contract amendment, for any single project, or the amount of the purchase, does not exceed \$50,000. Any contracts where the cost exceeds \$10,000 or any purchase where the amount exceeds \$10,000, and approved by the CEO, shall be reported to the Board at its next regularly scheduled meeting following the execution of said contract or said purchase," the following is provided:

REF. NO. / ITEM – SERVICE	VENDOR	<u>COST</u>	PROCEDURE
Three (3) nonpoint source implementation for strategies for Willow Lake, Chippewa Creek and Cuyahoga-Independence Hydrologic Unit Codes (HUC's).	West Creek Conservancy	\$20,000.00	(3)
Customized cable hinge swing and annual maintenance for Edgewater Beach House.	Manka + Yusko Public Art	\$26,800.00	(3)
Window washing services for various locations throughout Cleveland Metroparks for a one (1) year period beginning January 1, 2019 through December 31, 2019.	Crystal Clear Building Services	\$18,250.00	(7)
2019 Jeep Grand Cherokee.	Haasz Automall	\$43,667.50	(7)
Legal advertisements with Cleveland Plain Dealer and Cleveland.com for a one (1) year period beginning February 1, 2019 through January 31, 2020.	Advance Ohio Media, LLC	\$25,000.00	(3)
Master rain gardener program includes Train the Trainer and five (5) week residential workshops and materials.	Washtenaw County, MI	\$13,600.00	(3)
2019 annual institutional renewal membership fee for Species 360 for Zoo.	Species 360	\$21,372.42	(3)

<u>SERVICES (\$10,000 - \$50,000) ACQUIRED</u> (cont.)

REF. NO. / ITEM – SERVICE	VENDOR	COST	PROCEDURE
Various Caterpillar equipment rental, purchases and services for 2019.	Ohio Cat	\$50,000.00	(2)
Fuel infrastructure maintenance, inspection and installations for 2019.	Collins Equipment	\$50,000.00	(2)
Janitorial cleaning for VisCom and carpet (broadloom) cleaning for various locations throughout the park for a one (1) year period beginning January 1, 2019 through December 31, 2019.	Ozone Cleaners, LLC	\$20,000.00	(7)
2018 Ford F150 Police Responder Pickup Truck for Rangers.	Lebanon Ford	\$37,896.00	(7)
2019 Ranger uniform apparel.	Shuttler's Uniforms	\$20,000.00	(7)
2019 Ranger uniform apparel.	Galls	\$20,000.00	(7)
Various Calloway golf balls, equipment, accessories, and apparel for golf resale.	Callaway Golf	\$26,394.64	(4)
Various nuts, bolts and hardware for Fleet on an "as needed" basis for 2019.	Winzer USA	\$20,000.00	(2)
Tree and invasive plant removal at Lakefront Reservation.	Davey Resource Group	\$12,305.00	(6)
Earnest deposit for escrow for K. Hovnanian Highland Ridge property in Euclid Creek Reservation.	Surety Title Agency, Inc.	\$50,000.00	(3)
2019 program service and support fees for CPR/FA training, swim lessons and lifeguard certifications.	American Red Cross	\$25,444.00	(3)

SERVICES (\$10,000 - \$50,000) ACQUIRED (cont.)

<u>REF. NO. / ITEM – SERVICE</u>	<u>VENDOR</u>	COST	PROCEDURE			
2019 Workers' Compensation Third Party Administrator.	KKSG & Associates, Inc.	\$19,600.00	(7)			
============= KEY TO TERMS ============						

- (1) "BID" Formal bid invitations sent and advertised in *The Plain Dealer* 15 days preceding the bid opening.
- (2) "COOPERATIVE" Purchased through cooperative purchasing programs i.e. State of Ohio, US Communities, etc.
- (3) "SOLE SOURCE" Purchased from one source as competitive alternatives are not available.
- (4) "PROPRIETARY" Merchandise purchased for resale directly from the brand's manufacturer.
- (5) "PROFESSIONAL SERVICE" Services of an accountant, architect, attorney at law, physician, professional engineer, construction project manager, consultant, surveyor or appraiser as outlined under Article 5, Sections 1-4 of the Board By Laws and defined by ORC 307.86.
- (6) "COMPETITIVE QUOTE (up to \$10,000)" Originally estimated \$10,000 or less, quoted by three vendors.
- (7) "COMPETITIVE QUOTE (over \$10,000 to \$50,000)" Chosen through the accumulation of three written quotes.

CONSTRUCTION CHANGE ORDERS OR AMENDMENTS TO PROFESSIONAL SERVICE CONTRACTS (1/17/19)

Pursuant to Cleveland Metroparks By-Laws, Article 5 (Procurement), Section 4 (b) and (c), as revised and approved by the Board of Park Commissioners on January 10, 2013, "...the CEO is not authorized to enter into any change orders to construction contracts, without prior approval of the Board in each instance, except that the CEO is authorized to enter into change orders to construction contracts, without prior approval of the Board in each instance, where the additional cost is less than THE LESSER OF: (i) \$50,000, or (ii) ten percent (10%) of the cost of the contract. Each change order by the CEO under this Article shall be reported to the Board at the next meeting of the Board following the execution of said change order."

(c). "Amendment to Professional Service Contract. For professional service contracts greater than \$50,000, the CEO is not authorized to enter into any amendment to professional services or other special services agreement, without prior approval of the Board in each instance, except that the CEO is authorized to enter into amendments to professional services and other special services agreements for additional fees, without prior approval by the Board in each instance, where the additional fees for the agreement by the CEO pursuant to this Section, aggregate less than THE LESSER OF: (i) \$50,000, or (ii) ten percent (10%) of the cost of the agreement. Each amendment by the CEO under this Section shall be reported to the Board at the next meeting of the Board following the execution of said amendment.", the following is provided:

<u>Contract</u>	Item/Service	<u>Vendor</u>	Change Order
			or Amendment
2018 Tree Removal at Huntington, North Chagrin, and South Chagrin Reservations Revised Contract Amount: Change Order No. 1 adds \$74,400 and revises total to \$75,800.00	Additional tree removal at Huntington Reservation	VanCuren Services, Inc.	Change Order #1

RESOLUTION NO. 19-01-001

ve been reviewed as to legality of	

Attest:
Chief Financial Officer
BE IT RESOLVED, that the payment of the following items, which may include Then and Now Certificates, are ratified by the Board of
Park Commissioners. All expenditures have been reviewed and approved for payment by the Chief Financial Officer and Chief
Executive Officer in accordance with the by-laws of the Board of Park Commissioners.
Checks dated December 14, 2018 in the amount of \$1,283,979.20
Checks dated December 21, 2018 in the amount of \$178,325.67
Checks dated December 28, 2018 in the amount of \$666,871.59
Checks dated January 4, 2019 in the amount of \$392,242.59
Net Payroll dated November 25, 2018 to December 8, 2018 in the amount of \$1,226,379.08
Withholding Taxes in the amount of \$305,330.98
Net Payroll dated December 9, 2018 to December 22, 2018 in the amount of \$1,218,934.83
Withholding Taxes in the amount of \$291,366.95
Net Payroll dated December 31, 2018 in the amount of \$5,969.24
Withholding Taxes in the amount of \$476.71
Bank Fees/ADP Fees in the amount of \$22,347.39
ACH Debits (First Energy; Sales Tax) in the amount of \$150,690.14
Visa/Travel Purchasing Card dated December 2, 2018 to January 5, 2019 in the amount of \$704,342.47
Total amount: \$6,447,256.84

Chief Executive Officer

President of The Board of Park Commissioners

Attest:_____

RECOMMENDED ACTION:

That the Board of Park Commissioners approves **Resolution No. 19-01-001** listed above.

INFORMATION/BRIEFING ITEMS/POLICY.

a. Chief Executive Officer's Employee Guest(s)

(Originating Source: Brian M. Zimmerman, Chief Executive Officer)

Douglas E. Ralston, Grounds Maintenance – Euclid Creek Reservation

Douglas Ralston is a Grounds Maintenance employee whose career at Euclid Creek Reservation began in December 2017. Prior to joining the Euclid Creek team, Douglas was employed as seasonal employee at Lakefront Reservation. His previous experience includes working as a Material Handler for FedEx Express at Cleveland Hopkins Airport. While in this position he was responsible for loading and unloading FedEx aircraft, containers and vehicles. He demonstrated teamwork and communication skills when working with managers and associates and followed all safety procedures while using equipment and performing tasks on the FedEx ramp. Douglas also has experience working as a Gas Attendant/Light Repair Mechanic for Broadview Schaaf Marathon. Douglas has a Class B Commercial Driver's License with air brakes and tanker endorsements; a Certificate in Automotive Technology from Lorain County Joint Vocational School in Oberlin, Ohio; and a License in Airframe & Powerplant Mechanics from Vincennes University in Indianapolis, Indiana.

RESOLUTION RECOGNIZING THE RETIREMENT OF MARGARET H. BENDER-WALKER

WHEREAS, Margaret H. Bender-Walker has served Cleveland Metroparks for more than 27 years; and,

WHEREAS, Margaret H. Bender-Walker has devoted these years of service utilizing her knowledge, skills and abilities as a Ranger, Ranger Sergeant, and Ranger Lieutenant; and,

WHEREAS, Margaret H. Bender-Walker was assigned to protect and preserve lands and facilities, ensure visitor safety, deter violators of park rules and laws of the State of Ohio, and supervise law enforcement personnel; and,

WHEREAS, Margaret H. Bender-Walker has provided superior service and law enforcement to the community through proactive, innovative and unbiased practices; and,

WHEREAS, Margaret H. Bender-Walker has made valuable contributions during her career which include serving as a traffic unit member, detective, Field Training Coordinator, Ranger Dispatch supervisor, and member of the Internet Crimes Against Children's Task Force and the Cuyahoga County Sexual Assault Response Team; and,

WHEREAS, Margaret H. Bender-Walker has attended numerous training opportunities, obtained Master Criminal Investigator certification, and utilized the acquired skills to make valuable contributions in her law enforcement position; and,

WHEREAS, Margaret H. Bender-Walker demonstrated a spirit of cooperation when she assisted Natural Resources staff with deer population management, and when she served on the Personnel Committee and Diversity Advisory Council; and,

WHEREAS, Margaret H. Bender-Walker's professionalism, dedication and positive representation has been an asset to the Ranger Department as evidenced by her letters of commendation. Margaret Bender-Walker's commitment and hard work have been appreciated by members of the Ranger Department and will not be forgotten.

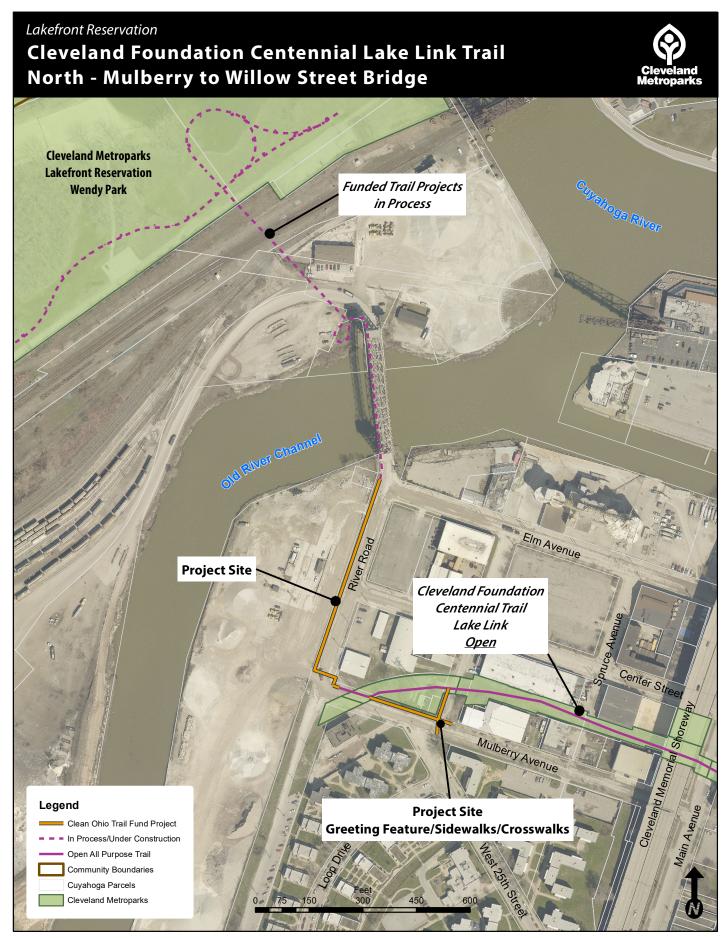
NOW, THEREFORE, BE IT RESOLVED, that the Board of Park Commissioners of Cleveland Metroparks expresses its sincere appreciation to Margaret H. Bender-Walker for her years of service and dedication in serving the citizens of Greater Cleveland.

Debra K. Berry

When K. B

President, Board of Park Commissioners

Brian M. Zimmerman Chief Executive Officer



Resolution Authorizing Application to the Clean Ohio Trails Fund for the Cleveland Foundation Centennial Lake Link Trail North - Mulberry to Willow Street Bridge January 17, 2019

WHEREAS, the State of Ohio, through the Ohio Department of Natural Resources, administers financial assistance for public recreation purposes, through the Clean Ohio Trails Fund (COTF);

WHEREAS, Cleveland Metroparks desires financial assistance under the Clean Ohio Trails Fund; and

WHEREAS, Cleveland Metroparks desires to construct a ±700 ft all purpose trail and associated intersection and sidewalk improvements, known as the Cleveland Foundation Centennial Lake Link Trail North - Mulberry to Willow Street Bridge, located in the city of Cleveland.

NOW THEREFORE, be it resolved by the Board of Park Commissioners of the Cleveland Metropolitan Park District as follows:

- 1. That the Board of Park Commissioners of the Cleveland Metropolitan Park District approves filing an application for the Clean Ohio Trail Fund financial assistance program.
- 2. That Brian M. Zimmerman, Chief Executive Officer, is hereby authorized and directed to execute and file an application with the Ohio Department of Natural Resources and to provide all information and documentation required to become eligible for possible funding assistance.
- 3. That the Board of Park Commissioners of the Cleveland Metropolitan Park District does agree to obligate the funds required to satisfactorily complete the proposed project as described in the board action and become eligible for reimbursement under the terms and conditions of the Clean Ohio Trails Fund program.

Debra K. Berry, President Board of Park Commissioners Cleveland Metropolitan Park District



 12/14/2018 07:30
 Cleveland Metroparks

 ask
 A/P CASH DISBURSEMENTS

 P 1

 apcshdsb

CASH ACCOUNT: 0000000 10 CCK NO CHK DATE TYPE V		JCHER INVOICE	INV DATE PO CHECK RUN	NET
			INVOICE DTL DESC	
261883 12/14/2018 PRTD Invoice: 13237201946		13237201946	09/20/2018 20182227 12/14/18 LITTLE MET CLUBHOUSE RFP#5516	135.40
			CHECK 261883 TOTAL:	135.40
261884 12/14/2018 PRTD Invoice: P 134746	17 ABC FIRE INC	P 134746	12/03/2018 20183882 12/14/18 EXTINGUISHER INSPECTION-SENECA TURF	38.70
Invoice: P 134792		P 134792	12/04/2018 20183881 12/14/18 HOOD INSPECTIONS - SHAWNEE CONCESSION	55.65
Invoice: P 134793		P 134793	12/04/2018 20183881 12/14/18 HOOD INSPECTIONS - SENECA CONCESSION	61.05
			CHECK 261884 TOTAL:	155.40
261885 12/14/2018 PRTD Invoice: 12-492	32 ADVANCED FRYER SOLUT	12-492	12/05/2018 20181129 12/14/18 MERWIN'S WHARF FRYER MGMT.SERVICE	158.00
			CHECK 261885 TOTAL:	158.00
261886 12/14/2018 PRTD Invoice: 3085178315	1170 AMERIGAS PROPANE LP	3085178315	11/24/2018 20183794 12/14/18 CYLINDER PROPANE-ROCKY RIVER	43.29
Invoice: 804022292		804022292	10/31/2018 20181064 12/14/18 HEATING PROPANE-SENECA	556.44
Invoice: 804042605		804042605	11/30/2018 20183863 12/14/18 HEATING PROPANE-BNC	738.01
Invoice: 804065552		804065552	12/06/2018 20183751 12/14/18 HEATING PROPANE-SENECA	531.29
			CHECK 261886 TOTAL:	1,869.03
261887 12/14/2018 PRTD Invoice: 996023687	1199 ARAMARK UNIFORM SERV	996023687	11/21/2018 20172568 12/14/18 R.RIVER FRONT BLDG.MAT SERVICE	124.25
Invoice: 996023688		996023688	11/21/2018 20172568 12/14/18 R.RIVER BACK BLDG.MAT SERVICE	179.50
Invoice: 996028349		996028349	12/05/2018 20172513 12/14/18 EUCLID MAT SERVICE	17.50
Invoice: 996028348		996028348	12/05/2018 20172513 12/14/18 WILDWOOD MAT SERVICE	9.80
		996028414	12/05/2018 20172604 12/14/18	13.29



 12/14/2018 07:30
 Cleveland Metroparks

 ask
 A/P CASH DISBURSEMENTS

 P 2

 apcshdsb

CASH ACCOUNT: 0000000 100000 Cash CHECK NO CHK DATE TYPE VENDOR NAME	VOUCHER INVOICE	INV DATE P	O CHECK RUN	NET
		INVOICE DTL DESC		
Invoice: 996028414		MERWIN'S WHARF MAT SE	RVICE	
Invoice: 996028446	996028446	12/05/2018 20 BEDFORD MAT SERIVCE	172454 12/14/18	9.70
Invoice: 996029511	996029511	12/07/2018 20 RRNC MAT SERVICE	172669 12/14/18	58.45
		CHECK	261887 TOTAL:	412.49
261888 12/14/2018 PRTD 1225 AT & T Invoice: 216 226-3030 772 5	216 226-303	0 772 5 12/01/2018 20 TELEPHONE 12/1-12/31/		54.23
Invoice: 216 583-0684 431 7	216 583-068	4 431 7 12/01/2018 20 TELEPHONE 12/1-12/31/		39.52
Invoice: 440 R01-0303 526 5	440 R01-030	3 526 5 12/01/2018 20 TELEPHONE 12/1-12/31/	172366 12/14/18 18	582.47
Invoice: 216 521-1525 939 0	216 521-152	5 939 0 12/01/2018 TELEPHONE 12/1-12/31/	12/14/18	128.09
Invoice: 216 267-5626 878 9	216 267-562	26 878 9 12/04/2018 TELEPHONE 11/5-12/4/1	12/14/18	204.65
Invoice: 440 232-7184 184 2	440 232-718	4 184 2 12/04/2018 TELEPHONE 11/5-12/4/1	12/14/18	582.71
Invoice: 440 526-0043 421 9	440 526-004	3 421 9 12/04/2018 TELEPHONE 11/5-12/4/1	12/14/18	265.25
Invoice: 440 526-0043 421 9	440 526-004	3 421 9 12/04/2018 20 TELEPHONE 11/5-12/4/1		144.56
Invoice: 440 526-8300 100 0	440 526-830	0 100 0 12/04/2018 20 TELEPHONE 11/5-12/4/1		15.36
Invoice: 440 526-8300 100 0	440 526-830	0 100 0 12/04/2018 TELEPHONE 11/5-12/4/1	12/14/18	802.81
Invoice: 440 239-1875 041 6	440 239-187	5 041 6 12/07/2018 20 TELEPHONE 12/7/18-1/6		39.52
Invoice: 440 942-2500 408 7	440 942-250	0 408 7 12/07/2018 TELEPHONE 12/7/18-1/6	12/14/18	265.27
Invoice: 216 741-9578 578 9	216 741-957	8 578 9 12/07/2018 20 TELEPHONE 12/7/18-1/6		84.05
Invoice: 216 651-5591 395 0	216 651-559	1 395 0 12/07/2018 20 TELEPHONE 12/7/18-1/6	172366 12/14/18 /19	39.52



 12/14/2018 07:30
 Cleveland Metroparks

 ask
 A/P CASH DISBURSEMENTS

 P 3

 apcshdsb

CASH ACCOUNT: 0000000 100000 CHECK NO CHK DATE TYPE VENDOR	Cash NAME	VOUCHER	INVOICE		INV DATE	PO	CHECK RUN	NET
				INVOICE	DTL DESC			
Invoice: 440 684-9275 062	8		440 684-9275		12/04/2018 ONE 12/4/18-		366 12/14/18	39.52
Invoice: 440 684-0079 360	3		440 684-0079		12/04/2018 NE 12/4/18-		12/14/18	117.49
Invoice: 440 684-0079 360	3		440 684-0079		12/04/2018 NE 12/4/18-		366 12/14/18	49.84
					CHE	CK 2	261888 TOTAL:	3,454.86
261889 12/14/2018 PRTD 1225 Invoice: 831-000-6100 332	AT & T		831-000-6100		11/29/2018 NE 11/29/18		366 12/14/18	883.00
					CHE	CK 2	261889 TOTAL:	883.00
261890 12/14/2018 PRTD 1228 Invoice: SB105615	AT&T		SB105615	BIG MET			157 12/14/18 2/16/18-1/15/19	41.57
Invoice: SB105631			SB105631	VISCOM			157 12/14/18 /17/18-1/16/19	111.33
					CHE	CK 2	261890 TOTAL:	152.90
261891 12/14/2018 PRTD 1230 Invoice: 287021728813	AT&T MOBILITY		287021728813				539 12/14/18 ERVICE 10/28/18	1,680.81 3-11/27/18
					CHE	CK 2	261891 TOTAL:	1,680.81
261892 12/14/2018 PRTD 89 Invoice: 12488	ATLANTIC/PACIFIC		12488	ZOO ANI	11/16/2018 MAL FISH FO		325 12/14/18	6,476.57
					CHE	CK 2	261892 TOTAL:	6,476.57
261893 12/14/2018 PRTD 91 Invoice: 1275958	AUDIO VISUAL INNOVAT		1275958	THREE O			586 12/14/18) MINI DIST.AME	1,200.00 PLIFIER
					CHE	CK 2	261893 TOTAL:	1,200.00
261894 12/14/2018 PRTD 1240 Invoice: 17062	AUSTRALIAN OUTBACK P		17062	EUCALYP	12/03/2018 TUS BROWSE		345 12/14/18 1	387.50
					СНЕ	CK 2	261894 TOTAL:	387.50



 12/14/2018 07:30
 Cleveland Metroparks

 ask
 A/P CASH DISBURSEMENTS

CASH ACCOUNT: 0000000 100000 CHECK NO CHK DATE TYPE VENDOR NAME	Cash VOUCHER	INVOICE	INV DATE	PO CHECK RUI	ı net
			INVOICE DTL DESC		
261895 12/14/2018 PRTD 3520 BARCO Invoice: 278113	O SONS, INC	278113	11/27/2018 ZOO POINSETTIAS	20183558 12/14/18	1,326.00
			CHEC	261895 TOTAL:	1,326.00
261896 12/14/2018 PRTD 103 BAYCR Invoice: PAYROLL 12/8/18	RAFTERS	PAYROLL 12/8/18	12/08/2018 EMPLOYEE DEDUCTIONS	12/14/18	19.03
			CHEC	X 261896 TOTAL:	19.03
261897 12/14/2018 PRTD 104 TREAS Invoice: 0155717-IN	SURER STATE OF O	0155717-IN	12/03/2018 EMPLOYMENT EXPENSE-	20181381 12/14/18 3BJ225	178.00
			CHEC	X 261897 TOTAL:	178.00
261898 12/14/2018 PRTD 112 BASIC Invoice: 70-207971		70-207971	10/15/2018 COBRA ADMN.FEE (OCT	20170083 12/14/18 DBER/NOVEMBER/DECEN	1,314.00 MBER 2018)
			CHEC	261898 TOTAL:	1,314.00
261899 12/14/2018 PRTD 115 BEREA Invoice: 212*4740*1	A, CITY OF	212*4740*1	12/10/2018 WATER/SEWER 8/31-11	20181123 12/14/18 /30/18	51.95
			CHEC	261899 TOTAL:	51.95
261900 12/14/2018 PRTD 1325 BIOME Invoice: 15709	ETRIC INFORMATIO	15709	10/22/2018 HR FINGERPRINT SYS.	20183887 12/14/18 SERV.AGMT.12/10-12/	700.00
			CHEC	261900 TOTAL:	700.00
261901 12/14/2018 PRTD 1356 CHRIS Invoice: 4147	STOPHER'S CLOTHI	4147	11/16/2018 UNIFORM BID 6309	20181849 12/14/18	248.25
Invoice: 4207		4207	11/21/2018 UNIFORM BID 6309	20181849 12/14/18	226.75
			CHEC	X 261901 TOTAL:	475.00
261902 12/14/2018 PRTD 8294 BRIDG Invoice: APPL.#1F BID 6364	GE SPECIALISTS I	APPL.#1F BID 636	09/29/2018 ROCKY RIVER BRIDGE	20183323 12/14/18 DECK OVERLAY REPLAC	147,089.47 CEMENT
			CHEC	X 261902 TOTAL:	147,089.47



 12/14/2018 07:30
 Cleveland Metroparks

 ask
 A/P CASH DISBURSEMENTS

 P 5

 apcshdsb

CASH ACCOUNT: 0000000 100000 CHECK NO CHK DATE TYPE VENDOR		VOUCHER	INVOICE	INV DATE	PO	CHECK RUN	NET
				INVOICE DTL DESC			
261903 12/14/2018 PRTD 145 Invoice: 19618	BUCKEYE DRAFT BEER S	1	19618	11/04/2018 SENECA BEER LINE MT		490 12/14/18 ERVICE	27.00
				CHEC	K 2	261903 TOTAL:	27.00
261904 12/14/2018 PRTD 1417 Invoice: PAYROLL 12/8/18	CAMP CHEERFUL		PAYROLL 12/8/18	12/08/2018 EMPLOYEE DEDUCTIONS		12/14/18	270.38
				CHEC	K 2	261904 TOTAL:	270.38
261905 12/14/2018 PRTD 1418 Invoice: PAYROLL 12/8/18	CANINE COMPANIONS FO)	PAYROLL 12/8/18	12/08/2018 EMPLOYEE DEDUCTIONS		12/14/18	246.99
				CHEC	K 2	261905 TOTAL:	246.99
261906 12/14/2018 PRTD 157 Invoice: 2904453173	CARGILL, INCORPORATE	1	2904453173	11/28/2018 ROCK SALT COOP#6377			5,893.16
Invoice: 2904453391			2904453391	11/28/2018 ROCK SALT COOP#6377		676 12/14/18 19.63 TONS	1,271.24
Invoice: 2904458811			2904458811	11/30/2018 ROCK SALT COOP#6377		674 12/14/18 VER 95.63 TONS	6,193.00
Invoice: 2904458971			2904458971	11/30/2018 ROCK SALT COOP#6377		672 12/14/18 KLEY 19.39 TONS	1,255.70
Invoice: 2904458972			2904458972	11/30/2018 ROCK SALT COOP#6377		726 12/14/18 ORD 20.31 TONS	1,315.28
				CHEC	K 2	261906 TOTAL:	15,928.38
261907 12/14/2018 PRTD 4428 Invoice: 00295115	CENTERRA CO-OP		00295115	11/07/2018 ZOO NON-BID GRAIN	20181	049 12/14/18	241.68
Invoice: 00295115*			00295115*	11/07/2018 ZOO GRAIN BID 6337	20182	551 12/14/18	1,891.50
Invoice: 00295116			00295116	11/07/2018 ZOO GRAIN BID 6337	20182	551 12/14/18	1,751.35
Invoice: 00295116*			00295116*	11/07/2018 ZOO NON-BID GRAIN	20181	049 12/14/18	70.11
Invoice: 00295927			00295927	11/08/2018 ZOO GRAIN UNIT PRIC		551 12/14/18 . CREDIT BID 6337	58



 12/14/2018 07:30
 Cleveland Metroparks
 P 6

 ask
 A/P CASH DISBURSEMENTS
 apcshdsb

SH ACCOUNT: 0000000 10 K NO CHK DATE TYPE			VOUCHER	INVOICE	INV DATE	PO	CHECK RU	N NET
					INVOICE DTL DESC			
Invoice: 00296355				00296355	11/20/2018 ZOO GRAIN BID 6337	20182551	12/14/18	1,304.38
Invoice: 00296355*				00296355*	11/20/2018 ZOO NON-BID GRAIN	20181049	12/14/18	133.43
Invoice: 00297907				00297907	12/06/2018 ZOO GRAIN UNIT PRI			58
					CHE	CK 261	907 TOTAL:	5,391.29
61908 12/14/2018 PRTD Invoice: CI03693	6859	CITY APPAREL, INC		CI03693	11/29/2018 UNIFORM BID 6309	20181853	12/14/18	630.75
					CHE	CK 261	908 TOTAL:	630.75
61909 12/14/2018 PRTD Invoice: CI04001	6859	CITY APPAREL, INC		CI04001	12/04/2018 UNIFORM BID 6309	20183635	12/14/18	75.00
					CHE	CK 261	909 TOTAL:	75.00
51910 12/14/2018 PRTD Invoice: PAYROLL 12		CLEVELAND FOUNDATION		PAYROLL 12/8/18	12/08/2018 EMPLOYEE DEDUCTION		12/14/18	135.65
					CHE	CK 261	910 TOTAL:	135.65
61911 12/14/2018 PRTD Invoice: PAYROLL 12		CLEVELAND METROPARKS		PAYROLL 12/8/18	12/08/2018 EMPLOYEE DEDUCTION		12/14/18	16,165.06
					CHE	CK 261	911 TOTAL:	16,165.06
61912 12/14/2018 PRTD Invoice: PAYROLL 12		CLEVELAND METROPARKS		PAYROLL 12/8/18	12/08/2018 EMPLOYEE DEDUCTION		12/14/18	4,461.48
					CHE	CK 261	912 TOTAL:	4,461.48
61913 12/14/2018 PRTD Invoice: ZOO03	1532	CLEVELAND METROPOLIT		Z0003	11/27/2018 ZOO TRIP TRAVEL VO			
					CHE	CK 261	913 TOTAL:	4,650.00
61914 12/14/2018 PRTD Invoice: PAYROLL 12		CLEVELAND MUNICIPAL			12/08/2018 EMPLOYEE DEDUCTION		12/14/18	435.00



 12/14/2018 07:30
 Cleveland Metroparks

 ask
 A/P CASH DISBURSEMENTS

 P 7

 apcshdsb

CASH ACCOUNT: 0000000 100000 Cash CHECK NO CHK DATE TYPE VENDOR NAME	VOUCHER	INVOICE	INV DAT	E PO	0	CHECK RUN	NET
			INVOICE DTL DESC				
			CI	HECK	261	914 TOTAL:	435.00
261915 12/14/2018 PRTD 212 CLEVELAND ZOOLOGICAL Invoice: PAYROLL 12/8/18		PAYROLL 12/8/18	12/08/20 EMPLOYEE DEDUCTION			12/14/18	341.87
			CI	HECK	261	915 TOTAL:	341.87
261916 12/14/2018 PRTD 1557 CITY OF CLEVELAND Invoice: 9188420000		9188420000	11/30/20 WATER 10/26-11/28		181199	12/14/18	17.65
Invoice: 0055733398		0055733398	11/30/20 WATER 10/29-11/29		181199	12/14/18	29.05
Invoice: 6403067688		6403067688	12/04/20 WATER 11/3-12/4/2			12/14/18	66.35
Invoice: 5528813910		5528813910	12/04/20 WATER 11/3-12/4/		181199	12/14/18	66.35
Invoice: 5698219853		5698219853	12/04/20 WATER 11/3-12/4/		181199	12/14/18	66.35
Invoice: 2893740000		2893740000	12/04/20 WATER 11/3-12/4/		181199	12/14/18	66.35
Invoice: 4669263329		4669263329	12/04/20 WATER 11/3-12/4/		181199	12/14/18	66.35
Invoice: 0823810000		0823810000	12/04/20 WATER 11/3-12/4/		181199	12/14/18	118.50
Invoice: 0893740000		0893740000	12/04/20 WATER 11/3-12/4/		181199	12/14/18	66.35
Invoice: 2276130000		2276130000	12/04/20 WATER 11/3-12/4/		181199	12/14/18	66.35
Invoice: 2526420000		2526420000	12/04/20 WATER 11/3-12/4/		181199	12/14/18	118.50
Invoice: 7911050000		7911050000	12/04/20 WATER 11/3-12/4/2		181199	12/14/18	118.50
Invoice: 9360440000		9360440000	12/04/20 WATER 11/3-12/4/			12/14/18	66.35
Invoice: 6610620000		6610620000	11/29/20 WATER 10/25-11/2			12/14/18	76.64
		1250437646	12/05/20	18		12/14/18	37.05



 12/14/2018 07:30
 Cleveland Metroparks

 ask
 A/P CASH DISBURSEMENTS

 P 8

 apcshdsb

CASH ACCOUNT: 0000000 100000 Cash CHECK NO CHK DATE TYPE VENDOR NAME	VOUCHER IN	NVOICE	INV DATE	PO	CHECK RUN	NET
			INVOICE DTL DESC			
Invoice: 1250437646			WATER 11/4-12/3/18			
Invoice: 9526540727	95	526540727	12/05/2018 WATER 11/1-12/3/18		12/14/18	35.12
Invoice: 9367510000	93	367510000	12/05/2018 WATER 11/7-12/4/18	20181199	12/14/18	14.32
Invoice: 8453940000	84	453940000	12/05/2018 WATER 11/2-12/4/18	20181199	12/14/18	19.58
Invoice: 4762535021	47	762535021	12/05/2018 WATER 11/5-12/4/18		12/14/18	35.12
Invoice: 4641740000	46	541740000	12/05/2018 WATER 11/5-12/4/18	20181199	12/14/18	60.00
Invoice: 1642177266	16	642177266	12/05/2018 WATER 11/1-12/3/18		12/14/18	46.36
Invoice: 7031020000	70	031020000	12/07/2018 WATER 11/7-12/6/18	20181199	12/14/18	31.17
Invoice: 4236610000	42	236610000	12/07/2018 WATER 11/7-12/6/18		12/14/18	14.01
Invoice: 6031020000	60	031020000	12/07/2018 WATER 11/7-12/6/18	20181199	12/14/18	69.27
Invoice: 2286622408	22	286622408	12/06/2018 WATER 11/7-12/5/18	20181199	12/14/18	63.08
			CHEC	CK 2619	916 TOTAL:	1,434.72
261917 12/14/2018 PRTD 1557 CITY OF CLEVELAND Invoice: 7942710000	79	942710000	12/04/2018 WATER 11/3-12/4/18	20181199	12/14/18	118.50
Invoice: 7406510000	74	406510000	12/04/2018 WATER 11/3-12/4/18	20181199	12/14/18	118.50
Invoice: 5195470143	51	195470143	12/04/2018 WATER 11/1-12/3/18		12/14/18	122.77
Invoice: 4413520000	44	413520000	11/29/2018 WATER 10/28-11/28/1		12/14/18	124.79
Invoice: 1195616858	11	195616858	12/05/2018 WATER 11/1-12/3/18		12/14/18	1,180.06
Invoice: 5557510000	55	557510000	12/05/2018 WATER 11/5-12/4/18	20181199	12/14/18	717.67



 12/14/2018 07:30
 Cleveland Metroparks
 P 9

 ask
 A/P CASH DISBURSEMENTS
 apcshdsb

CASH ACCOUNT: 0000000 100000 CHECK NO CHK DATE TYPE VENDOR	Cash VOUCHER	INVOICE	INV DATE	PO	CHECK RUN	NET
			INVOICE DTL DESC			
Invoice: 4206841306		4206841306	12/05/2018 WATER 11/2-12/4/18		12/14/18	294.79
Invoice: 3547610000		3547610000	12/05/2018 WATER 11/5-12/4/18	20181199	12/14/18	2,088.96
Invoice: 8384213822		8384213822	12/06/2018 WATER 11/6-12/5/18	20181199	12/14/18	403.99
Invoice: 4557510000		4557510000	12/06/2018 WATER 11/5-12/4/18	20181199	12/14/18	13,942.63
Invoice: 4457510000		4457510000	12/07/2018 WATER 11/5-12/4/18	20181199	12/14/18	3,911.61
Invoice: 2461239331		2461239331	12/06/2018 WATER 11/6-12/5/18	20181199	12/14/18	185.82
Invoice: 3557510000		3557510000	12/06/2018 WATER 11/6-12/4/18	20181199	12/14/18	405.30
			CHEC	CK 2619	917 TOTAL:	23,615.39
261918 12/14/2018 PRTD 214 Invoice: PAYROLL 12/8/18	CLUB METRO	PAYROLL 12/8/18	12/08/2018 EMPLOYEE DEDUCTIONS		12/14/18	268.96
			CHEC	CK 2619	918 TOTAL:	268.96
261919 12/14/2018 PRTD 1571 Invoice: 18991464 001 000		18991464 001 00	0 2 12/10/2018 GAS 11/6-12/7/18	20181174	12/14/18	271.45
			CHEC	CK 2619	919 TOTAL:	271.45
261920 12/14/2018 PRTD 1575 Invoice: IN2927914	COMDOC, INC	IN2927914	11/12/2018 NETWORK/NON-NETWORK		12/14/18 AGMTOCTOB	
			CHEC	CK 2619	20 TOTAL:	1,101.33
261921 12/14/2018 PRTD 1577 Invoice: PAYROLL 12/8/18	COMMITTEE FOR OUR CL	PAYROLL 12/8/18	12/08/2018 EMPLOYEE DEDUCTIONS		12/14/18	172.90
			CHEC	CK 2619	21 TOTAL:	172.90
261922 12/14/2018 PRTD 6887 Invoice: PAYROLL 12/8/18	COMMUNITY WEST FOUND	PAYROLL 12/8/18	12/08/2018 EMPLOYEE DEDUCTIONS		12/14/18	7.85



 12/14/2018 07:30
 Cleveland Metroparks
 P 10

 ask
 A/P CASH DISBURSEMENTS
 apcshdsb

CASH ACCOUNT: 0000000 100000 Cash		
	OUCHER INVOICE INV DATE PO CHE	CK RUN NET
	INVOICE DTL DESC	
	CHECK 261922 T	OTAL: 7.85
261923 12/14/2018 PRTD 1613 COX BUSINESS Invoice: 001 6011 023213301	001 6011 023213301 12/01/2018 20181175 12/1 BIG MET CABLE SERVICE 12/1-12/31	4/18 /18 30.79
Invoice: 001 6011 023213301	001 6011 023213301 12/01/2018 12/1 BIG MET CABLE SERVICE 12/1-12/31	4/18 85.50 /18
	CHECK 261923 T	OTAL: 116.29
261924 12/14/2018 PRTD 1613 COX BUSINESS Invoice: 001 6011 024455101	001 6011 024455101 12/01/2018 12/1 RANGER HDQTRS CABLE SERVICE 12/1	4/18 -12/31/18 41.42
	CHECK 261924 T	OTAL: 41.42
261925 12/14/2018 PRTD 1675 DELL MARKETING L.P. Invoice: 10283715177	10283715177 12/03/2018 20183761 12/1 OPTIPLEX 3050 SMALL FORM FACTOR	
	CHECK 261925 T	OTAL: 746.46
261926 12/14/2018 PRTD 1739 DOMINION ENERGY Invoice: 8 4418 0013 3962	8 4418 0013 3962 11/29/2018 20181204 12/1 GAS 10/29-11/29/18	4/18 125.63
Invoice: 8 4418 0013 3977	8 4418 0013 3977 11/29/2018 20181204 12/1 GAS 10/29-11/29/18	4/18 373.70
Invoice: 1 5000 6699 5979	1 5000 6699 5979 12/06/2018 20181204 12/1 GAS 11/5-12/6/18	4/18 122.06
Invoice: 8 5000 1296 0787	8 5000 1296 0787 12/04/2018 20181204 12/1 GAS 11/1-12/4/18	4/18 664.64
Invoice: 9 4401 0013 3883	9 4401 0013 3883 12/07/2018 20181204 12/1 GAS 11/6-12/7/18	4/18 264.54
Invoice: 9 4401 0013 3879	9 4401 0013 3879 12/07/2018 20181204 12/1 GAS 11/6-12/7/18	4/18 44.39
Invoice: 9 4401 0013 3864	9 4401 0013 3864 12/07/2018 20181204 12/1 GAS 11/6-12/7/18	4/18 43.20
Invoice: 9 4401 0013 3850	9 4401 0013 3850 12/07/2018 20181204 12/1 GAS 11/6-12/7/18	4/18 52.08
Invoice: 3 4401 0013 3908	3 4401 0013 3908 12/07/2018 20181204 12/1 GAS 11/6-12/7/18	4/18 68.55
	3 4401 0013 3895 12/07/2018 20181204 12/1	4/18 708.01



 12/14/2018 07:30
 Cleveland Metroparks

 ask
 A/P CASH DISBURSEMENTS

 P 11

 apcshdsb

CASH ACCOUNT: 0000000 100000 CHECK NO CHK DATE TYPE VENDOR	Cash NAME	VOUCHER	INVOICE	I	NV DATE	PO	CHECK RUN	NET
				INVOICE DT	L DESC			
Invoice: 3 4401 0013 3895				GAS 11/6-1	2/7/18			
					CHEC	!K	261926 TOTAL:	2,466.80
261927 12/14/2018 PRTD 4820 Invoice: 90660	ECO-COUNTER INC.		90660	12 TRAFFIC CO		201	83498 12/14/18	10,210.00
					CHEC	!K	261927 TOTAL:	10,210.00
261928 12/14/2018 PRTD 3530 Invoice: 2494167	ECONOMY PRODUCE & VE		2494167	12 ZOO ANIMAL		201	81048 12/14/18	1,069.50
					CHEC	!K	261928 TOTAL:	1,069.50
261929 12/14/2018 PRTD 5130 Invoice: 5/11,5/18,5/25&5/			5/11,5/18,5/25&				83757 12/14/18 EIMBURSEMENT	1,263.62
					CHEC	!K	261929 TOTAL:	1,263.62
261930 12/14/2018 PRTD 1762 Invoice: 10/11/18	EMERSON ELEMENTARY S		10/11/18				83839 12/14/18 R REIMBURSEMENT	250.00
					CHEC	!K	261930 TOTAL:	250.00
261931 12/14/2018 PRTD 999998 Invoice: REIMBURSEMENT	MATHER, STEPHEN		REIMBURSEMENT)/23/2018 ING UDEMY-		12/14/18 HER/JOHNSON	197.90
					CHEC	!K	261931 TOTAL:	197.90
261932 12/14/2018 PRTD 999998 Invoice: REIMBURSEMENT	MIKLEUS, BISERKA		REIMBURSEMENT		2/04/2018 TUNDRAISIN		12/14/18 ROFESSIONALS-MIKLEUS	305.00
					CHEC	!K	261932 TOTAL:	305.00
261933 12/14/2018 PRTD 999998 Invoice: 7/12-12/5/18	RONAYNE, NATALIE		7/12-12/5/18	11 MILEAGE RE	L/16/2018 CIMBURSEME		12/14/18 RONAYNE	170.23
					CHEC	!K	261933 TOTAL:	170.23
261934 12/14/2018 PRTD 999998 Invoice: REIMBURSEMENT	TREPTOW, TIMOTHY		REIMBURSEMENT	11 CMEA BOOT	1/28/2018 ALLOWANCE		12/14/18 EPTOW	134.99



 12/14/2018 07:30
 Cleveland Metroparks

 ask
 A/P CASH DISBURSEMENTS

 P 12

 apcshdsb

CASH ACCOUNT: 0000000 10 ECK NO CHK DATE TYPE V		Cash NAME	VOUCHER	INVOICE	INV DATE	PO	CHECK RU	NET
					INVOICE DTL DESC			
					СНЕ	CK	261934 TOTAL:	134.99
261935 12/14/2018 PRTD Invoice: PAYROLL 12/		EARTHSHARE OHIO		PAYROLL 12/8/18	12/08/2018 EMPLOYEE DEDUCTION		12/14/18	26.46
					CHE	CK	261935 TOTAL:	26.46
261936 12/14/2018 PRTD Invoice: 6683	319	ERIE MATERIALS INC		6683	11/30/2018 AGGREGATE BID 6273		3570 12/14/18	2,219.03
Invoice: 6680				6680	11/30/2018 AGGREGATE BID 6273		1919 12/14/18	1,092.85
Invoice: 6685				6685	11/30/2018 AGGREGATE BID 6273		1919 12/14/18	864.09
Invoice: 6410				6410	10/31/2018 AGGREGATE BID 6273		1905 12/14/18	515.87
					CHE	CK	261936 TOTAL:	4,691.84
261937 12/14/2018 PRTD Invoice: B1-408209	3354	EXPEDIENT / CONTINEN	1	B1-408209	11/12/2018 WEB SITE HOSTING 1		1428 12/14/18 18-12/12/18	1,439.00
					CHE	CK	261937 TOTAL:	1,439.00
261938 12/14/2018 PRTD Invoice: 13593	1833	BINDTECH		13593	11/27/2018 SNAIL FIELD GUIDE		3614 12/14/18 IG CHARGES	1,582.68
					CHE	CK	261938 TOTAL:	1,582.68
261939 12/14/2018 PRTD Invoice: 2163516300	1834	FIRST COMMUNICATIONS	3	2163516300	12/01/2018 TELEPHONE 11/1-11/		1136 12/14/18	16.29
Invoice: 2163516300				2163516300	12/01/2018 TELEPHONE 11/1-11/		12/14/18	16.10
					CHE	CK	261939 TOTAL:	32.39
261940 12/14/2018 PRTD Invoice: 249977.5377		FOUNDATION CENTER		249977.5377626.	1 12/03/2018 FOUNDATION DIRECTO		3868 12/14/18 LINE ESSENTIAL	399.00 SUBSCRIPTION
					CHE	CK	261940 TOTAL:	399.00



 12/14/2018 07:30
 Cleveland Metroparks

 ask
 A/P CASH DISBURSEMENTS

 P 13

 apcshdsb

CK NO CHK DATE TYPE V	ENDOR 1	NAME	VOUCHER	INVOICE		INV DATE	PO	CHECK RUN	NET
					INVOICE	DTL DESC			
261941 12/14/2018 PRTD Invoice: W220712-IN	351	FOUR O CORPORATION		W220712-IN	VEHICLE	12/05/2018 C/EQUIPMENT E		12/14/18	74.48
Invoice: W221269-IN				W221269-IN	VEHICLE	12/05/2018 C/EQUIPMENT E		12/14/18	29.00
Invoice: W221404-IN				W221404-IN	VEHICLE	12/05/2018 C/EQUIPMENT E		12/14/18	137.60
Invoice: W221714-IN				W221714-IN	VEHICLE	12/05/2018 C/EQUIPMENT E		12/14/18	18.50
						CHEC	CK 261	941 TOTAL:	259.58
261942 12/14/2018 PRTD Invoice: PAYROLL 12/		FRATERNAL ORDER OF P		PAYROLL 12/8/18		12/08/2018 E DEDUCTIONS		12/14/18	3,065.99
						CHEC	CK 261	942 TOTAL:	3,065.99
261943 12/14/2018 PRTD Invoice: 113018A	1864	FRESH FORK MARKET		113018A	ZOO ANI	11/30/2018 MAL PRODUCE	20181040	12/14/18	182.00
						CHEC	CK 261	943 TOTAL:	182.00
261944 12/14/2018 PRTD Invoice: 330-239-414				330-239-4140-06		12/01/2018 DNE 12/1-12/3		12/14/18	65.59
						CHEC	CK 261	944 TOTAL:	65.59
261945 12/14/2018 PRTD Invoice: 4340	7879	GABLE ELEVATOR		4340	ACACIA	11/16/2018 ELEVATOR REE		12/14/18 ICE 11/16/18	225.00
Invoice: 4404				4404	ACACIA	12/01/2018 ELEVATOR MAI		12/14/18 -DECEMBER 2018	75.00
						CHEC	CK 261	945 TOTAL:	300.00
261946 12/14/2018 PRTD Invoice: 759160707	1902 (GORDON FOOD SERVICE,		759160707	SLEEPY	12/04/2018 CONCESSION (1,111.16
Invoice: 959036065				959036065	SLEEPY	12/03/2018 CONCESSION (169.34
Invoice: 959036065*				959036065*	GI EEDW	12/03/2018 CONCESSION I			27.24



 12/14/2018 07:30
 Cleveland Metroparks

 ask
 A/P CASH DISBURSEMENTS

 P 14

 apcshdsb

ASH ACCOUNT: 0000000 100000 Cash CK NO CHK DATE TYPE VENDOR NAME	VOUCHER	INVOICE		INV DATE	PO	CHECK RUN	NET
			INVOICE	DTL DESC			
Invoice: 959036092		959036092	SLEEPY (12/04/2018 CONCESSION I			9.99
Invoice: 959036092*		959036092*	SLEEPY (12/04/2018 CONCESSION		12/14/18	367.21
Invoice: 959036111		959036111		12/04/2018 CONCESSION		12/14/18	9.99
				CHE	CK 2619	946 TOTAL:	1,694.93
261947 12/14/2018 PRTD 1910 GIRL SCOUTS OF NORTH Invoice: PAYROLL 12/8/18		PAYROLL 12/8/18		12/08/2018 E DEDUCTIONS		12/14/18	32.35
				CHE	CK 2619	947 TOTAL:	32.35
261948 12/14/2018 PRTD 1942 GREAT LAKES HIGHER E Invoice: PAYROLL 12/8/18		PAYROLL 12/8/18		12/08/2018 E DEDUCTIONS		12/14/18	98.18
				CHE	CK 2619	948 TOTAL:	98.18
261949 12/14/2018 PRTD 1944 GREAT LAKES PETROLEU Invoice: 1333658-IN		1333658-IN		12/05/2018 E/DIESEL CO		12/14/18	8,246.51
Invoice: 1333934-IN		1333934-IN		12/06/2018 E/DIESEL CO		12/14/18	6,578.59
Invoice: 1334209-IN		1334209-IN		12/06/2018 COOP#6351	20182841	12/14/18	2,268.12
Invoice: 1314943-IN		1314943-IN	GASOLINE	10/24/2018 E/DIESEL CO		12/14/18	3,217.61
				CHE	CK 2619	949 TOTAL:	20,310.83
261950 12/14/2018 PRTD 385 GREATER CLEVELAND CO Invoice: PAYROLL 12/8/18		PAYROLL 12/8/18		12/08/2018 E DEDUCTIONS		12/14/18	235.85
				CHE	CK 2619	950 TOTAL:	235.85
261951 12/14/2018 PRTD 4896 GUITAR CENTER Invoice: ARINV45653640		ARINV45653640		11/28/2018 SYSTEM 36 N			249.99
Invoice: ARINV45686306		ARINV45686306		11/29/2018 2500 SPEAKE		12/14/18	1,445.00



 12/14/2018 07:30
 Cleveland Metroparks

 ask
 A/P CASH DISBURSEMENTS

 P 15

 apcshdsb

ASH ACCOUNT: 0000000 1 CK NO CHK DATE TYPE			VOUCHER	INVOICE	INV DATE	PO	CHECK RUN	NET
					INVOICE DTL DESC			
					CHE	CK 261	951 TOTAL:	1,694.99
61952 12/14/2018 PRTD Invoice: 148596195	1985	HELENA AGRI-ENTERPRI		148596195	11/21/2018 HERBICIDE BID 6315	20183681	12/14/18	776.00
Invoice: 148596211				148596211	11/27/2018 FERTILIZER BID 631		12/14/18	1,920.00
					CHE	CK 261	952 TOTAL:	2,696.00
61953 12/14/2018 PRTD Invoice: YOH1800424		HYDROCHEM		YOH1800424	12/03/2018 ROMTEC CLEAN OUT B		5 12/14/18	3,145.00
					CHE	CK 261	953 TOTAL:	3,145.00
61954 12/14/2018 PRTD Invoice: 110 027 25		ILLUMINATING COMPANY		110 027 255 212	12/05/2018 ELECTRICITY 11/1-1		5 12/14/18	65.64
Invoice: 110 022 61	0 304			110 022 610 304	12/05/2018 ELECTRICITY 11/1-1		12/14/18	64.36
Invoice: 110 026 92	3 323			110 026 923 323	12/05/2018 ELECTRICITY 11/1-1		12/14/18	66.80
Invoice: 110 026 31	6 601			110 026 316 601	12/06/2018 ELECTRICITY 11/4-1		12/14/18	71.14
Invoice: 110 022 61	0 551			110 022 610 551	12/06/2018 ELECTRICITY 11/1-1		12/14/18	151.07
Invoice: 110 022 61	0 825			110 022 610 825	12/06/2018 ELECTRICITY 11/1-1		12/14/18	123.62
Invoice: 110 027 47	2 502			110 027 472 502	12/07/2018 ELECTRICITY 11/3-1		5 12/14/18	22.07
Invoice: 110 027 47	2 502			110 027 472 502	12/07/2018 ELECTRICITY 11/3-1		12/14/18	121.05
Invoice: 110 027 64	6 436			110 027 646 436	12/07/2018 ELECTRICITY 11/3-1		12/14/18	118.10
Invoice: 110 026 85				110 026 852 217		20181176	12/14/18	120.96
Invoice: 110 054 11				110 054 116 410		20181176	12/14/18	2,302.18
III.0166. II.0 024 II	0 410			110 020 676 836			5 12/14/18	64.32



 12/14/2018 07:30
 Cleveland Metroparks

 ask
 A/P CASH DISBURSEMENTS

 P 16

 apcshdsb

CASH ACCOUNT: 0000000 100000 CHECK NO CHK DATE TYPE VENDOR NAME	Cash VOUCHER I	NVOICE	INV DATE	PO	CHECK RUN	NET
			INVOICE DTL DESC			
Invoice: 110 020 676 836			ELECTRICITY 11/8-12	1/6/18		
Invoice: 110 021 372 492	1	10 021 372 492	12/10/2018 ELECTRICITY 11/8-12		12/14/18	76.98
Invoice: 110 023 784 686	1	10 023 784 686	12/10/2018 ELECTRICITY 11/8-12		12/14/18	69.92
Invoice: 110 021 179 558	1	10 021 179 558	12/11/2018 ELECTRICITY 11/8-12		12/14/18	306.76
Invoice: 110 021 524 357	1	10 021 524 357	12/11/2018 ELECTRICITY 11/8-12		12/14/18	365.56
Invoice: 110 023 780 809	1	10 023 780 809	12/11/2018 ELECTRICITY 11/6-12		12/14/18	120.53
Invoice: 110 024 359 884	1	10 024 359 884	12/11/2018 ELECTRICITY 11/6-12		12/14/18	526.31
Invoice: 110 052 359 558	1	10 052 359 558	12/11/2018 ELECTRICITY 11/8-12		12/14/18	93.58
Invoice: 110 097 125 865	1	10 097 125 865	12/12/2018 ELECTRICITY 11/8-12		12/14/18	644.80
Invoice: 110 074 383 024	1	10 074 383 024	12/12/2018 ELECTRICITY 11/9-12		12/14/18	337.23
Invoice: 110 074 383 016	1	10 074 383 016	12/12/2018 ELECTRICITY 11/9-12		12/14/18	2,629.29
Invoice: 110 024 274 794	1	10 024 274 794	12/12/2018 ELECTRICITY 11/8-12	20181176	12/14/18	650.97
Invoice: 110 023 841 759	1	10 023 841 759	12/12/2018 ELECTRICITY 11/9-12		12/14/18	66.41
			СНЕС	K 2619	54 TOTAL:	9,179.65
261955 12/14/2018 PRTD 470 JAMIE Invoice: 4039852	SON RICCA COMPA 4	039852	10/04/2018 COAST GUARD STATION			520.00 ACEMENTS
			CHEC	K 2619	55 TOTAL:	520.00
261956 12/14/2018 PRTD 2186 KS AS Invoice: 85935-7	SOCIATES, INC 8	5935-7	09/06/2018 WENDY PARK LAKE LI			65,552.82 0-8/25/18



 12/14/2018 07:30
 Cleveland Metroparks

 ask
 A/P CASH DISBURSEMENTS

CASH ACCOUNT: 0000000 10 CHECK NO CHK DATE TYPE V		Cash NAME	VOUCHER	INVOICE	INV DATE	. PC	CHECK RUN	I NET
					INVOICE DTL DESC			
					СН	ECK	261956 TOTAL:	65,552.82
261957 12/14/2018 PRTD Invoice: C00762860	504	KURTZ BROS., INC.		C00762860	10/31/201 WOOD DEBRIS CONTA		71021 12/14/18 ROCKY RIVER	250.00
Invoice: C00763243				C00763243	10/31/201 WOOD DEBRIS CONTA		71021 12/14/18 ROCKY RIVER	72.00
					СН	ECK	261957 TOTAL:	322.00
261958 12/14/2018 PRTD Invoice: PAYROLL 12/		LAKE ERIE NATURE & S		PAYROLL 12/8/18	12/08/201 EMPLOYEE DEDUCTIO		12/14/18	116.31
					СН	ECK	261958 TOTAL:	116.31
261959 12/14/2018 PRTD Invoice: 104658	2215	LAKETEC COMMUNICATIO		104658	12/03/201 SENECA TELEPHONE		.72684 12/14/18 SERVICE - DECEMB	77.42 SER 2018
					Сн	ECK	261959 TOTAL:	77.42
261960 12/14/2018 PRTD Invoice: 12/13/18	2258	CANDACE L LONGNECKER		12/13/18	12/13/201 RAINBOW TROUT FIS		.81655 12/14/18 OCKING BID 6318	6,375.00
					Сн	ECK	261960 TOTAL:	6,375.00
261961 12/14/2018 PRTD Invoice: 9989	3879	AWNING COMPANY		9989	11/09/201 E.55TH MARINA ANN		.83559 12/14/18 WNING PROGRAM	1,536.00
					Сн	ECK	261961 TOTAL:	1,536.00
261962 12/14/2018 PRTD Invoice: 17533	545	MADISON PRESS		17533	11/07/201 COUPON SHEETS	.8 201	.83825 12/14/18	67.50
					Сн	ECK	261962 TOTAL:	67.50
261963 12/14/2018 PRTD Invoice: 20180398	2319	CREMATION SERVICE IN		20180398	11/30/201 ZOO CREMATION SER		.81043 12/14/18	80.00
					СН	ECK	261963 TOTAL:	80.00
261964 12/14/2018 PRTD Invoice: C-180901379		EVERSTREAM SOLUTIONS		C-180901379936	09/01/201 INTERNET PORT FEE		.83893 12/14/18 9/30/18	499.00
				C-181001394285	10/01/201	.8 201	83893 12/14/18	499.00



 12/14/2018 07:30
 Cleveland Metroparks

 ask
 A/P CASH DISBURSEMENTS

 P 18

 apcshdsb

CASH ACCOUNT: 0000000 10 HECK NO CHK DATE TYPE V		VOUCHER	INVOICE	INV DATE P	O CHECK RUN	NET
				INVOICE DTL DESC		
Invoice: C-181001394	:285			INTERNET PORT FEE 10	/1-10/31/18	
Invoice: E-181101410	121		E-181101410121	11/01/2018 20 INTERNET PORT FEE 11	183893 12/14/18 /1-11/30/18	499.00
				CHECK	261964 TOTAL:	1,497.00
261965 12/14/2018 PRTD Invoice: 1972-2201	591 DIAMOND SHINE EXPRES	5	1972-2201	12/01/2018 20 CAR WASHES-NOVEMBER 2	181431 12/14/18 018	54.00
				CHECK	261965 TOTAL:	54.00
261966 12/14/2018 PRTD Invoice: 1121368	597 MORGAN LINEN		1121368	12/05/2018 20 TOWELS/LINENS-MERWINS	181342 12/14/18	376.16
				CHECK	261966 TOTAL:	376.16
261967 12/14/2018 PRTD Invoice: 4117427629	2443 NORTHEAST OHIO REGIO)	4117427629	11/26/2018 20 SEWER 10/23-11/21/18	181205 12/14/18	4.95
Invoice: 6365872495			6365872495	11/28/2018 SEWER 10/25-11/26/18	12/14/18	273.75
Invoice: 6906450000			6906450000	11/30/2018 20 SEWER 10/29-11/29/18	181205 12/14/18	31.83
Invoice: 8411082489			8411082489	11/29/2018 20 SEWER 10/28-11/28/18	181205 12/14/18	94.55
Invoice: 3143670004			3143670004	12/04/2018 SEWER 11/1-12/3/18	12/14/18	57.99
				CHECK	261967 TOTAL:	463.07
261968 12/14/2018 PRTD Invoice: ES02638	2464 NORTH COAST LIFT TRU	J	ES02638	11/29/2018 20 OPERATOR TRAINING	183475 12/14/18	1,140.00
				CHECK	261968 TOTAL:	1,140.00
261969 12/14/2018 PRTD Invoice: 720708	2486 NRS		720708	11/26/2018 20 KAYAKING/SUP EQUIPMEN	183699 12/14/18 T	1,751.64
				CHECK	261969 TOTAL:	1,751.64



 12/14/2018 07:30
 Cleveland Metroparks

 ask
 A/P CASH DISBURSEMENTS

 P 19

 apcshdsb

CASH ACCOUNT: 0000000 100000 CHECK NO CHK DATE TYPE VENDOR NAME	Cash VOUCHER	INVOICE	INV DATE	PO	CHECK RUN	NET
			INVOICE DTL DESC			
261970 12/14/2018 PRTD 2499 OCCU Invoice: 902815800	PATIONAL HEALTH	902815800	11/07/2018 EMPLOYMENT EXPENSE			169.00
Invoice: 902823392		902823392	11/21/2018 EMPLOYMENT EXPENSE			428.00
Invoice: 902823392*		902823392*	11/21/2018 RABIES VACCINE/TITE			3,474.00
			CHEC	2K 2619	70 TOTAL:	4,071.00
261971 12/14/2018 PRTD 2523 ODJF Invoice: 0805937-00-0	r'S	0805937-00-0	12/07/2018 UNEMPLOYMENT COMPEN			4,917.76
			CHEC	K 2619	71 TOTAL:	4,917.76
261972 12/14/2018 PRTD 659 OHIO Invoice: PAYROLL 12/8/18	DEFERRED COMPEN	PAYROLL 12/8/18	12/08/2018 EMPLOYEE DEDUCTIONS		12/14/18	70,591.56
			CHEC	2619	72 TOTAL:	70,591.56
261973 12/14/2018 PRTD 2539 OHIO Invoice: 18-6233	GEESE CONTROL	18-6233	12/05/2018 GEESE CONTROL-DECEM		12/14/18	4,545.20
			CHEC	K 2619	73 TOTAL:	4,545.20
261974 12/14/2018 PRTD 2548 OHIO Invoice: APPL.#1R BID 6368	PAVING & CONSTR	APPL.#1R BID 630	68 10/31/2018 ADMINISTRATION PARK			11,360.00
			CHEC	K 2619	74 TOTAL:	11,360.00
261975 12/14/2018 PRTD 2548 OHIO Invoice: APPL.#1F BID 6368	PAVING & CONSTR	APPL.#1F BID 630	68 10/31/2018 ADMINISTRATION PARK			282,624.74
			CHEC	K 2619	75 TOTAL:	282,624.74
261976 12/14/2018 PRTD 672 O.P. Invoice: 4066743-000	AQUATICS	4066743-000	12/06/2018 POOL CHEMICALS-ZOO	20183010	12/14/18	360.00
			CHEC	2K 2619	76 TOTAL:	360.00
261977 12/14/2018 PRTD 2560 OHIO Invoice: PAYROLL 12/8/18	TEAMSTERS CR UN	PAYROLL 12/8/18	12/08/2018 EMPLOYEE DEDUCTIONS		12/14/18	700.00



 12/14/2018 07:30
 Cleveland Metroparks

 ask
 A/P CASH DISBURSEMENTS

 P 20

 apcshdsb

CASH ACCOUNT: 0000000 100000 CHECK NO CHK DATE TYPE VENDOR		VOUCHER	INVOICE	INV DATE	PO	CHECK RUN	NET
				INVOICE DTL DESC			
				CHEC	K	261977 TOTAL:	700.00
261978 12/14/2018 PRTD 682 Invoice: PAYROLL 12/8/18	OHIO'S FIRST CLASS C		PAYROLL 12/8/18	12/08/2018 EMPLOYEE DEDUCTIONS		12/14/18	2,512.00
				CHEC	K	261978 TOTAL:	2,512.00
261979 12/14/2018 PRTD 685 Invoice: PAYROLL 12/8/18	OLMSTED HISTORICAL S		PAYROLL 12/8/18	12/08/2018 EMPLOYEE DEDUCTIONS		12/14/18	2.00
				CHEC	K	261979 TOTAL:	2.00
261980 12/14/2018 PRTD 2585 Invoice: PAYROLL 12/8/18	OPERS-EMPLOYER CONTR		PAYROLL 12/8/18	12/08/2018 EMPLOYEE PICKUP		12/14/18	151,485.95
Invoice: PAYROLL 12/8/18			PAYROLL 12/8/18	12/08/2018 EMPLOYEE RANGER PIC	KUP	12/14/18	33,910.20
Invoice: PAYROLL 12/8/18			PAYROLL 12/8/18	12/08/2018 EMPLOYER PICKUP		12/14/18	212,080.33
Invoice: PAYROLL 12/8/18			PAYROLL 12/8/18	12/08/2018 EMPLOYER RANGER PIC	KUP	12/14/18	47,213.43
				CHEC	K	261980 TOTAL:	444,689.91
261981 12/14/2018 PRTD 6721 Invoice: 2990	OZONE CLEANERS, LLC		2990	12/05/2018 CLEANING SERVICES	2018	3634 12/14/18	117.71
				CHEC	K	261981 TOTAL:	117.71
261982 12/14/2018 PRTD 2631 Invoice: 2326	PAUL O. VAN CUREN &		2326	11/30/2018 APPRAISAL-PALMIERI		3900 12/14/18 ERTY	1,250.00
				CHEC	K	261982 TOTAL:	1,250.00
261983 12/14/2018 PRTD 7164 Invoice: PAYROLL 12/8/18	PIONEER CREDIT RECOV		PAYROLL 12/8/18	12/08/2018 EMPLOYEE DEDUCTIONS		12/14/18	149.40
				CHEC	K	261983 TOTAL:	149.40
261984 12/14/2018 PRTD 2774 Invoice: 0224-007961921	REPUBLIC SERVICES -E			11/15/2018 TRASH HAULING BID 6		1778 12/14/18	625.86



 12/14/2018 07:30
 Cleveland Metroparks

 ask
 A/P CASH DISBURSEMENTS

 P 21

 apcshdsb

CASH ACCOUNT: 0000000 100000 Cash HECK NO CHK DATE TYPE VENDOR NAME	VOUCHER	INVOICE	INV DATE	PO	CHECK RUN	NET
			INVOICE DTL DESC			
			CHEC	К 2619	984 TOTAL:	625.86
261985 12/14/2018 PRTD 2774 REPUBLIC SERVI Invoice: 0224-007961921	CCES #2	0224-007961921	11/15/2018 TRASH HAULING BID 6		12/14/18	64.00
Invoice: 0224-007961921		0224-007961921	11/15/2018 TRASH HAULING BID 6		12/14/18	547.08
Invoice: 0224-007961921		0224-007961921	11/15/2018 TRASH HAULING BID 6		12/14/18	48.00
Invoice: 0224-007961921		0224-007961921	11/15/2018 TRASH HAULING BID 6		12/14/18	563.47
Invoice: 0224-007961921		0224-007961921	11/15/2018 TRASH HAULING BID 6		12/14/18	156.00
Invoice: 0224-007961921		0224-007961921	11/15/2018 TRASH HAULING BID 6		12/14/18	533.43
			CHEC	K 2619	985 TOTAL:	1,911.98
261986 12/14/2018 PRTD 5543 RUST BELT RIDE Invoice: 3224	IRS	3224	11/30/2018 COMPOSTABLE MATERIA			500.00
			CHEC	к 2619	986 TOTAL:	500.00
261987 12/14/2018 PRTD 2840 AT&T Invoice: SOH-ASE-CMP		SOH-ASE-CMP	12/01/2018 FIBER OPTIC NETWORK	20181245 11/1-11,	12/14/18 /30/18	3,608.00
Invoice: SOH-ASE-CMP		SOH-ASE-CMP	12/01/2018 FIBER OPTIC NETWORK			2,314.00
			CHEC	K 2619	987 TOTAL:	5,922.00
261988 12/14/2018 PRTD 815 SCHIRMER CONST Invoice: 9371	TRUCTIO	9371	11/29/2018 MESH PANELS FOR FOR			907.00
			CHEC	K 2619	988 TOTAL:	907.00
261989 12/14/2018 PRTD 2877 SITEONE LANDSC Invoice: 88075204-001	CAPE SU	88075204-001	11/30/2018 MISC TURF SUPPLIES		12/14/18	8,889.30
			CHEC	к 2619	989 TOTAL:	8,889.30



 12/14/2018 07:30
 Cleveland Metroparks

 ask
 A/P CASH DISBURSEMENTS

 P 22

 apcshdsb

CASH ACCOUNT: 0000000 100000 CHECK NO CHK DATE TYPE VENDOR	Cash NAME	VOUCHER	INVOICE	INV DATE	PO	CHECK RUN	NET
				INVOICE DTL DESC			
261990 12/14/2018 PRTD 877 Invoice: 24887	STANDARD LAW ENFORCE		24887	11/29/2018 UNIFORMS BID 6309	20181847	12/14/18	119.36
				CHE	CK 261:	990 TOTAL:	119.36
261991 12/14/2018 PRTD 884 Invoice: 477305	ALLIED CORPORATION		477305	12/05/2018 ASPHALT BID 6311	20183574	12/14/18	19,139.11
				CHE	CK 261	991 TOTAL:	19,139.11
261992 12/14/2018 PRTD 3002 Invoice: 215266978	SYSCO FOOD SERVICES		215266978	12/01/2018 CONCESSION CR BID			-29.74
Invoice: 215267201			215267201	12/01/2018 CONCESSION CR BID			-20.83
Invoice: 215263135			215263135	11/30/2018 CONCESSION BID 635		12/14/18	564.46
Invoice: 215263135*			215263135*	11/30/2018 PAPER PRODUCTS SS			171.26
				СНЕ	CK 261	992 TOTAL:	685.15
261993 12/14/2018 PRTD 3023 Invoice: PAYROLL 12/8/18	TEAMSTER UNION LOCAL		PAYROLL 12/8/18	12/08/2018 EMPLOYEE DEDUCTIONS		12/14/18	6,804.00
				CHE	CK 261	993 TOTAL:	6,804.00
261994 12/14/2018 PRTD 921 Invoice: PAYROLL 12/8/18	THE FIRST TEE OF CLE		PAYROLL 12/8/18	12/08/2018 EMPLOYEE DEDUCTIONS		12/14/18	60.40
				CHE	CK 261	994 TOTAL:	60.40
261995 12/14/2018 PRTD 3061 Invoice: 01042-312228201			01042-312228201	-4001 12/01/2018 INTERNET/CABLE-WGL		12/14/18	136.23
Invoice: 01042-312228201-	4001		01042-312228201	-4001 12/01/2018 INTERNET/CABLE-WGL		12/14/18	8.61
				CHE	CK 261	995 TOTAL:	144.84
261996 12/14/2018 PRTD 3061 Invoice: 01034-312812901-			01034-312812901	-1001 12/01/2018 CABLE-CHALET	20181143	12/14/18	34.85



 12/14/2018 07:30
 Cleveland Metroparks

 ask
 A/P CASH DISBURSEMENTS

 P 23

 apcshdsb

CASH ACCOUNT: 0000000 100000 CHECK NO CHK DATE TYPE VENDOR NAME	Cash	VOUCHER	INVOICE		INV DATE	PO	CHECK RUN	NET
				INVOICE	DTL DESC			
					CHEC	K 26	1996 TOTAL:	34.85
261997 12/14/2018 PRTD 3061 TIME Invoice: 01034-292792305-3001	WARNER CABLE-NE		01034-292792305		12/01/2018 -MILLSTREAM		12/14/18	49.95
					CHEC	К 26	1997 TOTAL:	49.95
261998 12/14/2018 PRTD 3061 TIME Invoice: 01042-312237301-1001	WARNER CABLE-NE		01042-312237301	-1001 INTERNET		2018114	3 12/14/18	129.95
					CHEC	К 26	1998 TOTAL:	129.95
261999 12/14/2018 PRTD 3061 TIME Invoice: 01042-299165501-1001	WARNER CABLE-NE		01042-299165501	-1001 CABLE-SL		2016019	7 12/14/18	138.80
					CHEC	К 26	1999 TOTAL:	138.80
262000 12/14/2018 PRTD 3061 TIME Invoice: 01042-321928401-4001	WARNER CABLE-NE		01042-321928401		12/04/2018 /CABLE-ACAC	IA	12/14/18	192.38
					CHEC	К 26	2000 TOTAL:	192.38
262001 12/14/2018 PRTD 3061 TIME Invoice: 01036-311730901-0001	WARNER CABLE-NE		01036-311730901		12/01/2018 T/CABLE-MAN		3 12/14/18	197.64
					CHEC	К 26	2001 TOTAL:	197.64
262002 12/14/2018 PRTD 3061 TIME Invoice: 086883001	WARNER CABLE		086883001		12/01/2018 -HINCKLEY R		3 12/14/18	95.16
					CHEC	K 26	2002 TOTAL:	95.16
262003 12/14/2018 PRTD 3101 TRUST Invoice: PAYROLL 12/8/18	MARK VOLUNTARY		PAYROLL 12/8/18		12/08/2018 DEDUCTIONS		12/14/18	1,074.15
					CHEC	K 26	2003 TOTAL:	1,074.15
262004 12/14/2018 PRTD 3101 TRUST Invoice: PAYROLL 12/8/18	MARK VOLUNTARY		PAYROLL 12/8/18		12/08/2018 DEDUCTIONS		12/14/18	1,720.35
					CHEC	К 26	2004 TOTAL:	1,720.35



 12/14/2018 07:30
 Cleveland Metroparks

 ask
 A/P CASH DISBURSEMENTS

 P 24

 apcshdsb

CASH ACCOUNT: 0000000 100000 CHECK NO CHK DATE TYPE VENDOR NAME	Cash	INVOICE	TNIS	V DATE	PO	CHECK RUN	NET
CHECK NO CHI DATE TITE VENDOR NAME	VOUCHER	INVOICE	INVOICE DTL		10	CHECK KON	Mai
262005 12/14/2018 PRTD 3118 PITNEY Invoice: 8000-9090-0986-7388	Y BOWES	8000-9090-0986-	7388 12/0 FIRST CLASS		20181347	' 12/14/18	5,011.92
				CHEC	X 262	005 TOTAL:	5,011.92
262006 12/14/2018 PRTD 3120 ULTRAS Invoice: F59451	STEEL CORPORATI	F59451	BRACKETS	30/2018 :	20183671	. 12/14/18	910.00
				CHEC	X 262	:006 TOTAL:	910.00
262007 12/14/2018 PRTD 3130 UNITED Invoice: PAYROLL 12/8/18	D NEGRO COLLEGE	PAYROLL 12/8/18	12/0 EMPLOYEE DEI	08/2018 DUCTIONS		12/14/18	42.69
				CHEC	X 262	007 TOTAL:	42.69
262008 12/14/2018 PRTD 5665 UNITED Invoice: 156741228-010	D RENTALS (NORT	156741228-010	11/1 WINTERIZATIO			3 12/14/18 SYCAMORE	-16.00
Invoice: 156741197-010		156741197-010	11/2 WINTERIZATIO			3 12/14/18 YLER	-8.00
Invoice: 162863349-002		162863349-002	11/3 TOILET RENTA			0 12/14/18 OON BOAT RAM	70.00
Invoice: 152089469-015		152089469-015	12/0 TOILET RENTA			12/14/18 BIRCH	110.00
Invoice: 152088634-016		152088634-016	12/0 TOILET RENTA			3 12/14/18 SON FIELD	70.00
Invoice: 152088622-015		152088622-015	12/0 TOILET RENTA			3 12/14/18 DDING HILL	110.00
Invoice: 152088613-015		152088613-015	12/0 TOILET RENTA			5 12/14/18 PPEWA FIELD	110.00
Invoice: 152088606-015		152088606-015	12/0 TOILET RENTA			5 12/14/18 EY PKWY	110.00
Invoice: 152088550-015		152088550-015	12/0 TOILET RENTA			2 12/14/18 CREEK	110.00
Invoice: 152088547-015		152088547-015	12/0 TOILET RENTA			5 12/14/18 EAU PICNIC	110.00
Invoice: 152088511-015		152088511-015	12/0 TOILET RENTA			7 12/14/18 SID CREEK	110.00



 12/14/2018 07:30
 Cleveland Metroparks

 ask
 A/P CASH DISBURSEMENTS

 P 25

 apcshdsb

CASH ACCOUNT: 0000000 100000 Cash CHECK NO CHK DATE TYPE VENDOR NAME VOUC	CHER INVOICE	INV DATE PO CHECK RUN	NET
		INVOICE DTL DESC	
Invoice: 152088495-015	152088495-015	12/02/2018 20181126 12/14/18 TOILET RENTAL BID 6076-LITTLE MET	110.00
Invoice: 152088451-015	152088451-015	12/02/2018 20173367 12/14/18 TOILET RENTAL BID 6076-ALBION	110.00
Invoice: 152088422-016	152088422-016	12/02/2018 20173271 12/14/18 TOILET RENTAL BID 6076-HORSE LOT	70.00
Invoice: 152088408-016	152088408-016	12/02/2018 20173348 12/14/18 TOILET RENTAL BID 6076-WHISPERING WOODS	70.00
Invoice: 152088363-015	152088363-015	12/02/2018 20173270 12/14/18 TOILET RENTAL BID 6076-BROADWAY PARKING	110.00
Invoice: 152088348-016	152088348-016	12/02/2018 20173367 12/14/18 TOILET RENTAL BID 6076-PAW PAW	70.00
Invoice: 152088342-016	152088342-016	12/02/2018 20173348 12/14/18 TOILET RENTAL BID 6076-WILSON MILLS	70.00
Invoice: 152088326-015	152088326-015	12/02/2018 20173366 12/14/18 TOILET RENTAL BID 6076-STABLES	110.00
Invoice: 152088312-015	152088312-015	12/02/2018 20173309 12/14/18 TOILET RENTAL BID 6076-SLEDDING HILL	110.00
Invoice: 152088253-015	152088253-015	12/02/2018 20173366 12/14/18 TOILET RENTAL BID 6076-CHIPPEWA	110.00
Invoice: 152088240-015	152088240-015	12/02/2018 20173366 12/14/18 TOILET RENTAL BID 6076-STUHR WOODS	110.00
Invoice: 157289150-008	157289150-008	11/29/2018 20181024 12/14/18 TOILET RENTAL BID 6076-MILLCREEK	110.00
Invoice: 152088676-015	152088676-015	11/29/2018 20173347 12/14/18 TOILET RENTAL BID 6076-KELLY PICNIC	72.00
Invoice: 162709399-003	162709399-003	11/27/2018 20173367 12/14/18 TOILET RENTAL BID 6076-WALLACE LAKE	110.00
		CHECK 262008 TOTAL:	2,228.00
262009 12/14/2018 PRTD 5665 UNITED RENTALS (NORT Invoice: 156741228-008	156741228-008	11/13/2018 20173368 12/14/18 TOILET RENTAL BID 6076-SYCAMORE	196.00
Invoice: 156741197-008	156741197-008	11/13/2018 20173368 12/14/18 TOILET RENTAL BID 6076-TYLER	118.00
	162863802-002	11/30/2018 20181060 12/14/18	180.00



 12/14/2018 07:30
 Cleveland Metroparks

 ask
 A/P CASH DISBURSEMENTS

 P 26

 apcshdsb

CASH ACCOUNT: 0000000 100000 HECK NO CHK DATE TYPE VENDOR NAM	Cash ME VOUCHER	INVOICE		INV DATE	PO	CHECK RUN	NET
			INVOICE D	TL DESC			
Invoice: 162863802-002			TOILET RE	NTAL BID	6076-55TH	FISHING AREA	
Invoice: 162863589-002		162863589-002			3 20181060 6076-UPPE		180.00
Invoice: 162863530-002		162863530-002			3 20181060 6076-UPPE	12/14/18 R EW PAVILION	180.00
Invoice: 162863454-002		162863454-002			3 20181060 6076-EW P		180.00
Invoice: 162863487-002		162863487-002			3 20181060 6076-LOWE	12/14/18 R EW PAVILION	250.00
Invoice: 162863410-002		162863410-002			3 20181060 6076-E 55		180.00
Invoice: 162863257-002		162863257-002			3 20181060 6076-ADMII		180.00
Invoice: 152088528-016		152088528-016			3 20181060 6076-E 721	12/14/18 ND FISHING	180.00
Invoice: 162955138-001		162955138-001			3 20181060 6076-GORDO	12/14/18 ON BOAT RAMP	144.00
Invoice: 162955111-001		162955111-001			3 20181060 6076-ADMII		144.00
				СНЕ	CK 2620	009 TOTAL:	2,112.00
262010 12/14/2018 PRTD 971 UNI Invoice: PAYROLL 12/8/18	ITED WAY OF GREATE	PAYROLL 12/8/18	1 EMPLOYEE	.2/08/2018 DEDUCTION		12/14/18	298.59
				СНЕ	CK 2620	010 TOTAL:	298.59
262011 12/14/2018 PRTD 3278 WOI Invoice: 1922344-5	01	1922344-5	0 ADVERTISI		3 20181541 22	12/14/18	3,281.00
				СНЕ	CK 2620	011 TOTAL:	3,281.00
262012 12/14/2018 PRTD 3278 WUA Invoice: 1922399-5	AB	1922399-5	0 ADVERTISI		3 20181541 22	12/14/18	255.00
				СНЕ	CK 2620	012 TOTAL:	255.00



*** GRAND TOTAL *** 1,283,979.20

 12/14/2018 07:30
 Cleveland Metroparks

 ask
 A/P CASH DISBURSEMENTS

 p
 27

 apcshdsb

CASH ACCOUNT: 0000000 10	00000 Cash ZENDOR NAME	VOUCHER	INVOICE		INV	DATE	PO	d	HECK RUN	NET
				INVO	ICE DTL D	ESC				
262013 12/14/2018 PRTD Invoice: 1922383-5	3278 WOIO ME TV		1922383-5	ADVEF	09/30 RTISING S			1541 12	/14/18	161.50
						CHEC	CK	262013	TOTAL:	161.50
262014 12/14/2018 PRTD Invoice: 23002	3294 YELLOW DOG SOFTWARE		23002	INVEN	12/01 NTORY SOF			3001 12	/14/18	226.74
Invoice: 23001			23001	INVEN	12/01 NTORY SOF			3001 12 TH	/14/18	133.95
						CHEC	CK	262014	TOTAL:	360.69
262015 12/14/2018 PRTD Invoice: 12/31/18	3302 DAVE ZAJAC		12/31/18	Z00 1	12/11 NOON YEAR			3910 12 SCULPTI		300.00
						CHEC	CK	262015	TOTAL:	300.00
		N	UMBER OF CHECKS	133	**	* CASH	ACC	OUNT TO	TAL ***	1,283,979.20
					COUNT		1	AMOUNT		
		Т	OTAL PRINTED CHE	CKS	133	1,	283,	979.20		



 12/21/2018 07:12
 Cleveland Metroparks

 ask
 A/P CASH DISBURSEMENTS

 P 1

 apcshdsb

CASH ACCOUNT: 0000000 100000 CHECK NO CHK DATE TYPE VENDOR NAME	Cash VOUCHER	INVOICE	INV DATE	PO	CHECK RUN	NET
			INVOICE DTL DESC			
262016 12/21/2018 PRTD 79 ARMS Invoice: PSINV228489	TRUCKING COMPAN	PSINV228489	11/30/201 TRAP SAND BID 627		12/21/18	6,534.58
			СН	ECK 2620	016 TOTAL:	6,534.58
262017 12/21/2018 PRTD 1225 AT & Invoice: 440 808-5855 251 8	Т	440 808-5855	251 8 12/07/201 TELEPHONE 12/7/18		12/21/18	71.02
Invoice: 440 808-5855 251 8		440 808-5855	251 8 12/07/201 TELEPHONE 12/7/18		12/21/18	64.64
Invoice: 440 473-3371 385 7		440 473-3371	385 7 12/04/201 TELEPHONE 12/4/18		12/21/18	95.06
Invoice: 216 631-4939 119 0		216 631-4939	119 0 12/10/201 TELEPHONE 12/10/1		12/21/18	47.83
Invoice: 216 351-9787 787 1		216 351-9787	787 1 12/10/201 TELEPHONE 12/10/1		12/21/18	41.68
Invoice: 440 871-5353 449 3		440 871-5353	449 3 12/07/201 TELEPHONE 12/7/18		12/21/18	5.66
Invoice: 440 871-5353 449 3		440 871-5353	449 3 12/07/201 TELEPHONE 12/7/18		12/21/18	82.71
Invoice: 440 247-7075 175 0		440 247-7075	175 0 12/07/201 TELEPHONE 12/7/18		12/21/18	335.24
Invoice: 216 739-4131 067 8		216 739-4131	067 8 12/10/201 TELEPHONE 12/10/1		12/21/18	184.79
Invoice: 216 382-5660 409 7		216 382-5660	409 7 12/10/201 TELEPHONE 12/10/1		12/21/18	185.12
Invoice: 216 351-0808 341 1		216 351-0808	341 1 12/10/201 TELEPHONE 12/10/1	8 20172366 3-1/9/19	12/21/18	288.86
Invoice: 216 351-3021 656 7		216 351-3021	656 7 12/10/201 TELEPHONE 12/10/1	8 20172366 3-1/9/19	12/21/18	85.91
			СН	ECK 2620	017 TOTAL:	1,488.52
262018 12/21/2018 PRTD 1540 CLEV Invoice: 1432020927824	ELAND PUBLIC POW	1432020927824	12/13/201 ELECTRICITY 11/1-		12/21/18	65,275.80
Invoice: 1432020927824		1432020927824	12/13/201 ELECTRICITY 11/1-		12/21/18	16,885.68
		1432020927824	12/13/201	3 20181173	12/21/18	984.80



 12/21/2018 07:12
 Cleveland Metroparks

 ask
 A/P CASH DISBURSEMENTS

 P 2

 apcshdsb

NET	CHECK RUN	PO	INV DATE	INVOICE	VOUCHER	TE TYPE VENDOR NAME	CK NO CHK DA
			INVOICE DTL DESC				
		/7/18	ELECTRICITY 11/1-12			1432020927824	Invoice:
.39	12/21/18		12/14/2018 ELECTRICITY 11/5-12	1432271003051		1432271003051	Invoice:
1,118.37	12/21/18		12/14/2018 ELECTRICITY 11/5-12	1431170966740		1431170966740	Invoice:
360.41	12/21/18		12/14/2018 ELECTRICITY 11/5-12	1431170962350		1431170962350	Invoice:
72.45	12/21/18		12/14/2018 ELECTRICITY 11/5-12	1431170962342		1431170962342	Invoice:
41.45	12/21/18		12/14/2018 ELECTRICITY 11/1-12	1431170956634		1431170956634	Invoice:
281.46	12/21/18		12/14/2018 ELECTRICITY 11/1-12	1431170942930		1431170942930	Invoice:
141.67	12/21/18		12/14/2018 ELECTRICITY 11/8-12	431170931751		431170931751	Invoice:
77.91	12/21/18		12/14/2018 ELECTRICITY 11/5-12	1431171374900		1431171374900	Invoice:
2,262.77	12/21/18		12/14/2018 ELECTRICITY 11/8-12	431171370669		431171370669	Invoice:
14.48	12/21/18		12/14/2018 ELECTRICITY 11/8-12	1431171350075		1431171350075	Invoice:
52.77	12/21/18		12/14/2018 ELECTRICITY 11/5-12	1431171330788		1431171330788	Invoice:
213.73	12/21/18		12/14/2018 ELECTRICITY 11/5-12	1431171326729		1431171326729	Invoice:
167.28	12/21/18		12/14/2018 ELECTRICITY 11/5-12	1431171321935		1431171321935	Invoice:
2,196.47	12/21/18		12/14/2018 ELECTRICITY 11/5-12	1431171267337		1431171267337	Invoice:
8,624.72	12/21/18		12/14/2018 ELECTRICITY 11/1-12	431171269151		431171269151	Invoice:
804.55	12/21/18		12/14/2018 ELECTRICITY 11/1-12	1431171269151		1431171269151	Invoice:
29.81	12/21/18		12/14/2018 ELECTRICITY 11/5-12	1431170962342		1431170962342	



 12/21/2018 07:12
 Cleveland Metroparks

 ask
 A/P CASH DISBURSEMENTS

 P 3

 apcshdsb

CASH ACCOUNT: 0000000 100000 Cash CHECK NO CHK DATE TYPE VENDOR NAME	VOUCHER INVOICE	INV DATE	PO CHECK RUN	NET
		INVOICE DTL DESC		
		CHECK	262018 TOTAL:	99,606.97
262019 12/21/2018 PRTD 1557 CITY OF CLEVELAND Invoice: 9822250000	9822250000	12/10/2018 20 WATER 11/8-12/7/18	0181199 12/21/18	9.00
Invoice: 2782920000	2782920000	12/10/2018 WATER 11/8-12/7/18	12/21/18	17.65
Invoice: 2122140000	2122140000	12/10/2018 20 WATER 11/8-12/7/18	0181199 12/21/18	29.05
Invoice: 9461240000	9461240000	12/13/2018 20 WATER 11/13-12/12/18	0181199 12/21/18	9.00
Invoice: 6038518232	6038518232	12/13/2018 20 WATER 11/12-12/11/18	0181199 12/21/18	301.92
Invoice: 6732830000	6732830000	12/11/2018 20 WATER 11/8-12/7/18	0181199 12/21/18	170.50
Invoice: 6541250000	6541250000	12/11/2018 20 WATER 11/8-12/11/18	0181199 12/21/18	20.73
Invoice: 6241230000	6241230000	12/11/2018 20 WATER 11/9-12/10/18	0181199 12/21/18	23.81
Invoice: 3666130000	3666130000	12/11/2018 20 WATER 11/9-12/10/18	0181199 12/21/18	17.65
Invoice: 0476130000	0476130000	12/11/2018 20 WATER 11/8-12/10/18	0181199 12/21/18	9.00
Invoice: 0135940000	0135940000	12/10/2018 20 WATER 11/7-12/6/18	0181199 12/21/18	22.86
Invoice: 0135940000	0135940000	12/10/2018 WATER 11/7/18-12/6/19	12/21/18	59.17
		CHECK	262019 TOTAL:	690.34
262020 12/21/2018 PRTD 1571 COLUMBIA GAS OF OHIC Invoice: 18998496 001 000 8	18998496 001	000 8 12/11/2018 20 GAS 11/6-12/7/18	0181174 12/21/18	30.24
		CHECK	262020 TOTAL:	30.24
262021 12/21/2018 PRTD 220 COLUMBUS ROAD FOUNDR Invoice: JANUARY 2019 RENT	R JANUARY 2019	RENT 12/18/2018 20 1772/1776 COLUMBUS RO		2,083.29



 12/21/2018 07:12
 Cleveland Metroparks
 P 4

 ask
 A/P CASH DISBURSEMENTS
 apcshdsb

CASH ACCOUNT: 0000000 100000 Cash CHECK NO CHK DATE TYPE VENDOR NAME	VOLICHED	INVOICE	INV DATE	PO	CHECK RUN	NET
CHECK NO CHIL DATE TITE VENDOR NAME	VOOCHER		E DTL DESC	10	CHECK NOW	14121
·			CHEC	K 2620)21 TOTAL:	2,083.29
262022 12/21/2018 PRTD 1613 COX BUSINESS Invoice: 001 6011 025262801		001 6011 025262801 SENECA			12/21/18 CE 12/8-1/7/19	119.19
Invoice: 001 6011 025262801		001 6011 025262801 SENECA			12/21/18 CE 12/8-1/7/19	200.33
			CHEC	K 2620)22 TOTAL:	319.52
262023 12/21/2018 PRTD 1739 DOMINION ENERGY Invoice: 8 4400 0013 3785		8 4400 0013 3785 GAS 11	12/10/2018 /6-12/7/18	20181204	12/21/18	219.68
Invoice: 3 4420 0013 3948		3 4420 0013 3948 GAS 11	12/10/2018 /7-12/10/18	20181204	12/21/18	35.32
Invoice: 1 4403 0013 3817		1 4403 0013 3817 GAS 11	12/10/2018 /6-12/7/18	20181204	12/21/18	131.68
Invoice: 1 4403 0013 3802		1 4403 0013 3802 GAS 11	12/10/2018 /6-12/7/18	20181204	12/21/18	37.10
Invoice: 3 5000 5460 4276		3 5000 5460 4276 GAS 11	12/10/2018 /5-12/6/18	20181204	12/21/18	57.66
Invoice: 3 4420 0013 3953		3 4420 0013 3953 GAS 11	12/10/2018 /7-12/10/18	20181204	12/21/18	48.88
Invoice: 3 4420 0013 3934		3 4420 0013 3934 GAS 11	12/10/2018 /7-12/10/18	20181204	12/21/18	87.65
			CHEC	K 2620)23 TOTAL:	617.97
262024 12/21/2018 PRTD 346 FOLEY ASSOCIATES Invoice: 11403		11403 EYEGLA	11/15/2018 SS STRAPS	20183669	12/21/18	997.50
			CHEC	K 2620	024 TOTAL:	997.50
262025 12/21/2018 PRTD 383 GREAT LAKES PUBLISHI Invoice: 01500476/10000939			11/09/2018 ITY LEADER EV			950.00
			CHEC	K 2620)25 TOTAL:	950.00
262026 12/21/2018 PRTD 1958 GUARDIAN ALARM COMPA Invoice: 19758437/19821544					12/21/18 10/1/18-12/31/18	162.00



 12/21/2018 07:12
 Cleveland Metroparks

 ask
 A/P CASH DISBURSEMENTS

 P 5

 apcshdsb

CASH ACCOUNT: 0000000 100000 Cash CHECK NO CHK DATE TYPE VENDOR NAME	VOUCHER	INVOICE	INV DATE	PO	CHECK RUN	NET
			INVOICE DTL DESC			
			СНЕ	CK 262	026 TOTAL:	162.00
262027 12/21/2018 PRTD 2041 ILLUMINATING COMPAN Invoice: 110 129 289 275	1 X	110 129 289 275	12/14/2018 ELECTRICITY 11/10-1		12/21/18	11.89
Invoice: 110 026 188 273		110 026 188 273	3 12/14/2018 ELECTRICITY 11/10-1		12/21/18	62.86
Invoice: 110 043 772 851		110 043 772 851	12/17/2018 ELECTRICITY 11/13-		12/21/18	65.38
Invoice: 110 025 151 595		110 025 151 595	5 11/17/2018 ELECTRICITY 11/10-1		12/21/18	67.88
Invoice: 110 026 218 997		110 026 218 997	12/17/2018 ELECTRICITY 11/11-		12/21/18	63.56
Invoice: 110 025 567 659		110 025 567 659	12/17/2018 ELECTRICITY 11/13-		12/21/18	83.30
Invoice: 110 042 621 232		110 042 621 232	2 12/17/2018 ELECTRICITY 11/13-1		12/21/18	62.86
Invoice: 110 035 032 231		110 035 032 231	12/17/2018 ELECTRICITY 11/13-1		12/21/18	69.63
Invoice: 110 022 613 514		110 022 613 514	12/17/2018 ELECTRICITY 11/17-1		12/21/18	57.91
Invoice: 110 023 947 473		110 023 947 473	12/11/2018 ELECTRICITY 11/9-12		12/21/18	65.12
Invoice: 110 024 407 709		110 024 407 709	12/13/2018 ELECTRICITY 11/9-12		12/21/18	70.45
Invoice: 110 023 701 169		110 023 701 169	12/13/2018 ELECTRICITY 11/9-12		12/21/18	69.03
Invoice: 110 024 274 745		110 024 274 745	5 12/12/2018 ELECTRICITY 11/8-12		12/21/18	63.29
Invoice: 110 023 757 914		110 023 757 914	12/12/2018 ELECTRICITY 11/8-12		12/21/18	62.86
Invoice: 110 026 779 725		110 026 779 725	5 12/12/2018 ELECTRICITY 11/8-12		12/21/18	62.86
Invoice: 110 024 532 860		110 024 532 860		20181176	12/21/18	73.27
		110 023 830 489			12/21/18	67.71



 12/21/2018 07:12
 Cleveland Metroparks
 P 6

 ask
 A/P CASH DISBURSEMENTS
 apcshdsb

CASH ACCOUNT: 0000000 100000 CHECK NO CHK DATE TYPE VENDOR I	Cash NAME VOUCHER	INVOICE	INV DATE	PO	CHECK RUN	NET
			INVOICE DTL DESC			
Invoice: 110 023 830 489			ELECTRICITY 11/8-12	2/7/18		
Invoice: 110 023 757 963		110 023 757 963	12/12/2018 ELECTRICITY 11/8-12	2/7/18	12/21/18	103.18
Invoice: 110 043 216 677		110 043 216 677	12/19/2018 ELECTRICITY 11/14-1		12/21/18	36.08
Invoice: 110 021 413 254		110 021 413 254	12/19/2018 ELECTRICITY 11/21-1		12/21/18	45.81
Invoice: 110 022 696 584		110 022 696 584	12/18/2018 ELECTRICITY 11/20-1		12/21/18	29.13
Invoice: 110 022 160 318		110 022 160 318	12/18/2018 ELECTRICITY 11/20-1		12/21/18	12.28
Invoice: 110 024 864 321		110 024 864 321	12/18/2018 ELECTRICITY 11/20-1		12/21/18	18.53
Invoice: 110 094 772 677		110 094 772 677	12/20/2018 ELECTRICITY 11/17-3		12/21/18	9.96
Invoice: 110 094 771 695		110 094 771 695	12/20/2018 ELECTRICITY 11/17-3		12/21/18	80.69
			CHEC	CK 2620)27 TOTAL:	1,415.52
262028 12/21/2018 PRTD 2041 : Invoice: 110 046 560 949	ILLUMINATING COMPANY	110 046 560 949	12/14/2018 ELECTRICITY 11/13-3		12/21/18	239.31
Invoice: 110 023 916 924		110 023 916 924	12/14/2018 ELECTRICITY 11/9-12		12/21/18	804.23
Invoice: 110 024 317 239		110 024 317 239	12/14/2018 ELECTRICITY 11/9-12		12/21/18	1,284.67
Invoice: 110 024 681 857		110 024 681 857	12/17/2018 ELECTRICITY 11/13-3		12/21/18	143.56
Invoice: 110 055 200 171		110 055 200 171	12/17/2018 ELECTRICITY 11/13-1		12/21/18	806.04
Invoice: 110 024 857 184		110 024 857 184	12/13/2018 ELECTRICITY 11/9-12		12/21/18	186.82
Invoice: 110 023 758 177		110 023 758 177	12/12/2018 ELECTRICITY 11/13-1		12/21/18	554.50
Invoice: 110 023 655 019		110 023 655 019	12/12/2018 ELECTRICITY 11/8-12		12/21/18	209.52



 12/21/2018 07:12
 Cleveland Metroparks
 P 7

 ask
 A/P CASH DISBURSEMENTS
 apcshdsb

CASH ACCOUNT: 0000000 100000 Cash CHECK NO CHK DATE TYPE VENDOR NAME	VOUCHER INVOI	CE	INV DA	TE PO	CHECK RUN	NET
			INVOICE DTL DES	С		
Invoice: 110 026 590 007	110 0	26 590 007	12/12/2 ELECTRICITY 11/		1176 12/21/18 3	3,190.08
Invoice: 110 026 590 007	110 0	26 590 007	12/12/2 ELECTRICITY 11/	018 8-12/7/18		222.50
Invoice: 110 102 536 718	110 1	02 536 718	12/19/2 ELECTRICITY 11/		1176 12/21/18 /18	118.79
Invoice: 110 078 516 017	110 0	78 516 017	12/18/2 ELECTRICITY 11/		1176 12/21/18 /18	463.62
Invoice: 110 109 550 910	110 1	09 550 910	12/18/2 ELECTRICITY 11/		1176 12/21/18 /18	222.59
Invoice: 110 026 259 819	110 0	26 259 819	12/18/2 ELECTRICITY 11/		1176 12/21/18 /18	293.59
Invoice: 110 104 630 246	110 1	04 630 246	12/18/2 ELECTRICITY 11/		12/21/18	283.03
Invoice: 110 076 147 419	110 0	76 147 419	12/18/2 ELECTRICITY 11/		1176 12/21/18 /18	744.54
Invoice: 110 097 126 731	110 0	97 126 731	12/18/2 ELECTRICITY 10/		1176 12/21/18 /18	706.67
Invoice: 110 078 516 017	110 0	78 516 017	12/18/2 ELECTRICITY 11/		1176 12/21/18 /18	152.65
Invoice: 110 094 772 644	110 0	94 772 644	12/20/2 ELECTRICITY 11/		1176 12/21/18 /18	6,347.97
				CHECK	262028 TOTAL:	16,974.68
262029 12/21/2018 PRTD 479 JOHNSON CONTROLS Invoice: 00041507735	00041	507735	08/07/2 RAINFOREST INSE		2781 12/21/18 ONTROLS	4,000.00
				CHECK	262029 TOTAL:	4,000.00
262030 12/21/2018 PRTD 504 KURTZ BROS., INC. Invoice: C00762861	C0076	2861	10/31/2 TOPSOIL BID 627		3102 12/21/18	114.00
				CHECK	262030 TOTAL:	114.00
262031 12/21/2018 PRTD 2209 LAKE ERIE MARINE TRA Invoice: 5703	5703		11/15/2 19'ASSOCIATE ME		3889 12/21/18 DUES - E55/ENM	425.00 -BOBINCHECK



 12/21/2018 07:12
 Cleveland Metroparks
 P 8

 ask
 A/P CASH DISBURSEMENTS
 apcshdsb

CASH ACCOUNT: 0000000 100000 Cast CHECK NO CHK DATE TYPE VENDOR NAME		INVOICE	INV DATE	PO	CHECK RUN	NET
			INVOICE DTL DESC			
			СНЕС	CK 262	031 TOTAL:	425.00
262032 12/21/2018 PRTD 3725 LANDS ENI Invoice: SIN6880843	D BUS OUTFIT	SIN6880843	11/14/2018 UNIFORMS BID 6309	20181836	12/21/18	60.10
Invoice: SIN6927185		SIN6927185	11/29/2018 UNIFORMS BID 6309	20183431	12/21/18	244.19
			СНЕС	CK 262	032 TOTAL:	304.29
262033 12/21/2018 PRTD 2258 CANDACE : Invoice: 12/14/18	L LONGNECKER	12/14/18	12/14/2018 RAINBOW TROUT FISH			6,375.00
			СНЕС	CK 262	033 TOTAL:	6,375.00
262034 12/21/2018 PRTD 2443 NORTHEAS' Invoice: 9275090222	T OHIO REGIO	9275090222	12/05/2018 SEWER 11/2-12/4/18	20181205	12/21/18	393.91
Invoice: 7008060001		7008060001	12/05/2018 SEWER 11/5-12/4/18	20181205	12/21/18	4.95
Invoice: 6873850000		6873850000	12/05/2018 SEWER 11/1-12/3/18	20181205	12/21/18	40.31
Invoice: 4551695495		4551695495	12/05/2018 SEWER 11/7-12/4/18	20181205	12/21/18	1.06
Invoice: 3340190001		3340190001	12/05/2018 SEWER 11/5-12/4/18		12/21/18	1,056.91
Invoice: 2284460003		2284460003	12/05/2018 SEWER 11/1-12/3/18	20181205	12/21/18	4.95
Invoice: 2178000002		2178000002	12/05/2018 SEWER 11/4-12/3/18	20181205	12/21/18	13.79
Invoice: 3366979712		3366979712	12/07/2018 SEWER 11/7-12/6/18	20181205	12/21/18	40.79
Invoice: 1967290002		1967290002	12/06/2018 SEWER 11/5-12/4/18		12/21/18	446.95
Invoice: 8965380000		8965380000	12/06/2018 SEWER 11/6-12/5/18	20181205	12/21/18	4.95
Invoice: 8365160000		8365160000	12/06/2018 SEWER 11/6-12/5/18	20181205	12/21/18	573.01
		8365160000	12/06/2018		12/21/18	165.66



 12/21/2018 07:12
 Cleveland Metroparks

 ask
 A/P CASH DISBURSEMENTS

CASH ACCOUNT: 0000000 100000 Cash CHECK NO CHK DATE TYPE VENDOR NAME	VOUCHER	INVOICE	INV DATE	PO	CHECK RUN	NET
			INVOICE DTL DESC			
Invoice: 8365160000			SEWER 11/6-12/5/18	3		
			СНІ	ECK	262034 TOTAL:	2,747.24
262035 12/21/2018 PRTD 1624 NUTRIEN AG SOLUTIONS Invoice: 37852513	1	37852513	12/04/201 FUNGICIDE/HERBICI		3711 12/21/18 ECTICIDE BID 6315	5,775.00
Invoice: 37852513*		37852513*			1906 12/21/18 SECTICIDE BID 6315	4.94
Invoice: 37852512		37852512	12/04/201 FERTILIZER BID 63		1906 12/21/18	1,150.11
Invoice: 37852514		37852514	12/04/201 FUNGICIDE BID 631	3 2018:	3788 12/21/18	7,000.00
Invoice: 37852515		37852515	12/04/201 MISC. TURF SUPPLIE		3788 12/21/18 6315	12,403.62
Invoice: 37880344		37880344	12/13/201 FERTILIZER BID 63	3 2018: L5	1676 12/21/18	1,209.09
			СНІ	ECK	262035 TOTAL:	27,542.76
262036 12/21/2018 PRTD 2650 PETTY CASH Invoice: 12/13/18		12/13/18	12/13/201 PURCHASES/REIMBURS		12/21/18	3,600.80
			СНІ	ECK	262036 TOTAL:	3,600.80
262037 12/21/2018 PRTD 870 SPECIAL PURCHASE ACC Invoice: 12/13/18	!	12/13/18	12/13/201 SPECIAL PURCHASES	3	12/21/18	753.00
			СНІ	ECK	262037 TOTAL:	753.00
262038 12/21/2018 PRTD 3061 TIME WARNER CABLE-NE Invoice: 01042-228116802-2001	1	01042-228116802	-2001 12/14/201 CABLE/INTERNET-MEN		1143 12/21/18	138.37
Invoice: 01042-228116802-2001		01042-228116802	-2001 12/14/201 CABLE/INTERNET-MEI		12/21/18	184.08
			СНІ	ECK	262038 TOTAL:	322.45
262039 12/21/2018 PRTD 3159 USI INSURANCE SERVIC Invoice: 2634396	!	2634396	12/13/2019 BOND RENEWAL-RINK		3911 12/21/18 /19-12/31/21	270.00



12/21/2018 07:12 ask

Cleveland Metroparks
A/P CASH DISBURSEMENTS

P 10 apcshdsb

CHECK 262039 TOTAL: 270.00

NUMBER OF CHECKS 24 *** CASH ACCOUNT TOTAL *** 178,325.67

*** GRAND TOTAL *** 178,325.67



 12/28/2018 07:08
 Cleveland Metroparks

 ask
 A/P CASH DISBURSEMENTS

CASH ACCOUNT: 0000000 100000 Cash CHECK NO CHK DATE TYPE VENDOR NAME	VOUCHER INVOICE	INV DATE	PO	CHECK RUN	NET
		INVOICE DTL DESC			
262040 12/28/2018 PRTD 1225 AT & T Invoice: 216 361-0040 985 2	216 361-0040 98	35 2 12/13/201 2018 TELEPHONE 12			487.99
Invoice: 216 664-5696 684 4	216 664-5696 68	34 4 12/13/201 2018 TELEPHONE 12			103.03
Invoice: 216 664-5696 684 4	216 664-5696 68	34 4 12/13/201 2018 TELEPHONE 12	8 /13/18-1/1	12/28/18 12/19	155.96
Invoice: 216 736-3030 388 8	216 736-3030 38	38 8 12/16/201 2018 TELEPHONE 12			84.22
Invoice: 216 881-1758 338 1	216 881-1758 33	38 1 12/26/201 2018 TELEPHONE 12			191.32
Invoice: 440 356-9498 109 3	440 356-9498 10)9 3 12/13/201 2018 TELEPHONE 12	8 20172366 /13/18-1/1	5 12/28/18 12/19	39.52
Invoice: 440 572-9990 713 7	440 572-9990 71	l3 7 12/13/201 2018 TELEPHONE 12		12/28/18 L2/19	147.63
Invoice: 440 572-9990 713 7	440 572-9990 71	l3 7 12/13/201 2018 TELEPHONE 12			48.10
Invoice: 440 943-5414 114 7	440 943-5414 11	14 7 12/16/201 2018 TELEPHONE 12			263.50
Invoice: 216 341-3152 279 0	216 341-3152 27	79 0 12/19/201 2018 TELEPHONE 12			552.36
Invoice: 440 842-3312 684 1	440 842-3312 68	34 1 12/22/201 2018 TELEPHONE 12			261.18
Invoice: 440 617-9343 289 5	440 617-9343 28	39 5 12/22/201 2018 TELEPHONE 12			47.83
Invoice: 216 431-3280 467 5	216 431-3280 46	57 5 12/22/201 2018 TELEPHONE 12			83.36
Invoice: 440 248-5919 119 0	440 248-5919 11	L9 0 12/19/201 2018 TELEPHONE 12		12/28/18 L8/19	333.56
Invoice: 440 877-1104 159 6	440 877-1104 15	59 6 12/19/201 2018 TELEPHONE 12			168.22
Invoice: 440 835-0360 022 5	440 835-0360 02	22 5 12/19/201 2018 TELEPHONE 12	8 /19/18-1/1	12/28/18 L8/19	123.65
Invoice: 440 734-7929 919 6	440 734-7929 91		8 20172366	5 12/28/18	168.44



 12/28/2018 07:08
 Cleveland Metroparks

 ask
 A/P CASH DISBURSEMENTS

 p
 2

 apcshdsb

CASH ACCOUNT: 0000000 100000 CHECK NO CHK DATE TYPE VENDOR		VOUCHER	INVOICE		INV DA	ΙΤΕ	PO	CHECK RUN	NET
				INVOIC	E DTL DES	C			
						CHEC	C	262040 TOTAL:	3,259.87
262041 12/28/2018 PRTD 1225 Invoice: 171-794-5693 653			171-794-5693 65	53 2018 Lo	12/11/2 ONG DISTA	018 2 NCE 1	20172 12/11	2366 12/28/18 1/18	31.44
						CHEC	ζ	262041 TOTAL:	31.44
262042 12/28/2018 PRTD 103 Invoice: PAYROLL 12/28/18	BAYCRAFTERS		PAYROLL 12/28/1		12/28/2 MPLOYEE D				19.03
						CHEC	ζ	262042 TOTAL:	19.03
262043 12/28/2018 PRTD 1417 Invoice: PAYROLL 12/28/18	CAMP CHEERFUL		PAYROLL 12/28/1		12/28/2 MPLOYEE D			12/28/18	271.38
						CHEC	ζ	262043 TOTAL:	271.38
262044 12/28/2018 PRTD 1418 Invoice: PAYROLL 12/28/18	CANINE COMPANIONS FO		PAYROLL 12/28/1		12/28/2 MPLOYEE D			12/28/18	246.99
						CHEC	ζ	262044 TOTAL:	246.99
262045 12/28/2018 PRTD 1521 Invoice: PAYROLL 12/28/18	CLEVELAND FOUNDATION		PAYROLL 12/28/1		12/28/2 MPLOYEE D		rions	12/28/18	135.65
						CHEC	ζ	262045 TOTAL:	135.65
262046 12/28/2018 PRTD 1530 Invoice: PAYROLL 12/28/18	CLEVELAND METROPARKS		PAYROLL 12/28/1		12/28/2 MPLOYEE D		rions	12/28/18	15,956.75
						CHEC	ζ	262046 TOTAL:	15,956.75
262047 12/28/2018 PRTD 1534 Invoice: PAYROLL 12/28/18	CLEVELAND MUNICIPAL		PAYROLL 12/28/1		12/28/2 MPLOYEE D			12/28/18	435.00
						CHEC	ζ	262047 TOTAL:	435.00
262048 12/28/2018 PRTD 1540 Invoice: 1431171392994	CLEVELAND PUBLIC POW		1431171392994	2018 E	12/20/2 LECTRICIT				167.59
						CHEC	ζ	262048 TOTAL:	167.59



 12/28/2018 07:08
 Cleveland Metroparks

 ask
 A/P CASH DISBURSEMENTS

CASH ACCOUNT: 0000000 100000 CHECK NO CHK DATE TYPE VENDOR	Cash NAME	VOUCHER	INVOICE		INV	DATE	PO	CHECK RUN	NET
				INVO	DICE DTL I	DESC			
262049 12/28/2018 PRTD 212 Invoice: PAYROLL 12/28/18	CLEVELAND ZOOLOGICAL		PAYROLL 12/2	28/18 2018	12/28 B EMPLOYER	3/2018 E DEDUC	CTIONS	12/28/18	342.87
						CHEC	CK 2	262049 TOTAL:	342.87
262050 12/28/2018 PRTD 193 Invoice: 40818	NORTHEAST OHIO REGIO		40818	2018	12/18 STORMWAT			361 12/28/18 QUARTER	64,430.08
Invoice: 40818*			40818*	2018	12/18 STORMWAT	3/2018 TER FEE	S-4TH	12/28/18 QUARTER	6,105.41
						CHEC	ck 2	262050 TOTAL:	70,535.49
262051 12/28/2018 PRTD 1557 Invoice: 1016440000	CITY OF CLEVELAND		1016440000	2018	12/17 3 WATER 11	7/2018 L/15-12		12/28/18	9.00
Invoice: 1591030000			1591030000	2018	12/13 WATER 11			199 12/28/18 3	50.01
Invoice: 1893740000			1893740000	2018	12/17 B WATER 11			199 12/28/18 3	185.42
Invoice: 4230810000			4230810000	2018	12/17 B WATER 11	7/2018 L/14-12	201813 2/13/18	199 12/28/18 3	28.24
Invoice: 4533710000			4533710000	2018	12/14 B WATER 11	4/2018 L/14-12		12/28/18	63.85
Invoice: 5430431051			5430431051	2018	12/14 B WATER 11			199 12/28/18 3	9.00
Invoice: 5533710000			5533710000	2018	12/14 B WATER 11			199 12/28/18 3	253.95
Invoice: 6086510000			6086510000	2018	12/17 B WATER 11			199 12/28/18 3	633.53
Invoice: 7669440000			7669440000	2018	12/17 B WATER 11	7/2018 L/15-12	2/14/18	12/28/18	9.00
Invoice: 0260440000			0260440000	2018	12/19 B WATER 11	9/2018 L/19-12	2/18/18	12/28/18	17.65
Invoice: 2123810000			2123810000	2018	12/19 B WATER 11			199 12/28/18 3	67.18
Invoice: 2157925190			2157925190	2018	12/19 WATER 11			199 12/28/18 3	112.81



 12/28/2018 07:08
 Cleveland Metroparks

 ask
 A/P CASH DISBURSEMENTS

CASH ACCOUNT: 0000000 100000 Cash CHECK NO CHK DATE TYPE VENDOR NAME VOUC	HER INVOICE	INV DATE	PO	CHECK RUN	NET
		INVOICE DTL DESC			
Invoice: 2713198409	2713198409	12/19/2018 2018 WATER 11/19-12		12/28/18	300.39
Invoice: 3339530000	3339530000	12/20/2018 2018 WATER 11/20-12		12/28/18	9.00
Invoice: 4123810000	4123810000	12/19/2018 2018 WATER 11/19-12		12/28/18	113.78
Invoice: 7590810000	7590810000	12/19/2018 2018 WATER 11/20-12		12/28/18	151.98
Invoice: 9160440000	9160440000	12/19/2018 2018 WATER 11/19-12		12/28/18	112.04
Invoice: 9523810000	9523810000	12/19/2018 2018 WATER 11/19-12		12/28/18	17.65
Invoice: 9700232333	9700232333	12/19/2018 2018 WATER 11/19-12		12/28/18	17.65
Invoice: 9793740000	9793740000	12/18/2018 2018 WATER 11/15-12		12/28/18	462.73
		CHEC	K 2620	51 TOTAL:	2,624.86
262052 12/28/2018 PRTD 214 CLUB METRO Invoice: PAYROLL 12/28/18	PAYROLL 12/28/	18 12/28/2018 2018 EMPLOYEE DEDUC		12/28/18	266.73
		CHEC	К 2620	52 TOTAL:	266.73
262053 12/28/2018 PRTD 1571 COLUMBIA GAS OF OHIO Invoice: 12450234 001 000 5	12450234 001 00	00 5 12/18/2018 2018 GAS 11/14-12/1	20181174 7/18	12/28/18	97.00
		CHEC	K 2620	53 TOTAL:	97.00
262054 12/28/2018 PRTD 1577 COMMITTEE FOR OUR CL Invoice: PAYROLL 12/28/18	PAYROLL 12/28/1	12/28/2018 2018 EMPLOYEE DEDUC		12/28/18	172.90
		CHEC	K 2620	54 TOTAL:	172.90
262055 12/28/2018 PRTD 6887 COMMUNITY WEST FOUND Invoice: PAYROLL 12/28/18	PAYROLL 12/28/	18 12/28/2018 2018 EMPLOYEE DEDUC		12/28/18	7.85
		CHEC	к 2620	55 TOTAL:	7.85



 12/28/2018 07:08
 Cleveland Metroparks

 ask
 A/P CASH DISBURSEMENTS

 P
 5

 apcshdsb

CASH ACCOUNT: 0000000 100000 CHECK NO CHK DATE TYPE VENDOR		INVOICE	INV D	ATE PO)	CHECK RUN	NET
		:	INVOICE DTL DE	sc			
262056 12/28/2018 PRTD 1739 Invoice: 3 5000 5166 6994		3 5000 5166 6994	12/14/ 2018 GAS 11/13			12/28/18	220.85
Invoice: 3 5000 5460 4331		3 5000 5460 4331 :	12/17/ 2018 GAS 11/14			12/28/18	115.86
Invoice: 8 4409 0013 3982		8 4409 0013 3982	12/17/ 2018 GAS 11/14			12/28/18	276.12
Invoice: 8 5000 6744 9285		8 5000 6744 9285	12/14/ 2018 GAS 11/13			12/28/18	518.10
				CHECK	2620	56 TOTAL:	1,130.93
262057 12/28/2018 PRTD 314 Invoice: PAYROLL 12/28/18		PAYROLL 12/28/18	12/28/ 2018 EMPLOYEE			12/28/18	27.64
				CHECK	2620	57 TOTAL:	27.64
262058 12/28/2018 PRTD 1910 Invoice: PAYROLL 12/28/18			12/28/ 2018 EMPLOYEE			12/28/18	32.35
				CHECK	2620	58 TOTAL:	32.35
262059 12/28/2018 PRTD 1942 Invoice: PAYROLL 12/28/18		PAYROLL 12/28/18	12/28/ 2018 EMPLOYEE			12/28/18	98.18
				CHECK	2620	59 TOTAL:	98.18
262060 12/28/2018 PRTD 385 Invoice: PAYROLL 12/28/18		PAYROLL 12/28/18	12/28/ 2018 EMPLOYEE			12/28/18	235.85
				CHECK	2620	60 TOTAL:	235.85
262061 12/28/2018 PRTD 2041 Invoice: 110 025 329 738	ILLUMINATING COMPANY	110 025 329 738	12/21/ 2018 ELECTRICI	2018 201 TY 11/16	81176 -12/18	12/28/18	233.18
Invoice: 110 094 768 196		110 094 768 196	12/21/ 2018 ELECTRICI				62.86
Invoice: 110 094 772 685		110 094 772 685	12/21/ 2018 ELECTRICI	2018 201 TY 11/17	81176 -12/17	12/28/18	361.36
Invoice: 110 021 084 758		110 021 084 758	12/27/ 2018 ELECTRICI				29.13



 12/28/2018 07:08
 Cleveland Metroparks
 P 6

 ask
 A/P CASH DISBURSEMENTS
 apcshdsb

CASH ACCOUNT: 0000000 100000 Cash CHECK NO CHK DATE TYPE VENDOR NAME VOI	UCHER INVOICE	INV DATE	PO CHECK RUN	NET NET
		INVOICE DTL DESC		
Invoice: 110 021 084 816	110 021 084 816	12/27/2018 2 2018 ELECTRICITY 11/	20181176 12/28/18 /28-12/28/18	29.13
Invoice: 110 025 083 921	110 025 083 921	12/27/2018 2 2018 ELECTRICITY 11/	20181176 12/28/18 /22-12/20/18	65.81
Invoice: 110 025 251 213	110 025 251 213	12/21/2018 2 2018 ELECTRICITY 11/	20181176 12/28/18 /22-12/20/18	63.05
Invoice: 110 025 373 728	110 025 373 728	12/26/2018 2 2018 ELECTRICITY 11/	20181176 12/28/18 /16-12/18/18	100.64
Invoice: 110 025 373 728	110 025 373 728	12/26/2018 2018 ELECTRICITY 11/	12/28/18 /16-12/18/18	20.16
Invoice: 110 025 995 876	110 025 995 876	12/07/2018 2 2018 ELECTRICITY 11/	20181176 12/28/18 /4-12/4/18	155.66
Invoice: 110 026 195 997	110 026 195 997	12/07/2018 2 2018 ELECTRICITY 11/	20181176 12/28/18 /4-12/4/18	78.31
Invoice: 110 026 895 448	110 026 895 448	12/18/2018 2 2018 ELECTRICITY 11/	20181176 12/28/18 /14-12/13/18	80.56
Invoice: 110 026 895 554	110 026 895 554	12/18/2018 2 2018 ELECTRICITY 11/	20181176 12/28/18 /15-12/13/18	204.43
Invoice: 110 051 994 108	110 051 994 108	12/26/2018 2018 ELECTRICITY 11/	12/28/18 /16-12/18/18	205.01
Invoice: 110 110 732 010	110 110 732 010	12/26/2018 2 2018 ELECTRICITY 11/		72.41
Invoice: 110 127 314 372	110 127 314 372	12/26/2018 2 2018 ELECTRICITY 11/	20181176 12/28/18 /21-12/20/18	63.19
		CHECK	262061 TOTAL:	1,824.89
262062 12/28/2018 PRTD 508 LAKE ERIE NATURE & S Invoice: PAYROLL 12/28/18	PAYROLL 12/28/1	8 12/28/2018 2018 EMPLOYEE DEDUCT	12/28/18 TIONS	116.31
		CHECK	262062 TOTAL:	116.31
262063 12/28/2018 PRTD 2443 NORTHEAST OHIO REGIO Invoice: 7553832680	7553832680	12/14/2018 2 2018 SEWER 11/13-12/	20181205 12/28/18 /12/18	4.95
Invoice: 9179550002	9179550002	12/13/2018 2 2018 SEWER 11/12-12/	20181205 12/28/18 /11/18	439.98
	0292950001	12/11/2018 2	20181205 12/28/18	22.87



 12/28/2018 07:08
 Cleveland Metroparks

 ask
 A/P CASH DISBURSEMENTS

 P 7

 apcshdsb

CASH ACCOUNT: 0000000 100000 Cash CHECK NO CHK DATE TYPE VENDOR NAME	VOUCHER	INVOICE		INV DATE	PO	CHECK RUN	NET
			INVOI	CE DTL DESC			
Invoice: 0292950001			2018	SEWER 11/9-1	2/10/18		
Invoice: 2328255709		2328255709	2018	12/11/201 SEWER 11/8-1		205 12/28/18	273.75
Invoice: 7533950001		7533950001	2018	12/11/201 SEWER 11/9-1		05 12/28/18	4.95
Invoice: 6266780000		6266780000	2018	12/10/201 SEWER 11/7-1		05 12/28/18	58.71
				CH	ECK 2	62063 TOTAL:	805.21
262064 12/28/2018 PRTD 1624 NUTRIEN AG SOLUTIONS Invoice: 37907085	5	37907085	2018	12/21/201 FUNGICIDE BI		37 12/28/18	1,545.00
Invoice: 37907082		37907082	2018	12/21/201 FUNGICIDE/HE		37 12/28/18 BID 6315	933.15
Invoice: 37907083		37907083	2018	12/21/201 FUNGICIDE BI		37 12/28/18	3,263.60
Invoice: 37907084		37907084	2018	12/21/201 FUNGICIDE BI	.8 201816 D 6315	37 12/28/18	1,935.36
				CH	ECK 2	62064 TOTAL:	7,677.11
262065 12/28/2018 PRTD 659 OHIO DEFERRED COMPEN Invoice: PAYROLL 12/28/18	1	PAYROLL 12/28/1		12/28/201 EMPLOYEE DED		12/28/18	78,481.56
				CH	ECK 2	62065 TOTAL:	78,481.56
262066 12/28/2018 PRTD 2535 OHIO EDISON Invoice: 110 009 931 681		110 009 931 681		12/20/201 ELECTRICITY		.81 12/28/18 /18/18	196.85
Invoice: 110 094 520 068		110 094 520 068		12/20/201 ELECTRICITY		.81 12/28/18 /18/18	14.57
Invoice: 110 134 544 011		110 134 544 011		12/20/201 ELECTRICITY		.81 12/28/18 /18/18	65.74
Invoice: 110 009 864 973		110 009 864 973		12/21/201 ELECTRICITY		.81 12/28/18 /18/18	375.61
Invoice: 110 009 931 731		110 009 931 731		12/21/201 ELECTRICITY		.81 12/28/18 /18/18	149.80
Invoice: 110 010 079 512		110 010 079 512		12/21/201 ELECTRICITY		81 12/28/18 /18/18	196.16



 12/28/2018 07:08
 Cleveland Metroparks

 ask
 A/P CASH DISBURSEMENTS

 P 8

 apcshdsb

CASH ACCOUNT: 0000000 100000 Cash CHECK NO CHK DATE TYPE VENDOR NAME V	OUCHER INVOICE		INV DATE	PO	CHECK RUN	NET
		INVO	DICE DTL DESC			
Invoice: 110 010 131 511	110 010	131 511 2018	12/21/201 B ELECTRICITY		1181 12/28/18 12/18/18	61.10
Invoice: 110 010 496 401	110 010	496 401 2018	12/27/201 B ELECTRICITY		1181 12/28/18 12/19/18	68.33
Invoice: 110 010 565 916	110 010	565 916 2018	12/26/201 B ELECTRICITY		1181 12/28/18 12/18/18	334.53
Invoice: 110 010 566 062	110 010	566 062 2018	12/26/201 B ELECTRICITY		1181 12/28/18 12/19/18	103.38
Invoice: 110 078 578 371	110 078	578 371 2018	12/27/201 B ELECTRICITY		1181 12/28/18 12/19/18	77.88
Invoice: 110 111 467 772	110 111	467 772 2018	12/27/201 B ELECTRICITY		1181 12/28/18 12/21/18	445.27
			CH	IECK	262066 TOTAL:	2,089.22
262067 12/28/2018 PRTD 2560 OHIO TEAMSTERS CR UN Invoice: PAYROLL 12/28/18	PAYROLL		12/28/201 B EMPLOYEE DED		12/28/18 S	700.00
			CH	ECK	262067 TOTAL:	700.00
262068 12/28/2018 PRTD 682 OHIO'S FIRST CLASS C Invoice: PAYROLL 12/28/18	PAYROLL		12/28/201 B EMPLOYEE DED		12/28/18 S	2,312.00
			CH	ECK	262068 TOTAL:	2,312.00
262069 12/28/2018 PRTD 685 OLMSTED HISTORICAL S Invoice: PAYROLL 12/28/18	PAYROLL		12/28/201 B EMPLOYEE DED		12/28/18 S	2.00
			CH	IECK	262069 TOTAL:	2.00
262070 12/28/2018 PRTD 2585 OPERS-EMPLOYER CONTR Invoice: PAYROLL 12/28/18	PAYROLL		12/28/201 B EMPLOYEE PIC		12/28/18	154,627.47
Invoice: PAYROLL 12/28/18	PAYROLL	12/28/18 2018	12/28/201 B EMPLOYEE RAN		12/28/18 CKUP	30,837.79
Invoice: PAYROLL 12/28/18	PAYROLL		12/28/201 B EMPLOYER PIC		12/28/18	216,478.46
Invoice: PAYROLL 12/28/18	PAYROLL	12/28/18 2018	12/28/201 B EMPLOYER RAN		12/28/18 CKUP	42,935.69



12/28/2018 07:08 ask

Cleveland Metroparks
A/P CASH DISBURSEMENTS

P 9 apcshdsb

CASH ACCOUNT: 0000000 100000 CHECK NO CHK DATE TYPE VENDOR	Cash NAME	VOUCHER	INVOICE		INV	DATE	PO	CHECK RUN	NET
				INV	OICE DTL	DESC			
						CHEC	CK	262070 TOTAL:	444,879.41
262071 12/28/2018 PRTD 7164 Invoice: PAYROLL 12/28/18	PIONEER CREDIT RECOV		PAYROLL 1	2/28/18 201	12/2 L8 EMPLOYE		CTION	12/28/18 S	130.35
						CHEC	CK	262071 TOTAL:	130.35
262072 12/28/2018 PRTD 921 Invoice: PAYROLL 12/28/18	THE FIRST TEE OF CLE		PAYROLL 1		12/2 L8 EMPLOYE			12/28/18 S	60.40
						CHEC	CK	262072 TOTAL:	60.40
262073 12/28/2018 PRTD 3101 Invoice: PAYROLL 12/28/18	TRUSTMARK VOLUNTARY		PAYROLL 1		12/2 L8 EMPLOYE			12/28/18 S	1,070.87
						CHEC	CK	262073 TOTAL:	1,070.87
262074 12/28/2018 PRTD 3101 Invoice: PAYROLL 12/28/18	TRUSTMARK VOLUNTARY		PAYROLL 1	2/28/18 201	12/2 L8 EMPLOYE			12/28/18 S	1,720.35
						CHEC	CK	262074 TOTAL:	1,720.35
262075 12/28/2018 PRTD 3115 Invoice: 045-239286	TYLER TECHNOLOGIES,		045-23928		09/2 NANCIAL SO		2016	0337 12/28/18	28,375.05
						CHEC	CK	262075 TOTAL:	28,375.05
262076 12/28/2018 PRTD 3130 Invoice: PAYROLL 12/28/18	UNITED NEGRO COLLEGE		PAYROLL 1	2/28/18 201	12/2 L8 EMPLOYE			12/28/18 S	42.69
						CHEC	CK	262076 TOTAL:	42.69
262077 12/28/2018 PRTD 971 Invoice: PAYROLL 12/28/18	UNITED WAY OF GREATE		PAYROLL 1	2/28/18	12/2 L8 EMPLOYE			12/28/18 S	298.59
						CHEC	CK	262077 TOTAL:	298.59
262078 12/28/2018 PRTD 3177 Invoice: 942217495-00001	VERIZON WIRELESS		942217495		12/1 JTER 11/16			2191 12/28/18	84.58
						CHEC	CK	262078 TOTAL:	84.58



12/28/2018 07:08 ask

Cleveland Metroparks
A/P CASH DISBURSEMENTS

P 10 apcshdsb

CASH ACCOUNT: 0000000 100000 Cash CHECK NO CHK DATE TYPE VENDOR NAME	VOUCHER INVOICE	INV DA	TE PO	CHECK RUN	NET
	INVO	ICE DTL DES	С		
262079 12/28/2018 PRTD 3177 VERIZON WIRELESS Invoice: 442187530-00002	442187530-00002 CISC	12/15/2 O ROUTER 11		91 12/28/18 .8	104.65
		(CHECK 26	2079 TOTAL:	104.65
	NUMBER OF CHECKS 40	*** (CASH ACCOUN	IT TOTAL ***	666,871.59
		COUNT	AMC	DUNT	
	TOTAL PRINTED CHECKS	40	666,871	59	
			*** GRAN	ND TOTAL ***	666,871.59



CASH ACCOUNT: 0000000 10 ECK NO CHK DATE TYPE V	0000 Cash ENDOR NAME	VOUCHER	INVOICE		INV DATE	PO	CHECK RUN	NET
				INVOICE	DTL DESC			
262080 01/04/2019 PRTD Invoice: JAN/FEB/MAR	29 AD-RACK, INC 2019		JAN/FEB/MAR		12/07/2018 VERTISING S		477 01/04/19	330.00
					CHE	CK :	262080 TOTAL:	330.00
262081 01/04/2019 PRTD Invoice: 526195303	1098 ADP, LLC		526195303	2018 EN			535 01/04/19 CRUALS/ATTENDAN	537.71 CE TO 11/30
Invoice: 526195305			526195305	2018 REC			535 01/04/19 NT THRU 12/31/1	750.00
					CHE	CK :	262081 TOTAL:	1,287.71
262082 01/04/2019 PRTD Invoice: 401433312	1100 ADT SECURITY SERVICE	Ε	401433312	18'-19'			868 01/04/19 ECURITY SERV.12	42.99 /29-1/28/19
					CHE	CK :	262082 TOTAL:	42.99
262083 01/04/2019 PRTD Invoice: 0008943909	1102 ADVANCE OHIO		0008943909	2018 BII	12/17/2018 D LEGAL NOT		363 01/04/19	407.68
					CHE	CK :	262083 TOTAL:	407.68
262084 01/04/2019 PRTD Invoice: 12-519	32 ADVANCED FRYER SOLUT	Г	12-519	2018 MEF			129 01/04/19 R MGMT.SERVICE	158.00
					CHE	CK :	262084 TOTAL:	158.00
262085 01/04/2019 PRTD Invoice: 69943	1115 AGILE NETWORK BUILDE	Ε	69943	2018 ED0			464 01/04/19 SERVICE- DECEMB	498.00 ER
					CHE	CK :	262085 TOTAL:	498.00
262086 01/04/2019 PRTD Invoice: 804064225	1170 AMERIGAS PROPANE LP		804064225	2018 HE	12/06/2018 ATING PROPA		576 01/04/19 H	325.17
Invoice: 804066129			804066129	2018 CYI	12/07/2018 LINDER PROP		577 01/04/19 O	40.95
Invoice: 804066453			804066453	2018 HE	12/08/2018 ATING PROPA		01/04/19 SENECA	.01
Invoice: 804072662			804072662	2018 НЕД	12/20/2018 ATING PROPA		575 01/04/19 FORD	331.44



01/04/2019 08:04 ask

Cleveland Metroparks
A/P CASH DISBURSEMENTS

P 2 apcshdsb

CASH ACCOUNT: 0000000 1 CHECK NO CHK DATE TYPE	.00000 Cash VENDOR NAME	VOUCHER	INVOICE	INV DATE PO CHECK RUN	NET
				INVOICE DTL DESC	
				CHECK 262086 TOTAL:	697.57
262087 01/04/2019 PRTD Invoice: 12152018	1176 ANGELS HAVEN HORSE R		12152018	12/15/2018 20183506 01/04/19 2018 EVERGREEN FARM TOUR/PROGRAM	250.00
				CHECK 262087 TOTAL:	250.00
262088 01/04/2019 PRTD Invoice: 71273	75 APPLE MOBILE LEASING		71273	12/17/2018 20181211 01/04/19 18'-19' MOUNTED UNIT TRAILER RENTAL 12/17-1/13/	725.00 /19
				CHECK 262088 TOTAL:	725.00
262089 01/04/2019 PRTD Invoice: 996026580	1199 ARAMARK UNIFORM SERV		996026580	11/29/2018 20172483 01/04/19 2018 OHIO & ERIE CANAL MAT SERVICE	10.95
Invoice: 996030463			996030463	12/11/2018 20181152 01/04/19 2018 CHALET MAT SERVICE	13.45
Invoice: 996030823			996030823	12/12/2018 20172604 01/04/19 2018 MERWIN'S WHARF MAT SERVICE	13.29
Invoice: 996030854			996030854	12/12/2018 20181113 01/04/19 2018 SHAWNEE MAT SERVICE	7.10
Invoice: 996033154			996033154	12/19/2018 20172513 01/04/19 2018 WILDWOOD MAT SERVICE	9.80
Invoice: 996033155			996033155	12/19/2018 20172513 01/04/19 2018 EUCLID MAT SERVICE	17.50
Invoice: 996033253			996033253	12/19/2018 20172454 01/04/19 2018 BEDFORD MAT SERVICE	9.70
Invoice: 996033314			996033314	12/19/2018 20172568 01/04/19 2018 R.RIVER FRONT BLDG.MAT SERVICE	124.25
Invoice: 996033315			996033315	12/19/2018 20172568 01/04/19 2018 R.RIVER BACK BLDG.MAT SERVICE	179.50
Invoice: 996033805			996033805	12/20/2018 20172936 01/04/19 2018 CWC MAT SERVICE	8.85
Invoice: 996033221			996033221	12/19/2018 20172604 01/04/19 2018 MERWIN'S WHARF MAT SERVICE	13.29
Invoice: 996035661			996035661	12/26/2018 20172604 01/04/19 2018 MERWIN'S WHARF MAT SERVICE	13.29



CASH ACCOUNT: 0000000 100000 Cash CHECK NO CHK DATE TYPE VENDOR NAME	VOUCHER	INVOICE	INV DATE	PO	CHECK RUI	N NET
			INVOICE DTL DESC			
			СНЕ	CK 2620	89 TOTAL:	420.97
262090 01/04/2019 PRTD 1225 AT & T Invoice: 216 961-9178 021 8		216 961-9178	021 8 12/22/2018 2018 TELEPHONE 12/			80.91
Invoice: 216 961-9178 021 8		216 961-9178	021 8 12/22/2018 2018 TELEPHONE 12/		01/04/19 /19	6.90
Invoice: 440 887-1964 770 8		440 887-1964	770 8 12/22/2018 2018 TELEPHONE 11/			293.01
Invoice: 440 333-0305-189 6		440 333-0305-	-189 6 12/25/2018 2018/2019 TELEPHON		01/04/19 -1/24/19	215.54
Invoice: 440 546-1555 893 5		440 546-1555	893 5 12/22/2018 2018/2019 TELEPHON			211.27
Invoice: 440 546-1555 893 5		440 546-1555	893 5 12/22/2018 2018/2019 TELEPHON		01/04/19 -1/21/19	67.88
Invoice: 440 546-7797 470 7		440 546-7797	470 7 12/22/2018 2018/2019 TELEPHON	E 12/22/18	01/04/19 -1/21/19	168.36
			CHE	CK 2620	90 TOTAL:	1,043.87
262091 01/04/2019 PRTD 1225 AT & T Invoice: 831-000-3818 543		831-000-3818	543 12/19/2018 2018 TELEPHONE 12/		01/04/19	296.52
Invoice: 831-000-6100 341		831-000-6100	341 12/19/2018 2018 TELEPHONE 12/		01/04/19	989.67
Invoice: 831-000-3818 538		831-000-3818	538 12/19/2018 2018 TELEPHONE 12/		01/04/19	2,283.08
			CHE	CK 2620	91 TOTAL:	3,569.27
262092 01/04/2019 PRTD 1228 AT&T Invoice: SB107109		SB107109	12/12/2018 2018-2019 SLEEPY T			101.42
			CHE	CK 2620	92 TOTAL:	101.42
262093 01/04/2019 PRTD 91 AUDIO VISU Invoice: 1279217	UAL INNOVAT	1279217	12/10/2018 2018 PORTABLE LCD		01/04/19	220.00
Invoice: 1279751		1279751	12/11/2018 2018 PORTABLE LCD		01/04/19	1,300.00
		1279787	12/11/2018	20183821	01/04/19	612.00



01/04/2019 08:04 ask

Cleveland Metroparks A/P CASH DISBURSEMENTS

P 4 apcshdsb

ASH ACCOUNT: 0000000 100000 Cash CK NO CHK DATE TYPE VENDOR NAME	VOUCHER	INVOICE		INV DAT	E P)	CHECK RUN	NET
			INVO	ICE DTL DESC				
Invoice: 1279787			2018	PORTABLE LC	D SET	JP		
Invoice: 1280028		1280028	2018				01/04/19 CHANNEL WI-FI	5,850.00 SERVERS
Invoice: 1280502		1280502	2018	12/13/20 PORTABLE LC			01/04/19	2,580.00
Invoice: 1281232		1281232	2018	12/17/20 ZOO AV PRO			01/04/19 KOUT CABLES	120.00
				C	HECK	262	093 TOTAL:	10,682.00
62094 01/04/2019 PRTD 1259 B & H PHOTO-VIDEO Invoice: 150974476		150974476	2018	12/04/20 AUDIO RECOR			01/04/19 HONES	1,308.00
Invoice: 151464567		151464567	2018	12/11/20 Z V1 SPHERI			01/04/19 CAMERA	7,989.00
				C	HECK	262	094 TOTAL:	9,297.00
62095 01/04/2019 PRTD 102 BAY VILLAGE, CITY OF Invoice: 888.10012.1		888.10012.1	2019	01/01/20 SEWER MTCE			01/04/19 RTER	429.37
				C	HECK	262	095 TOTAL:	429.37
62096 01/04/2019 PRTD 107 KAREN BECK Invoice: 1/19/19		1/19/19	2019				01/04/19 NIGHT SPECIAL	100.00
				C	HECK	262	096 TOTAL:	100.00
62097 01/04/2019 PRTD 108 CITY OF BEDFORD Invoice: EGBE-018753-0000-01		EGBE-018753-000		01/02/20 WATER 10/19			01/04/19	253.89
Invoice: WILS-000197-0000-01		WILS-000197-000		01/02/20 WATER 10/19			01/04/19	28.47
Invoice: EGBE-000175-0000-01		EGBE-000175-000		12/01/20 WATER 10/19			01/04/19	14.88
Invoice: EGBE-000175-0000-01		EGBE-000175-000		12/01/20 WATER 10/19		9/18	01/04/19	13.59
Invoice: EGBE-18753A-0000-01		EGBE-18753A-000		12/01/20 WATER 10/17		18	01/04/19	234.37
Invoice: EGBE-18753A-0000-01		EGBE-18753A-000		12/01/20 WATER 10/17			01/04/19	111.81



CASH ACCOUNT: 0000000 10 CHECK NO CHK DATE TYPE V	0000 Cash ENDOR NAME	VOUCHER	INVOICE	INV DATE	PO	CHECK RUN	NET
				INVOICE DTL DESC			
				CHE	CK	262097 TOTAL:	657.01
262098 01/04/2019 PRTD Invoice: 91739	118 BEST TRUCK EQUIPMENT	Γ	91739	12/11/2018 2018 VBOX SPREADER		33885 01/04/19 BROOKSIDE	5,367.00
				CHE	CK	262098 TOTAL:	5,367.00
262099 01/04/2019 PRTD Invoice: 40473	1328 BIOSOLUTIONS, LLC		40473	12/04/2018 2018 ALBION WOODS		32117 01/04/19 TEST	25.00
				CHE	CK	262099 TOTAL:	25.00
262100 01/04/2019 PRTD Invoice: 43541	124 BLAIN'S FOLDING SERV	I	43541	11/29/2018 2018 TIME TO EXPLO		00019 01/04/19 DLDING CHARGES	213.15
				CHE	CK	262100 TOTAL:	213.15
262101 01/04/2019 PRTD Invoice: 000078	6616 BLOOM ARTISAN BAKERY	Ĭ.	000078	11/27/2018 2018 MERWIN'S WHAR		32376 01/04/19 6307	68.70
Invoice: 000097			000097	12/06/2018 2018 MERWIN'S WHAR		32376 01/04/19 6307	47.04
Invoice: 000105			000105	12/10/2018 2018 MERWIN'S WHAR		32376 01/04/19 6307	98.40
Invoice: 000116			000116	12/17/2018 2018 MERWIN'S WHAR		32376 01/04/19 6307	69.60
				CHE	CK	262101 TOTAL:	283.74
262102 01/04/2019 PRTD Invoice: 294362	1345 BOB GILLINGHAM FORD,		294362	11/08/2018 2018 F-450 FRONT A		33560 01/04/19 EBUILD	1,366.84
				CHE	CK	262102 TOTAL:	1,366.84
262103 01/04/2019 PRTD Invoice: 4209	1356 CHRISTOPHER'S CLOTHI	[4209	12/03/2018 2018 UNIFORM BID 6		31849 01/04/19	100.00
Invoice: 4214			4214	12/05/2018 2018 UNIFORM BID 6		32214 01/04/19	287.25
Invoice: 4218			4218	12/05/2018 2018 UNIFORM BID 6		32214 01/04/19	53.00



01/04/2019 08:04 | Cleveland Metroparks | P 6 | apcshdsb

NET	CHECK RUN	PO	INV DATE	INVOICE	VOUCHER	000 Cash NDOR NAME	0000000 10000 ATE TYPE VENI	CK NO CHK DA
			CE DTL DESC					
76.00	01/04/19		12/05/2018 UNIFORM BID 63	4219			4219	Invoice:
175.50	01/04/19		12/03/2018 UNIFORM BID 63	4211			4211	Invoice:
162.25	01/04/19		12/05/2018 UNIFORM BID 63	4213			4213	Invoice:
20.75	01/04/19		12/14/2018 UNIFORM BID 63	4227			4227	Invoice:
246.00	01/04/19		12/20/2018 UNIFORM BID 63	4231			4231	Invoice:
1,120.75	103 TOTAL:	K 2621	CHEC					
33.00	01/04/19 18		01/02/2019 SEWER MTCE 10/	284-24001-00	EIGHTS CI	132 BROADVIEW HE	/2019 PRTD 1 284-24001-00	
33.00	104 TOTAL:	K 2621	CHEC					
102.00	01/04/19 NE MTCE.SERVICE		12/14/2018 MERWIN'S WHARE	2506731	AFT BEER S	145 BUCKEYE DRAF		2105 01/04/ Invoice:
102.00	105 TOTAL:	K 2621	CHEC					
3,076.10 NS	01/04/19 RIVER 47.50 TO		12/03/2018 ROCK SALT COOR	2904462168	ICORPORATE	157 CARGILL, INC	/2019 PRTD 1 2904462168	2106 01/04/ Invoice:
3,076.10	106 TOTAL:	K 2621	CHEC					
92.60	01/04/19		12/07/2018 MERWIN'S WHARE	30244	ASSIC SEA	168 CATANESE CLA		2107 01/04/ Invoice:
204.46	01/04/19		12/12/2018 MERWIN'S WHARE	31199			31199	Invoice:
297.06	107 TOTAL:	K 2621	CHEC					
58.78	01/04/19		12/12/2018 MERWIN'S WHARE	262764	' FOODS	168 CHEF 2 CHEF		2108 01/04/ Invoice:
58.78	108 TOTAL:	K 2621	CHEC					



NET	CHECK RUN	PO	NV DATE	I	UCHER INVOICE	ash VOUCH	VENDOR I	SH ACCOUNT: 0000000 10 K NO CHK DATE TYPE
			L DESC	INVOICE DT				
1,337.00 ICE	01/04/19 INSTALL SERVI	20183707 RT REMOTE			QGX7021	VERNMENT	1445 (62109 01/04/2019 PRTD Invoice: QGX7021
807.48	01/04/19	20183645 BTOPS		12 2018 MS SU	QHB9028			Invoice: QHB9028
3,321.68		20183645 E PRO LAP		12 2018 SURFA	QHK1725			Invoice: QHK1725
2,584.00	01/04/19 IPOD TOUCH	20183691 0K2/APPLE			QHK1729			Invoice: QHK1729
3,800.00	01/04/19	20183691 JCH		12 2018 APPLE	QHR4281			Invoice: QHR4281
2,070.00	01/04/19	20183645		12 2018 SURFA	QHX3297			Invoice: QHX3297
13,920.16	09 TOTAL:	K 2621	CHECI					
928.35	01/04/19 TIONS-OCTOBER	20183296 S TRANSAC			04003101	IAN	171 (62110 01/04/2019 PRTD Invoice: 04003101
928.35	10 TOTAL:	K 2621	CHECI					
252.00	01/04/19	20190010 CORN		01 2019 DEER	00294846	RA CO-OP	4428 (62111 01/04/2019 PRTD Invoice: 00294846
252.00	11 TOTAL:	K 2621	CHECI					
37.00		20181352 SERVICE/CH		12 2018 PEST	709137	L EXTERMINATIN	1453 (62112 01/04/2019 PRTD Invoice: 709137
80.00	01/04/19	20181352 IM		12 2018 PEST	709129			Invoice: 709129
63.00	01/04/19 RWIN'S WHARF	20181352 SERVICE/ME			709138			Invoice: 709138
180.00	12 TOTAL:	K 2621	CHECI					
800.00	01/04/19	20181688 NG		12 2018 PRISO	12/4/18	SVILLE, CITY O	1487 \$	62113 01/04/2019 PRTD Invoice: 12/4/18
800.00	13 TOTAL:	K 2621	CHECI					



CASH ACCOUNT: 0000000 100000 Cash CHECK NO CHK DATE TYPE VENDOR NAME	VOUCHER	INVOICE		INV	DATE	PO	CHECK RUN	NET
			INVO	ICE DTL 1	DESC			
262114 01/04/2019 PRTD 1557 CITY OF CLEVELAND Invoice: 1327176694		1327176694	2018	12/2 WATER 1			01/04/19	9.00
Invoice: 5822020000		5822020000	2018	12/2 WATER 1			01/04/19	35.43
Invoice: 7340030000		7340030000	2018	12/2 WATER 1			01/04/19	9.00
Invoice: 4906120000		4906120000	2018	12/2 WATER 1			01/04/19	323.74
Invoice: 8872430000		8872430000	2018	12/2 WATER 1	1/2018 1/21-12		01/04/19	9.00
Invoice: 6591534531		6591534531	2018	12/2 WATER 1	4/2018 1/21-12		01/04/19	9.00
Invoice: 6783237076		6783237076	2018	12/2 WATER 1	4/2018 1/21-12		01/04/19	9.00
Invoice: 0279220000		0279220000	2018	12/2 WATER 1			01/04/19	17.65
Invoice: 0387720000		0387720000	2018	12/2 WATER 1			01/04/19	21.21
Invoice: 5591030000		5591030000	2018	12/2 WATER 1			01/04/19	21.21
Invoice: 0495802358		0495802358	2018	12/2 WATER 1:	7/2018 1/26-12		01/04/19	181.42
Invoice: 2102566153		2102566153	2018	12/2 WATER 1	6/2018 1/21-12		01/04/19	9.00
					CHE	CK 262	114 TOTAL:	654.66
262115 01/04/2019 PRTD 1571 COLUMBIA GAS OF OHIO Invoice: 12512901 002 000 4)	12512901 002		12/2 GAS 11/2			01/04/19	121.89
					CHE	CK 262	115 TOTAL:	121.89
262116 01/04/2019 PRTD 8824 CONTRACTORS STEEL CO Invoice: 1148082)	1148082	2018				01/04/19 STEEL BEAMS	6,128.96
					CHE	CK 262	116 TOTAL:	6,128.96



01/04/2019 08:04 | Clevela: ask | A/P CAS

Cleveland Metroparks A/P CASH DISBURSEMENTS

P 9 apcshdsb

CASH ACCOUNT: 0000000 100 CHECK NO CHK DATE TYPE VE		Cash NAME	VOUCHER	INVOICE	IN	V DATE	PO	CHECK RU	N NET
					INVOICE DTL	DESC			
262117 01/04/2019 PRTD Invoice: I00145445	1617	CRAIN COMMUNICATIONS		100145445	11/ 2018 ADVERT			L577 01/04/19	6,200.00
						CHEC	CK	262117 TOTAL:	6,200.00
262118 01/04/2019 PRTD Invoice: 01S-175287	1629	CTM MEDIA GROUP, INC		01s-175287	12/ 2018 ADVERT			1788 01/04/19	1,015.52
						CHEC	CK	262118 TOTAL:	1,015.52
262119 01/04/2019 PRTD Invoice: 053042014	1703	DIRECTV		053042014				1158 01/04/19 RVICE 12/18/19	124.98
						CHEC	CK	262119 TOTAL:	124.98
262120 01/04/2019 PRTD Invoice: 002894260	1703	DIRECTV		002894260		30/2018 DMIN OFF		01/04/19 SERVICE 12/29	171.98 /18-1/28/19
						CHEC	CK	262120 TOTAL:	171.98
262121 01/04/2019 PRTD Invoice: 961474	8589	DISCOUNT DRAINAGE SU		961474				3776 01/04/19 CULVERT PIPES	6,499.00
						CHEC	CK	262121 TOTAL:	6,499.00
262122 01/04/2019 PRTD Invoice: 962351/01929		DISTILLATA COMPANY		962351/019297	11/ 2018 TIMBER			1070 01/04/19	9.45
Invoice: 993294/01929	97			993294/019297				L070 01/04/19 RENTAL-DECEMBE	8.00 R 2018
						CHEC	CK	262122 TOTAL:	17.45
262123 01/04/2019 PRTD Invoice: 3 4410 0013		DOMINION ENERGY		3 4410 0013 377	'1 12/ 2018 GAS 11			1204 01/04/19	51.25
Invoice: 3 4410 0013	3771			3 4410 0013 377	'1 12/ 2018 GAS 11	27/2018 /26-12/2		01/04/19	81.91
						CHEC	CK	262123 TOTAL:	133.16
262124 01/04/2019 PRTD Invoice: 19553	288	DOMINION PEST CONTRO		19553				L491 01/04/19 CTR.SERVICE (80.00 DEC-FEB 2019)



CASH ACCOUNT: 0000000 100000 CHECK NO CHK DATE TYPE VENDOR	Cash	VOUCHER	TNVOTCE	INV DATE	PO	CHECK RUN	NET
CHECK NO CHE DATE TIPE VENDOR	NAME	VOUCHER	INVOICE	INVOICE DTL DESC	FO	CHECK KON	NEI
				CHEC	CK	262124 TOTAL:	80.00
262125 01/04/2019 PRTD 290 Invoice: 28104	PRO-TECH SECURITY SA		28104	12/13/2018 2018 ID PANEL/CARRI		3666 01/04/19	240.00
Invoice: 28134			28134	12/27/2018 2018 BALLISTICS VIS		3666 01/04/19 CARRIER	896.75
				CHEC	CK	262125 TOTAL:	1,136.75
262126 01/04/2019 PRTD 1728 Invoice: 90931531	TEREX SERVICES		90931531	12/20/2018 2018 VEHICLE REPAIR		3230 01/04/19 7ICE	10,005.93
				СНЕС	CK	262126 TOTAL:	10,005.93
262127 01/04/2019 PRTD 999998 Invoice: REIMBURSEMENT	ARMSTRONG, COREY		REIMBURSEMENT	12/17/2018 2018 BOOT ALLOWANCE		01/04/19 STRONG	150.00
				CHEC	CK	262127 TOTAL:	150.00
262128 01/04/2019 PRTD 999998 Invoice: REIMBURSEMENT	BEURSKEN, ANTHONY		REIMBURSEMENT	12/10/2018 2018 BOOT ALLOWANCE		01/04/19 RSKEN	150.00
				СНЕС	CK	262128 TOTAL:	150.00
262129 01/04/2019 PRTD 999998 Invoice: REIMBURSEMENT	BOYD, DENNIS		REIMBURSEMENT	12/12/2018 2018 BOOT ALLOWANCE		01/04/19	150.00
				CHEC	CK	262129 TOTAL:	150.00
262130 01/04/2019 PRTD 999998 Invoice: REIMBURSEMENT	BURCHFIELD, SHANNA		REIMBURSEMENT	12/10/2018 2018 BOOT ALLOWANCE		01/04/19 CHFIELD	150.00
				CHEC	CK	262130 TOTAL:	150.00
262131 01/04/2019 PRTD 999998 Invoice: REIMBURSEMENT	GAJEWSKI, JIM		REIMBURSEMENT	12/20/2018 2018 BOOT ALLOWANCE		01/04/19 CWSKI	139.99
				CHEC	CK	262131 TOTAL:	139.99
262132 01/04/2019 PRTD 999998 Invoice: REIMBURSEMENT	GRAHAM, DARRYL		REIMBURSEMENT	12/03/2018 2018 BOOT ALLOWANCE		01/04/19 HAM	64.62



01/04/2019 08:04 ask

Cleveland Metroparks A/P CASH DISBURSEMENTS

P 11 apcshdsb

CASH ACCOUNT: 0000000 100000 CHECK NO CHK DATE TYPE VENDOR	Cash NAME	VOUCHER	INVOICE	INV DATE	PO	CHECK RUN	NET
				INVOICE DTL DESC			
				CHEC	K 26	2132 TOTAL:	64.62
262133 01/04/2019 PRTD 999998 Invoice: REIMBURSEMENT	HANNAH, ALEXIS		REIMBURSEMENT	12/09/2018 2018 BOOT ALLOWANCE		01/04/19	139.98
				CHEC	К 26	2133 TOTAL:	139.98
262134 01/04/2019 PRTD 999998 Invoice: REIMBURSEMENT	HOLT JR, JAMES		REIMBURSEMENT	12/18/2018 2018 BOOT ALLOWANCE		01/04/19	138.45
				CHEC	K 26	2134 TOTAL:	138.45
262135 01/04/2019 PRTD 999998 Invoice: REIMBURSEMENT	KOWALSKI, ROBERT		REIMBURSEMENT	12/06/2018 2018 CLASS TWO WATE			45.00
				CHEC	K 26	2135 TOTAL:	45.00
262136 01/04/2019 PRTD 999998 Invoice: REIMBURSEMENT	RAMSAY, JIM		REIMBURSEMENT	12/21/2018 2018 BOOT ALLOWANCE			140.00
				CHEC	К 26	2136 TOTAL:	140.00
262137 01/04/2019 PRTD 999998 Invoice: REIMBURSEMENT	RAPP, GERALD		REIMBURSEMENT	12/17/2018 2018 BOOT ALLOWANCE		01/04/19	150.00
				CHEC	К 26	2137 TOTAL:	150.00
262138 01/04/2019 PRTD 999998 Invoice: REIMBURSEMENT	SORENSEN, JESSICA		REIMBURSEMENT	12/21/2018 2018 BOOT ALLOWANCE		01/04/19 EN	150.00
				CHEC	К 26	2138 TOTAL:	150.00
262139 01/04/2019 PRTD 999998 Invoice: REIMBURSEMENT	TOTH, MATTHEW		REIMBURSEMENT	12/24/2018 2018 BOOT ALLOWANCE		01/04/19	150.00
				CHEC	к 26	2139 TOTAL:	150.00
262140 01/04/2019 PRTD 999998 Invoice: REIMBURSEMENT	TRICE, ALAIN		REIMBURSEMENT	12/24/2018 2018 BOOT ALLOWANCE		01/04/19	150.00
				CHEC	К 26	2140 TOTAL:	150.00



CASH ACCOUNT: 0000000 100000 CHECK NO CHK DATE TYPE VENDO	Cash R NAME	VOUCHER	INVOICE		INV I	DATE	PO	CHECK R	UN NET
				INVOI	CE DTL DE	ESC			
262141 01/04/2019 PRTD 1769 Invoice: 3S91RL/39Y2991	ENTERPRISE RENT-A-CA		3S91RL/39Y2991	2018	12/05/ GRANT WOF	/2018 RK REN	2018150 TAL CAR	06 01/04/19 R 10/13-11/	1,020.70
						CHEC	к 26	2141 TOTAL	: 1,020.70
262142 01/04/2019 PRTD 319 Invoice: 6853	erie materials inc		6853	2018 .	12/31/ AGGREGATE			54 01/04/19	1,088.98
						CHEC	к 26	2142 TOTAL	: 1,088.98
262143 01/04/2019 PRTD 557' Invoice: 201	7 EVENTWORKS 4D, LLC		201	2018	12/07/ DREAMOC H			19 01/04/19	2,149.00
						CHEC	K 26	2143 TOTAL	2,149.00
262144 01/04/2019 PRTD 8438 Invoice: I181220959	3 OHIO DOTS/DIPPIN DOT		I181220959	2018	12/21/ CONCESSIO			22 01/04/19 HALET	192.00
						CHEC	K 26	2144 TOTAL	: 192.00
262145 01/04/2019 PRTD 35: Invoice: W222104-IN	FOUR O CORPORATION		W222104-IN	2018	12/10/ VEHICLE/E			06 01/04/19 JID	181.44
Invoice: W222211-IN			W222211-IN	2018	12/10/ VEHICLE/E			06 01/04/19 JID	49.54
						CHEC	к 26	2145 TOTAL	: 230.98
262146 01/04/2019 PRTD 1868 Invoice: 330-239-2911-04:			330-239-2911-04		12/28/ 19 TELEPH				32.94
						CHEC	K 26	2146 TOTAL	32.94
262147 01/04/2019 PRTD 446 Invoice: 011225988	GALLS, LLC		011225988	2018	11/12/ UNIFORM E			66 01/04/19	138.00
Invoice: 011334966			011334966	2018	11/26/ UNIFORM E			56 01/04/19	92.00
Invoice: 011371500			011371500	2018	11/28/ UNIFORM E			56 01/04/19	-46.00
Invoice: 011407970			011407970	2018	12/03/ UNIFORM E			56 01/04/19	88.00



CASH ACCOUNT: 0000000 100000 Cas CHECK NO CHK DATE TYPE VENDOR NAME	on VOUCHER INVO	OICE	INV DATE	PO	CHECK RUN	NET
		INVOI	CE DTL DESC			
Invoice: 011433726	0114	433726 2018	12/05/2018 UNIFORM BID 63		01/04/19	264.00
Invoice: 011474642	0114	474642 2018	12/11/2018 UNIFORM BID 63		01/04/19	130.00
Invoice: 011474643	0114	474643 2018	12/11/2018 UNIFORM BID 63		01/04/19	87.00
			CHEC	K 2621	47 TOTAL:	753.00
262148 01/04/2019 PRTD 382 GREAT LA Invoice: 7201	AKES CONSTRUC 7203		04/03/2018 BLAST AND PRIN		01/04/19	800.00
			CHEC	K 2621	48 TOTAL:	800.00
262149 01/04/2019 PRTD 1944 GREAT LA Invoice: 1332459-IN	AKES PETROLEU 1332	2459-IN 2018	12/03/2018 GASOLINE COOP#		01/04/19	6,642.60
Invoice: 1336322-IN	1336	6322-IN 2018	12/13/2018 GASOLINE COOP#		01/04/19	2,197.15
			CHEC	K 2621	49 TOTAL:	8,839.75
262150 01/04/2019 PRTD 383 GREAT LA Invoice: 79431138	AKES PUBLISHI 7943	31138 2018	12/14/2018 ADVERTISING #6		01/04/19	350.00
Invoice: 79431146	7943	31146 2018	12/14/2018 ADVERTISING #6		01/04/19	3,500.00
			CHEC	K 2621	50 TOTAL:	3,850.00
262151 01/04/2019 PRTD 7051 HAASZ AU Invoice: STOCK NO. J6975	TTOMALL OF RA STO	CK NO. J6975	12/31/2018 JEEP GRAND CHE	20190017 ROKEE	01/04/19	43,667.50
			CHEC	K 2621	51 TOTAL:	43,667.50
262152 01/04/2019 PRTD 2012 AMI HORO Invoice: 1/12/19	OWITZ 1/12	2/19 2019	01/02/2019 NCNC SATURDAY			100.00
			CHEC	K 2621	52 TOTAL:	100.00
262153 01/04/2019 PRTD 440 IDN HARI Invoice: 4491220-00	OWARE SALES, 4491	1220-00 2018	12/12/2018 ZOO GATES LOCK			1,412.00



CASH ACCOUNT: 0000000 100000 CHECK NO CHK DATE TYPE VENDOR	Cash NAME	VOUCHER	INVOICE	INV D.	ATE	PO	CHECK RUN	NET
				INVOICE DTL DE	sc			
					CHECK	2621	.53 TOTAL:	1,412.00
262154 01/04/2019 PRTD 2041 Invoice: 110 114 985 812	ILLUMINATING COMPANY		110 114 985 812	12/28/ 2018 ELECTRICI	2018 2 TY 11/	0181176 21-12/20	01/04/19	90.17
Invoice: 110 021 442 261			110 021 442 261	12/28/ 2018 ELECTRICI	2018 2 TY 11/	0181176 29-12/29	01/04/19 0/18	138.85
Invoice: 110 025 441 491			110 025 441 491	12/28/ 2018 ELECTRICI	2018 TY 11/		01/04/19 0/18	62.86
Invoice: 110 025 441 186			110 025 441 186	12/28/ 2018 ELECTRICI			01/04/19 0/18	62.86
Invoice: 110 025 083 749			110 025 083 749	12/28/ 2018 ELECTRICI			01/04/19 0/18	62.86
					CHECK	2621	54 TOTAL:	417.60
262155 01/04/2019 PRTD 7366 Invoice: 1TL/2018/041B	INTEGRA TECHNOLOGIES		1TL/2018/041B	01/02/ 2018 DBA CONTRA			01/04/19 S/GANDHI-DE	4,800.00 CEMBER 2018
					CHECK	2621	.55 TOTAL:	4,800.00
262156 01/04/2019 PRTD 2070 Invoice: 301800-11	INTERFINISH, LLC		301800-11	11/26/ 2018 CARPET C			01/04/19 E-WATERSHE	250.00 D CENTER
Invoice: 301800-12			301800-12	12/17/ 2018 CARPET CL			01/04/19 -WATERSHED	250.00 CENTER
					CHECK	2621	.56 TOTAL:	500.00
262157 01/04/2019 PRTD 2109 Invoice: 000737	JERRY KUHN'S KWIK CA		000737	12/01/ 2018 CAR WASHE			01/04/19	8.00
					CHECK	2621	57 TOTAL:	8.00
262158 01/04/2019 PRTD 479 Invoice: 1-83238865764	JOHNSON CONTROLS		1-83238865764	12/06/ 2018 CHALET CH			01/04/19 NCE-SS#162	937.50
					CHECK	2621	.58 TOTAL:	937.50
262159 01/04/2019 PRTD 8920 Invoice: 12/15/18	KAREN FAIR		12/15/18	12/15/ 2018 BREAKFAST			01/04/19 INS	1,000.00



01/04/2019 08:04 | Cleveland Metroparks | P 15 | apcshdsb | apcshdsb

CASH ACCOUNT: 0000000 10	00000 Cash VENDOR NAME	VOUCHER	INVOICE	INV DATE	PO	CHECK RUN	NET
				INVOICE DTL DESC			
				CHEC	!K	262159 TOTAL:	1,000.00
262160 01/04/2019 PRTD Invoice: C00767323	504 KURTZ BROS., INC.		C00767323	11/30/2018 2018 WOODY DEBRIS C	20171 CONTAI	1021 01/04/19 INER/R.RIVER	276.00
Invoice: C00767396			C00767396	11/30/2018 2018 WOODY DEBRIS C		1021 01/04/19 INER/R.RIVER	250.00
				CHEC	!K	262160 TOTAL:	526.00
262161 01/04/2019 PRTD Invoice: 10/5/18	2194 LA PRENSA PUBLICAT	IO	10/5/18	10/05/2018 2018 ADVERTISING #6		1761 01/04/19	300.00
				CHEC	!K	262161 TOTAL:	300.00
262162 01/04/2019 PRTD Invoice: IN172168	2264 LOGICALIS		IN172168	12/12/2018 2018 CISCO VOICE RO		3756 01/04/19	3,899.70
Invoice: IN172374			IN172374	12/19/2018 2018 CISCO/SPARK WE		2649 01/04/19 70IP SUPPORT 12/	640.20 16-1/15/19
				CHEC	!K	262162 TOTAL:	4,539.90
262163 01/04/2019 PRTD Invoice: 12/17/18	2266 CHRISTINA F. LONDR	IC	12/17/18	12/17/2018 2018 LEGAL SERVICES		1373 01/04/19 10-12/13/18	1,312.00
				CHEC	!K	262163 TOTAL:	1,312.00
262164 01/04/2019 PRTD Invoice: R4528R-1130	2300 MARSHFIELD LABORATO	OR	R4528R-113018	11/30/2018 2018 LAB FEES	20181	1177 01/04/19	865.60
				CHEC	!K	262164 TOTAL:	865.60
262165 01/04/2019 PRTD Invoice: 74214	3404 MCMAHON DEGULIS LL	₽	74214	11/30/2018 2018 LEGAL FEES-ENV		1374 01/04/19 MENTAL MATTERS	450.00
				CHEC	!K	262165 TOTAL:	450.00
262166 01/04/2019 PRTD Invoice: INV58732	2330 MEDIAMAX NETWORK L	LC	INV58732	11/01/2018 2018 ADVERTISING SS		0004 01/04/19	1,958.00
				CHEC	!K	262166 TOTAL:	1,958.00



CASH ACCOUNT: 0000000 100000 CHECK NO CHK DATE TYPE VENDOR	Cash NAME VOU	JCHER INVOICE	INV DATE	PO	CHECK RUN	NET
			INVOICE DTL DESC			
262167 01/04/2019 PRTD 2336 Invoice: 1964360	MEDINA SUPPLY CO	1964360	12/02/2018 2018 CONCRETE BID 6		01/04/19	448.00
			CHEC	к 2621	67 TOTAL:	448.00
262168 01/04/2019 PRTD 597 Invoice: S1128391	MORGAN LINEN	S1128391	12/17/2018 2018 TOWELS/LINENS-		01/04/19	97.67
			CHEC	K 2621	68 TOTAL:	97.67
262169 01/04/2019 PRTD 2416 Invoice: CG815694	NATIONAL CARPET MILL	CG815694	10/26/2018 2018 FLOORING-BRECK			480.42
Invoice: CG815695		CG815695	10/26/2018 2018 FLOORING-BRECK			2,440.42
			CHEC	к 2621	69 TOTAL:	2,920.84
262170 01/04/2019 PRTD 2443 Invoice: 7135950001	NORTHEAST OHIO REGIO	7135950001	12/19/2018 2018 SEWER 11/20-12		01/04/19	211.03
Invoice: 2818009380		2818009380	12/19/2018 2018 SEWER 11/19-12		01/04/19	7.38
Invoice: 2818009380		2818009380	12/19/2018 2018 SEWER 11/19-12	/18/18	01/04/19	15.49
			CHEC	K 2621	70 TOTAL:	233.90
262171 01/04/2019 PRTD 2464 Invoice: ES02668	NORTH COAST LIFT TRU	ES02668	12/17/2018 2018 FORKLIFT TRAIN		01/04/19	1,200.00
			CHEC	К 2621	71 TOTAL:	1,200.00
262172 01/04/2019 PRTD 2476 Invoice: 41706	NORTHEAST OHIO REG S	41706	12/11/2018 2018 STREAM SAMPLIN		01/04/19	160.00
			CHEC	K 2621	.72 TOTAL:	160.00
262173 01/04/2019 PRTD 6526 Invoice: PERFORMER 1/18/1		PERFORMER 1/18/	/19 12/28/2018 2019 DJ AT THE CHAL		01/04/19	275.00
			CHEC	к 2621	.73 TOTAL:	275.00



CASH ACCOUNT: 0000000 100000 Cash CHECK NO CHK DATE TYPE VENDOR NAME	VOUCHER	INVOICE	INV DATE	PO	CHECK RUN	NET
			INVOICE DTL DESC			
262174 01/04/2019 PRTD 6526 NUM NUM WORLD MUSIC Invoice: PERFORMER 2/15/19		PERFORMER 2/15	5/19 12/28/2018 2019 DJ AT THE CHAL		l 01/04/19	275.00
			CHEC	K 262	2174 TOTAL:	275.00
262175 01/04/2019 PRTD 2499 OCCUPATIONAL HEALTH Invoice: 902823045		902823045	11/21/2018 2018 RABIES VACCINE			426.00
Invoice: 902829723		902829723	12/05/2018 2018 RABIES VACCINE			381.00
Invoice: 902830245		902830245	12/05/2018 2018 EMPLOYMENT EXP			455.00
Invoice: 902830245*		902830245*	12/05/2018 2018 RABIES VACCINE			3,519.00
			CHEC	K 262	2175 TOTAL:	4,781.00
262176 01/04/2019 PRTD 2529 TREASURER, STATE OF Invoice: 195C20M30808		195C20M30808	12/17/2018 2018 MARCS RADIO 7/			5,640.00
Invoice: 195C20M30810		195C20M30810	12/17/2018 2018 MARCS RADIO 10			5,640.00
			CHEC	K 262	2176 TOTAL:	11,280.00
262177 01/04/2019 PRTD 2554 OHIO STATE BAR ASSOC Invoice: 1582062		1582062	12/28/2018 2019 MEMBERSHIP-FIN		5 01/04/19	263.00
Invoice: 1590306		1590306	12/28/2018 2019 MEMBERSHIP-MCV		5 01/04/19	253.00
Invoice: 1592633		1592633	12/28/2018 2019 MEMBERSHIP-ROC		5 01/04/19	126.00
Invoice: 1590153		1590153	12/28/2018 2019 MEMBERSHIP-BAK		5 01/04/19	263.00
			CHEC	к 262	2177 TOTAL:	905.00
262178 01/04/2019 PRTD 2558 OHIO STATE UNIVERSIT Invoice: 151206		151206	12/14/2018 2018 INTERNET ACCES	20172328 S 11/1-1	3 01/04/19 1/30/18	552.00
			CHEC	K 262	2178 TOTAL:	552.00



CASH ACCOUNT: 0000000 100000 CHECK NO CHK DATE TYPE VENDOR NAM	Cash IE VOUCHER	R INVOICE		INV DATE	PO	CHECK RUN	NET
			INVO	CE DTL DESC			
262179 01/04/2019 PRTD 8100 OHM Invoice: 200045	I ADVISORS	200045	2018	12/12/2018 ASTROHURST DI		3041 01/04/19 LF COURSE	350.00
				CHE	CK	262179 TOTAL:	350.00
262180 01/04/2019 PRTD 2585 OPE Invoice: PAYROLL 12/22/18	RS-EMPLOYER CONTR	PAYROLL 12/22/18		12/22/2018 EMPLOYEE PICK		01/04/19	721.51
Invoice: PAYROLL 12/22/18		PAYROLL 12/22/18		12/22/2018 EMPLOYER PICK	JP	01/04/19	1,010.11
				CHE	CK	262180 TOTAL:	1,731.62
262181 01/04/2019 PRTD 999999 DAW Invoice: CLAIM SETTLEMENT	N & ABDELLAH HAMI	CLAIM SETTLEMENT		12/31/2018 HUNTINGTON BE		01/04/19 LAIM 7/6/15-N HAI	8,415.44 MIL
				CHE	CK	262181 TOTAL:	8,415.44
262182 01/04/2019 PRTD 999999 PAC Invoice: CLAIM SETTLEMENT	FIFIC LIFE & ANNUI	CLAIM SETTLEMENT		12/31/2018 CLAIM-JONATHA		01/04/19 GLAS 7/6/15	15,583.18
				CHE	CK	262182 TOTAL:	15,583.18
262183 01/04/2019 PRTD 999999 PAC Invoice: CLAIM SETTLEMENT	FIC LIFE & ANNUI	CLAIM SETTLEMENT		12/31/2018 CLAIM-NORAH H			15,584.56
				CHE	CK	262183 TOTAL:	15,584.56
262184 01/04/2019 PRTD 999999 SUS. Invoice: CLAIM SETTLEMENT	SAN & ARON DOUGLAS	CLAIM SETTLEMENT		12/31/2010		01/04/19 LAIM 7/6/15-J DOM	8,416.82 UGLAS
				CHE	CK	262184 TOTAL:	8,416.82
262185 01/04/2019 PRTD 6721 OZO Invoice: 2997	ONE CLEANERS, LLC	2997	2018	12/31/2018 CLEANING SERV		2047 01/04/19 IS COM	520.00
				CHE	CK	262185 TOTAL:	520.00
262186 01/04/2019 PRTD 2635 PEA Invoice: 1942251-210	RL PLAZA MINI STO	1942251-210	2019	01/02/2019 OFF SITE STOR		0059 01/04/19 NIT 210	1,458.00
Invoice: 1942251-213		1942251-213	2019	01/02/2019 OFF SITE STOR		0059 01/04/19 NIT 213	1,458.00



CASH ACCOUNT: 0000000 100000 Cash ECK NO CHK DATE TYPE VENDOR NAME	VOUCHER INVOICE	INV DATE	PO	CHECK RUN	NET
		INVOICE DTL DESC			
Invoice: 1942251-574	1942251-574	01/02/2019 2019 OFF SITE STORA			1,458.00
Invoice: 1942251-548	1942251-548	01/02/2019 2019 OFF SITE STORA			1,674.00
Invoice: 1942251-549	1942251-549	01/02/2019 2019 OFF SITE STORA	20190059 GE UNIT 5	01/04/19 49	1,674.00
		CHEC	K 2621	86 TOTAL:	7,722.00
262187 01/04/2019 PRTD 2636 PEARL-BROOKP Invoice: 113018	ARK CAR 113018	11/30/2018 2018 CAR WASHES	20181699	01/04/19	33.08
Invoice: 113018*	113018*	11/30/2018 2018 CAR WASHES	20181436	01/04/19	15.21
		CHEC	K 2621	87 TOTAL:	48.29
262188 01/04/2019 PRTD 3436 PERLA PIEROG Invoice: 1933	IES 1933	12/17/2018 2018 CONCESSION SS			62.50
Invoice: 1899	1899	12/07/2018 2018 CONCESSION SS			57.50
		CHEC	K 2621	88 TOTAL:	120.00
262189 01/04/2019 PRTD 2676 PRADCO Invoice: 228271	228271	12/14/2018 2018 RANGER ASSESSM		01/04/19	775.00
		CHEC	K 2621	89 TOTAL:	775.00
262190 01/04/2019 PRTD 747 PYROAPPAREL Invoice: 918E	918E	12/10/2018 2018 CUSTOM HELMET		01/04/19	260.00
		CHEC	K 2621	90 TOTAL:	260.00
262191 01/04/2019 PRTD 2774 REPUBLIC SER Invoice: 0224-007987611	VICES #2 0224-007987611	11/30/2018 2018 TRASH HAULING		01/04/19	206.00
Invoice: 0224-007987611	0224-007987611	11/30/2018 2018 TRASH HAULING		01/04/19	77.12
Invoice: 0224-007987611	0224-007987611	11/30/2018 2018 TRASH HAULING		01/04/19	16.00
	0224-007987611	11/30/2018	20181023	01/04/19	64.00



CASH ACCOUNT: 0000000 100000 Cash CHECK NO CHK DATE TYPE VENDOR NAME	VOUCHER INVOICE	INV DATE	PO	CHECK RUN	NET
		INVOICE DTL DESC			
Invoice: 0224-007987611		2018 TRASH HAULING	BID 6083		
Invoice: 0224-007987611	0224-007987611	11/30/2018 2018 TRASH HAULING		01/04/19	36.00
Invoice: 0224-007987611	0224-007987611	11/30/2018 2018 TRASH HAULING		01/04/19	64.00
Invoice: 0224-007987611	0224-007987611	11/30/2018 2018 TRASH HAULING		01/04/19	736.25
Invoice: 0224-007987611	0224-007987611	11/30/2018 2018 TRASH HAULING		01/04/19	16.00
Invoice: 0224-007987611	0224-007987611	11/30/2018 2018 TRASH HAULING		01/04/19	427.53
Invoice: 0224-007987611	0224-007987611	11/30/2018 2018 TRASH HAULING		01/04/19	46.00
Invoice: 0224-007987611	0224-007987611	11/30/2018 2018 TRASH HAULING		01/04/19	412.96
Invoice: 0224-007987611	0224-007987611	11/30/2018 2018 TRASH HAULING		01/04/19	46.00
Invoice: 0224-007987611	0224-007987611	11/30/2018 2018 TRASH HAULING		01/04/19	168.00
Invoice: 0224-007987611	0224-007987611	11/30/2018 2018 TRASH HAULING		01/04/19	3,487.61
		CHE	CK 2621	91 TOTAL:	5,803.47
262192 01/04/2019 PRTD 788 ROBERT'S SURVEYING S Invoice: 3279	3279	12/19/2018 2018 SPECTRA PRECI			2,995.00
		CHE	CK 2621	92 TOTAL:	2,995.00
262193 01/04/2019 PRTD 2811 ROYALTON CAR WASH Invoice: 11/28/18	11/28/18	12/26/2018 2018 CAR WASHES	20181437	01/04/19	6.00
		СНЕ	CK 2621	93 TOTAL:	6.00
262194 01/04/2019 PRTD 6311 SANSON COMPANY Invoice: 838046	838046	11/13/2018 2018 CONCESSION SS			33.00
Invoice: 850621	850621	12/12/2018 2018 CONCESSION SS			160.50



CASH ACCOUNT: 0000000 10 HECK NO CHK DATE TYPE V	0000 Cash ENDOR NAME	VOUCHER	INVOICE	INV DATE	PO	CHECK RUN	NET
				INVOICE DTL DESC			
Invoice: 851696			851696	12/14/2018 2018 CONCESSION SS			292.00
Invoice: 852339			852339	12/15/2018 2018 CONCESSION SS			48.75
Invoice: 847416			847416	12/05/2018 2018 CONCESSION SS			150.25
Invoice: 848507			848507	12/07/2018 2018 CONCESSION SS			468.50
Invoice: 849085			849085	12/08/2018 2018 CONCESSION SS			119.00
				CHEC	CK 262	194 TOTAL:	1,272.00
262195 01/04/2019 PRTD Invoice: MET121518	5258 SAVOIR-FAIRE COMMUNI		MET121518	12/15/2018 2018 ADVERTISING SS		01/04/19	800.00
				CHEC	CK 262	195 TOTAL:	800.00
262196 01/04/2019 PRTD Invoice: 885594	825 SERVICE WET GRINDING	3	885594	12/14/2018 KNIFE SERVICES-MERV		2 01/04/19	44.75
Invoice: 883488			883488	12/07/2018 2018 KNIFE SERVICES			291.75
				CHEC	CK 262	196 TOTAL:	336.50
262197 01/04/2019 PRTD Invoice: B09239168	7983 SHI INTERNATIONAL CO)	В09239168	12/11/2018 2018 KACE QUICKSTAF			1,230.00
				CHEC	CK 262	197 TOTAL:	1,230.00
262198 01/04/2019 PRTD Invoice: 2849	8917 SIMPLE BOOTH		2849	12/10/2018 2018 HALO KIT/IPAD	20183896	01/04/19	6,041.00
				CHEC	CK 262	198 TOTAL:	6,041.00
262199 01/04/2019 PRTD Invoice: 88324161-00	2877 SITEONE LANDSCAPE SU	J	88324161-001	12/13/2018 2018 GRASS SEED BII		3 01/04/19	2,380.00
				CHEC	CK 262	199 TOTAL:	2,380.00



CASH ACCOUNT: 0000000 100000 CHECK NO CHK DATE TYPE VENDOR	Cash VO	UCHER INVOICE	INV DATE	PO	CHECK RUN NE	ET
			INVOICE DTL DESC			
262200 01/04/2019 PRTD 4680 Invoice: 178246	SMITH BROS INC.	178246	12/06/2018 2018 MULCH	20183793 (3,849.2	27
			CHEC	к 26220	00 TOTAL: 3,849.2	:7
262201 01/04/2019 PRTD 857 Invoice: MS010029	SOLON, CITY OF	MS010029	11/27/2018 PRISONER HOUSING	20182568 (01/04/19 85.0	0 (
			CHEC	к 26220	01 TOTAL: 85.0	0
262202 01/04/2019 PRTD 2899 Invoice: 231818	SOUND (A VCA COMPANY	231818	12/01/2018 2018 SERVICE AGREEM		01/04/19 222.9	12
			CHEC	к 26220)2 TOTAL: 222.9	2
262203 01/04/2019 PRTD 2937 Invoice: 76699	ST. VINCENT CHARITY	76699	12/04/2018 2018 HEPATITIS B VA		01/04/19 86.0	0 (
			CHEC	к 26220	03 TOTAL: 86.0	0
262204 01/04/2019 PRTD 877 Invoice: 24883	STANDARD LAW ENFORCE	24883	11/29/2018 2018 UNIFORMS BID 6		01/04/19 99.3	30
Invoice: 24884		24884	11/29/2018 2018 UNIFORMS BID 6	20183883 (309	01/04/19 58.4	<u>1</u> 7
Invoice: 24885		24885	11/29/2018 2018 UNIFORMS BID 6		01/04/19 58.4	Ł7
Invoice: 24886		24886	11/29/2018 2018 UNIFORMS BID 6		01/04/19 60.8	}9
Invoice: 24942		24942	12/06/2018 2018 UNIFORMS BID 6		01/04/19 29.7	18
Invoice: 24888		24888	11/29/2018 2018 UNIFORMS BID 6		01/04/19 54.5	56
			CHEC	к 26220	04 TOTAL: 361.4	.7
262205 01/04/2019 PRTD 2941 Invoice: 0163667	STANDARD WELDING	0163667	12/11/2018 2018 STEEL PLATES A		01/04/19 695.0	0 (
Invoice: 0163648		0163648	12/10/2018 2018 STEEL SHEETS A		01/04/19 2,815.0	0 (



CASH ACCOUNT: 0000000 100						
CHECK NO CHK DATE TYPE VE	ENDOR NAME	VOUCHER	INVOICE	INV DATE	PO CHECK RU	N NET
· 				INVOICE DTL DESC		
				CHEC	K 262205 TOTAL:	3,510.00
262206 01/04/2019 PRTD Invoice: 53164	2963 STONEWALL UNIFORMS		53164	12/11/2018 2 2018 UNIFORMS BID 63	20181418 01/04/19	630.00
				CHECK	K 262206 TOTAL:	630.00
262207 01/04/2019 PRTD Invoice: 02-248636	900 SYLVESTER TRUCK & TI		02-248636	12/13/2018 2 2018 TIRES BID 6317	20181454 01/04/19	474.20
				CHECH	K 262207 TOTAL:	474.20
262208 01/04/2019 PRTD Invoice: 215290415	3002 SYSCO FOOD SERVICES		215290415	12/15/2018 2 2018 CONCESSION BID	20182793 01/04/19 6350	129.79
Invoice: 215290420			215290420	12/15/2018 2 2018 CONCESSION BID	20182793 01/04/19 6350-MERWINS	27.54
				CHECK	K 262208 TOTAL:	157.33
262209 01/04/2019 PRTD Invoice: TB46590	3428 TERRACON CONSULTANTS	1	TB46590	12/21/2018 2 2018 PHASE I ESA-EIR	20183759 01/04/19 BEL PROPERTY	1,800.00
				CHEC	K 262209 TOTAL:	1,800.00
262210 01/04/2019 PRTD Invoice: 394985	3031 TERRY LUMBER & SUPPL	ı	394985	12/14/2018 2 2018 LUMBER	20183844 01/04/19	7,361.88
				CHECK	K 262210 TOTAL:	7,361.88
262211 01/04/2019 PRTD Invoice: 070-1152597	3266 GOODYEAR TIRE & RUBB		070-1152597	11/30/2018 2 2018 TIRE COOP#6317	20181509 01/04/19	1,516.84
				CHECH	K 262211 TOTAL:	1,516.84
262212 01/04/2019 PRTD Invoice: 2850581	934 THOMPSON HINE LLP		2850581	12/10/2018 2 2018 LEGAL FEES-GENR	20181376 01/04/19 ERAL SERVICES	81.00
Invoice: 2850582			2850582	12/10/2018 2 2018 LEGAL FEES-OTHE	20181376 01/04/19 ER LAND ACQUISTION	1,053.00
Invoice: 2850576			2850576	12/10/2018 2 2018 LEGAL FEES-INTE	20181376 01/04/19 ELLECTUAL PROPERTY	243.00 ISSUES



H ACCOUNT: 0000000 100000 Cash NO CHK DATE TYPE VENDOR NAME	VOUCHER	INVOICE	INV DATE	PO	CHECK RUN	NET
		INVO	ICE DTL DESC			
			CHE	CK	262212 TOTAL:	1,377.00
2213 01/04/2019 PRTD 3061 TIME WARNER CABLE-NE Invoice: 01042-229599802-6001	2	01042-229599802-6001 2018	12/23/2018 INTERNET-WILD			80.85
Invoice: 01042-229599802-6001		01042-229599802-6001 2018	12/23/2018 INTERNET-WILD		01/04/19	29.13
			CHE	CK	262213 TOTAL:	109.98
2214 01/04/2019 PRTD 3061 TIME WARNER CABLE-NE Invoice: 01042-308456701-4001	<u> </u>	01042-308456701-4001	12/19/2018 CABLE-SHAWNEE	201	72717 01/04/19	18.39
			CHE	CK	262214 TOTAL:	18.39
2215 01/04/2019 PRTD 3061 TIME WARNER CABLE-NE Invoice: 01042-308456701-4001	<u> </u>	01042-308456701-4001 2018	12/19/2018 CABLE-SHAWNEE		01/04/19	68.18
			CHE	CK	262215 TOTAL:	68.18
2216 01/04/2019 PRTD 3061 TIME WARNER CABLE-NE Invoice: 01042-308456701-4001	<u> </u>	01042-308456701-4001 2018	12/19/2018 INTERNET-SHAW		81143 01/04/19	84.98
			CHE	CK	262216 TOTAL:	84.98
2217 01/04/2019 PRTD 3061 TIME WARNER CABLE-NE Invoice: 01042-327784801-5001	2	01042-327784801-5001 2018	12/24/2018 INTERNET/TELE			200.32
			CHE	CK	262217 TOTAL:	200.32
2218 01/04/2019 PRTD 945 TODAY'S BRIDE Invoice: 23666		23666 2018	12/27/2018 ADVERTISING S		81756 01/04/19 22	900.00
			CHE	CK	262218 TOTAL:	900.00
2219 01/04/2019 PRTD 948 TOWER OPTICAL CO., I Invoice: 11/9-12/13/18	Ī	11/9-12/13/18 2018	12/17/2018 TELESCOPE REN		01/04/19	5.37
			CHE	CK	262219 TOTAL:	5.37
2220 01/04/2019 PRTD 3077 TRAFX RESEARCH, LTD Invoice: 181127TG		181127TG 2018	12/10/2018 VEHICLE COUNT		83774 01/04/19	1,670.00



01/04/2019 08:04 Cleveland Metroparks
ask A/P CASH DISBURSEMENTS

P 25 apcshdsb

CASH ACCOUNT: 0000000 100000 Cash CHECK NO CHK DATE TYPE VENDOR NAME	VOUCHER	INVOICE	INV DATE	PO	CHECK RUN	NET
			INVOICE DTL DESC			
			СНЕ	ECK	262220 TOTAL:	1,670.00
262221 01/04/2019 PRTD 3091 TRIMARK SS KEMP - CL Invoice: 91388	ı	91388	12/07/2018 2018 SANDWICH TOP		33728 01/04/19 GERATOR-MERWINS	1,672.97
			СНЕ	ECK	262221 TOTAL:	1,672.97
262222 01/04/2019 PRTD 963 TURTLE SURVIVAL ALLI Invoice: CONSERVATION FUNDS		CONSERVATION F	UNDS 12/13/2018 2018 FUND DISBURSE		33806 01/04/19	1,836.00
			СНЕ	ECK	262222 TOTAL:	1,836.00
262223 01/04/2019 PRTD 3115 TYLER TECHNOLOGIES, Invoice: 045-243213		045-243213	11/01/2018 2018 TYLER SYSTEM		33919 01/04/19 CCE SUPPORT	78,538.23
			СНЕ	ECK	262223 TOTAL:	78,538.23
262224 01/04/2019 PRTD 5665 UNITED RENTALS (NORT Invoice: 162237471-004	ı	162237471-004	12/11/2018 2018 TOILET RENTAL		31142 01/04/19 6076-ACACIA	220.00
Invoice: 158772257-007		158772257-007	12/11/2018 2018 TOILET RENTAL		31060 01/04/19 6076-COAST GUARD	144.00
Invoice: 162450073-002		162450073-002			31060 01/04/19 6076-E 72ND FISHING	144.00
Invoice: 162863729-001		162863729-001	11/23/2018 2018 TOILET RENTAL		31060 01/04/19 6076-UPPER EW	144.00
Invoice: 162863740-001		162863740-001	11/23/2018 2018 TOILET RENTAL		31060 01/04/19 6076-EW PIER	144.00
Invoice: 162863763-001		162863763-001			31060 01/04/19 6076-E 55TH MARINA	144.00
Invoice: 162863777-001		162863777-001			31060 01/04/19 6076-E 55TH FISHING	144.00
Invoice: 162863809-001		162863809-001	11/23/2018 2018 TOILET RENTAL		31060 01/04/19 6076-EW BOAT RAMP	144.00
Invoice: 162863715-001		162863715-001			31060 01/04/19 6076-LOWER EW PAVILI	216.00 ON
Invoice: 162863701-001		162863701-001			31060 01/04/19 6076-UPPER EW PAVILI	144.00 ON
		156741159-010	12/11/2018	3 2017	73368 01/04/19	110.00



CASH ACCOUNT: 0000000 100000 Cash CHECK NO CHK DATE TYPE VENDOR NAME	VOUCHER :	INVOICE	INV DATE	PO	CHECK RUN	NET
			INVOICE DTL DESC			
Invoice: 156741159-010			2018 TOILET RENTAL	BID 6076-	-FROSTVILLE	
Invoice: 152088414-015]	152088414-015	12/11/2018 2018 TOILET RENTAL			80.00
Invoice: 152088414-016	:	152088414-016	12/24/2018 2018 TOILET RENTAL			-10.00
Invoice: 152088319-015	:	152088319-015	12/11/2018 2018 TOILET RENTAL			120.00
Invoice: 152088319-016	:	152088319-016	12/24/2018 2018 TOILET RENTAL			-10.00
Invoice: 157337273-004	:	157337273-004	06/26/2018 2018 TOILET RENTAL			-5.00
Invoice: 157337273-003	:	157337273-003	06/26/2018 2018 TOILET RENTAL			-5.00
Invoice: 163294346-003]	163294346-003	12/13/2018 2018 TOILET RENTAL			70.00
Invoice: 163008220-002	:	163008220-002	12/05/2018 2018 TOILET RENTAL			110.00
Invoice: 163008194-002	:	163008194-002	12/05/2018 2018 TOILET RENTAL			110.00
Invoice: 156789762-010	<u>:</u>	156789762-010	12/12/2018 2018 TOILET RENTAL			110.00
			CHEC	CK 2622	224 TOTAL:	2,268.00
262225 01/04/2019 PRTD 4548 VARIDESK LLC Invoice: IVC-2-1015355	:	IVC-2-1015355	12/12/2018 2018 STANDUP DESKS	20183895	01/04/19	1,255.50
			CHEC	CK 2622	225 TOTAL:	1,255.50
262226 01/04/2019 PRTD 3177 VERIZON WIRELESS Invoice: 386113048-00006	:	386113048-00006	12/23/2018 2018 TELEPHONE 11/2			650.97
			CHEC	CK 2622	226 TOTAL:	650.97
262227 01/04/2019 PRTD 3183 VETERINARY INFORMATI Invoice: MEMBERSHIP	I I	MEMBERSHIP	12/11/2018 2019 MEMBERSHIP-SEI		01/04/19	1,992.00



01/04/2019 08:04 ask

Cleveland Metroparks A/P CASH DISBURSEMENTS

P 27 apcshdsb

CASH ACCOUNT: 0000000 100000 Cash CHECK NO CHK DATE TYPE VENDOR NAME	VOUCHER	INVOICE		INV DATE	PO	CHECK RUN	NET
			INVOICE	DTL DESC			
				CHEC	CK 26	52227 TOTAL:	1,992.00
262228 01/04/2019 PRTD 3204 WARNER/CHAPPELL 1 Invoice: I-148037	PROD	I-148037		12/10/2018 ERTSING SS		82 01/04/19	800.00
				CHEC	CK 26	52228 TOTAL:	800.00
262229 01/04/2019 PRTD 3264 WINDSTREAM Invoice: 330-278-4544		330-278-4544		12/26/2018 TELEPHONE 1		85 01/04/19 3-1/21/19	211.62
Invoice: 330-278-4691		330-278-4691		12/26/2018 TELEPHONE 1		85 01/04/19 3-1/21/19	85.58
Invoice: 330-278-7618		330-278-7618		11/26/2018 TELEPHONE 1		85 01/04/19 3-1/21/19	70.34
Invoice: 330-278-2160		330-278-2160		12/31/2018 9 TELEPHONE		01/04/19 /18-1/27/19	221.40
				CHEC	CK 26	52229 TOTAL:	588.94
	N	UMBER OF CHECKS	150	*** CASH	H ACCOU	NT TOTAL ***	392,242.59
			CO	UNT	AMO	TNUC	
	Т	OTAL PRINTED CHE	CKS	150	392,242	2.59	
				4	*** GRA1	ND TOTAL ***	392,242.59

Visa and Visa Travel Card

12/02/2018 to 01/05/2019

Supplier	Merchant Category	Amount USD
4imprint Total	Other Direct Marketers (5969)	\$439.50
4te*culligan Of Cleveland Total	Plumbing/Heating Equipment (5074)	\$86.95
95497 - Standard Parking Total	Parking Lots, Meters, Garages (7523)	\$45.00
96845 - Memorial Garage S Total	Parking Lots, Meters, Garages (7523)	\$30.00
96846 - Memorial Garage F Total	Parking Lots, Meters, Garages (7523)	\$18.00
A Slice Above Strongsvill Total	Eating Places/Restaurants (5812)	\$57.50
A&a Hydraulic Repair Total	Business Services - Default (7399)	\$123.80
Abel Truck Parts Total	Automotive Parts Stores (5533)	\$969.14
Abm Euclid Prospect 8128 Total	Parking Lots, Meters, Garages (7523)	\$20.00
Abm Parking One Cleveland Total	Parking Lots, Meters, Garages (7523)	\$44.00
Abm Parking Station 100 3 Total	Parking Lots, Meters, Garages (7523)	\$3.00
Ace 51 Independence Total	Hardware Stores (5251)	-\$10.61
Ace 56 Westlake Total	Hardware Stores (5251)	\$36.94
Ace 67 North Olmsted Total	Hardware Stores (5251)	\$32.64
Acme No. 20 Total	Grocery Stores/Supermarkets (5411)	\$11.70
Action Door Brooklyn Total	Industrial Supplies - Def (5085)	\$968.56
Action Printing Total	Stationery/Office Supplies (5111)	\$1,416.00
Admit One Products Total	Piece Goods/Notions/Dry Goods (5131)	\$879.18
Advance Auto Parts #1537 Total	Automotive Parts Stores (5533)	\$68.04
Advance Door Company Total	Spec Contractors - Default (1799)	\$255.00
Aetna Plastics Corp Total	Industrial Supplies - Def (5085)	\$555.70
Agent Fee Total	Airlines And Air Carriers (4511)	\$50.00
Agron Adidas Outdoor Total	Sports/Riding Apparel Store (5655)	\$963.00
Ahead Llc Total	Family Clothing Stores (5651)	\$452.80
Airgass North Total	Chemicals/Allied Prods - Def (5169)	\$738.98
Akron Pest Control Llc Total	Disinfect/Exterminate Serv (7342)	\$68.00
Akron Tractor & Equipm Total	Commercial Equipment - Default (5046)	\$839.50
Aldi 63033 Total	Grocery Stores/Supermarkets (5411)	\$26.41
Aldi 63068 Total	Grocery Stores/Supermarkets (5411)	\$55.51
All Floor Supplies Total	Commercial Equipment - Default (5046)	\$174.74
Am Leonard Total	Combination Catalog & Retail (5965)	\$478.09
Amazon Prime Total	Continuity/Subscription Mercht (5968)	\$14.03
Amazon Web Services Total	Business Services - Default (7399)	\$484.03
Amazon.Com*m00jh9qr0 Total	Book Stores (5942)	\$35.71
Amazon.Com*m01m25580 Total	Book Stores (5942)	\$196.30
Amazon.Com*m02mt9ri2 Total	Book Stores (5942)	\$27.81
Amazon.Com*m030k3gz2 Total	Book Stores (5942)	\$59.27
Amazon.Com*m038y8gb0 Total	Book Stores (5942)	\$17.70

Supplier	Merchant Category	Amount USD
Amazon.Com*m04bq6vn1 Total	Book Stores (5942)	\$114.03
Amazon.Com*m04pl26p2 Total	Book Stores (5942)	\$159.95
Amazon.Com*m04pz38r1 Total	Book Stores (5942)	\$22.99
Amazon.Com*m04qz4rp0 Total	Book Stores (5942)	\$199.00
Amazon.Com*m04wi3241 Total	Book Stores (5942)	\$13.59
Amazon.Com*m04yl8p62 Total	Book Stores (5942)	\$239.61
Amazon.Com*m05v17wh0 Total	Book Stores (5942)	\$108.20
Amazon.Com*m061e6hq0 Total	Book Stores (5942)	\$119.43
Amazon.Com*m06ay3i01 Total	Book Stores (5942)	\$137.61
Amazon.Com*m06vd6ht2 Total	Book Stores (5942)	\$7.99
Amazon.Com*m074s1p12 Total	Book Stores (5942)	\$28.65
Amazon.Com*m075r2kf2 Total	Book Stores (5942)	\$200.33
Amazon.Com*m077n62j2 Total	Book Stores (5942)	\$30.00
Amazon.Com*m08fa71p2 Total	Book Stores (5942)	\$43.40
Amazon.Com*m08nm1r50 Total	Book Stores (5942)	\$19.98
Amazon.Com*m08z72gf2 Total	Book Stores (5942)	\$4.09
Amazon.Com*m214s67o0 Total	Book Stores (5942)	\$22.99
Amazon.Com*m21fb9q81 Total	Book Stores (5942)	\$69.28
Amazon.Com*m22vr9m12 Total	Book Stores (5942)	\$59.90
Amazon.Com*m236h8lp1 Total	Book Stores (5942)	\$338.97
Amazon.Com*m23og31u0 Total	Book Stores (5942)	\$6.95
Amazon.Com*m24be8sk0 Total	Book Stores (5942)	\$55.81
Amazon.Com*m256t7lr1 Total	Book Stores (5942)	\$167.76
Amazon.Com*m25zt52d0 Total	Book Stores (5942)	\$10.96
Amazon.Com*m27dz1tg1 Total	Book Stores (5942)	\$35.69
Amazon.Com*m27q86ok1 Total	Book Stores (5942)	\$5.84
Amazon.Com*m28b48da0 Total	Book Stores (5942)	\$157.83
Amazon.Com*m28qp0f30 Total	Book Stores (5942)	\$16.99
Amazon.Com*m28u53ym1 Total	Book Stores (5942)	\$7.99
Amazon.Com*mb16d8fi0 Total	Book Stores (5942)	\$27.98
Amazon.Com*mb2841cv1 Total	Book Stores (5942)	\$188.97
Ambu Total	Lab/Med/Hospital Equipment (5047)	\$64.69
American Air Total	American (3001)	\$231.51
American Excelsior 7500 Total	Durable Goods - Default (5099)	\$102.77
Amzn Mktp Us Total	Book Stores (5942)	\$10,906.14
Amzn Mktp US Amzn.Com/Bil Total	Book Stores (5942)	-\$15.99
An Ford Westlake Total	Automobile Dealers And Leasing (5511)	\$218.91
Animal Medical Center Of Total	Veterinary Services (742)	\$324.15
Antonios Pizza - Parma Mi Total	Eating Places/Restaurants (5812)	\$404.92
Apex Pest Control Service Total	Disinfect/Exterminate Serv (7342)	\$83.20
Apl* Itunes.Com/bill Total	Record Shops (5735)	\$245.11
Apl*itunes.Com/Bill Total	Computer Software Stores (5734)	\$6.97
Aramark Santa Clara Conce Total	Fast Food Restaurants (5814)	\$22.75

Supplier	Merchant Category	Amount USD
Arborwear Llc Total	Durable Goods - Default (5099)	\$1,017.99
Architecturaldepot.Com Total	Furniture/Equip Stores (5712)	\$821.41
Artemia International Total	Pet Stores/Food & Supply (5995)	\$138.00
Assoc Of Zoos & Aquar Total	Member Organizations - Def (8699)	\$1,025.00
Association Job Board Total	Business Services - Default (7399)	\$199.00
Auto Parts Of Chesterlan Total	Automotive Parts Stores (5533)	\$92.13
Autoglassnow #49 Total	Glass/Paint/Wallpaper Store (5231)	\$90.00
Automotive Distributors C Total	Motor Vehicle Supply/New Parts (5013)	\$2,140.89
Autozone #1760 Total	Automotive Parts Stores (5533)	\$39.98
Autozone 4503 Total	Automotive Parts Stores (5533)	\$17.98
Autozone1996autozone Total	Automotive Parts Stores (5533)	\$0.00
B&h Photo 800-606-6969 Total	Other Direct Marketers (5969)	\$711.81
Baker Vehicle Systems In Total	Commercial Equipment - Default (5046)	\$5,644.40
Bath Tractor Llc Total	Lawn/Garden Supply/Nursery (5261)	\$68.35
Batteries Plus #0139 Total	Misc Speciality Retail (5999)	\$65.97
Bds Mongolian Barbeque Total	Fast Food Restaurants (5814)	\$146.81
Bed And Breakfast Dc Total	Lodging/Hotels/Motels/Resorts (7011)	\$262.88
Bennett Supply Of Oh Llc Total	Construction Materials - Def (5039)	\$521.19
Best Buy 00001628 Total	Electronics Sales (5732)	\$94.99
Best Buy 00002790 Total	Electronics Sales (5732)	\$870.00
Best Buy 00010991 Total	Electronics Sales (5732)	\$94.99
Best Western Hotels Total	Best Western (3502)	\$297.00
Big Lots #5343 Total	Discount Stores (5310)	\$23.00
Bio-Scene Recovery Servi Total	Misc Personal Serv - Def (7299)	\$75.00
Birds & Beans Llc Total	Misc Speciality Retail (5999)	-\$5.50
Blackburns Hubcaps & Wh Total	Motor Vehicle Supply/New Parts (5013)	\$1,314.80
Blackstone Laboratories Total	Testing Labs (Non-Medical) (8734)	\$28.00
Bob Gillingham Ford Total	Automobile Dealers And Leasing (5511)	\$636.58
Boiler Specialists, Inc. Total	Plumbing/Heating Equipment (5074)	\$720.00
Bond Chemicals Inc Total	Chemicals/Allied Prods - Def (5169)	\$372.00
Bonnie Speed Delivery Total	Business Services - Default (7399)	\$16.00
Book-Dvd-Cd-Services.Com Total	Books/Periodicals/Newspapers (5192)	\$73.09
Bridgestone Sports Usa Total	Non-Durable Goods - Default (5199)	\$384.00
Brueggers Catering #3734 Total	Fast Food Restaurants (5814)	\$174.81
Brunswick Auto Mart Total	Automobile Dealers And Leasing (5511)	\$482.95
Buffer Analyze Total	Misc Publishing & Printing (2741)	\$25.00
Buffer Business Mnthly Total	Misc Publishing & Printing (2741)	\$89.10
Bureau Of Workers Comp Total	Insurance Sales/Underwrite (6300)	\$441,180.00
Burns Industrial Equip Total	Commercial Equipment - Default (5046)	\$288.63
Bw Career & Internship Total	Computer Software Stores (5734)	\$50.00
Ca Park Rec Society Total	Schools - Default (8299)	\$100.00
Cafe Mason Total	Eating Places/Restaurants (5812)	\$24.00
Cafe Negril Total	Bars/Taverns/Lounges/Discos (5813)	\$30.40

Supplier	Merchant Category	Amount USD
Canvas Specialty Mfg Co Total	Tent And Awning Shops (5998)	\$365.00
Car Parts Warehous Total	Automobile Dealers And Leasing (5511)	\$2,150.73
Carquest 9306 Total	Automotive Parts Stores (5533)	\$88.52
Casa Verde Growers Total	Lawn/Garden Supply/Nursery (5261)	\$836.10
Ccp Industries Hospeco Total	Industrial Supplies - Def (5085)	-\$22.40
Cdw Govt #qfj6230 Total	Computers/Peripherals/Software (5045)	\$911.20
Central Exterminating Com Total	Veterinary Services (742)	\$300.00
Century Equipment Total	Business Services - Default (7399)	\$1,954.09
Cerni Motors Total	Motor Vehicle Supply/New Parts (5013)	\$680.41
Chain Saw Sales Total	Hardware Stores (5251)	\$432.00
Chez Lando Total	Lodging/Hotels/Motels/Resorts (7011)	\$108.00
Chipotle 1937 Total	Fast Food Restaurants (5814)	\$13.18
Chucks Custom Total	Auto Service Shops/Non Dealer (7538)	\$967.21
Cintas 60a Sap Total	Business Services - Default (7399)	\$750.58
Circo Innovations Online Total	Industrial Supplies - Def (5085)	\$45.10
City Of Seven Hills Total	Govt Serv - Default (9399)	\$90.00
Clemet Finance Dept Total	Govt Serv - Default (9399)	\$25.00
Clemet Merwins Warf Total	Eating Places/Restaurants (5812)	\$64.97
Clev Plant And Flower 01 Total	Lawn/Garden Supply/Nursery (5261)	\$42.79
Cleveland Communications Total	Electrical Parts/Equipment (5065)	\$120.00
Cleveland Division Of Par Total	Parking Lots, Meters, Garages (7523)	\$4.00
Cleveland Hermetic & S Total	Plumbing/Heating Equipment (5074)	\$3,245.30
Cleveland Lumber Co. Total	Lumber/Build. Supply Stores (5211)	\$1,455.55
Cleveland Printwear Inc Total	Mens/Womens Clothing Stores (5691)	\$774.20
Cleveland Tool & Cutter I Total	Hardware Stores (5251)	\$139.50
Clinton Aluminum & Stain Total	Metal Service Centers (5051)	\$465.00
Cloudinary Ltd Total	Computer Program/Sys Design (7372)	\$49.00
Cmi Content Marketing Wor Total	Business Services - Default (7399)	\$2,697.00
Cmnh Parking Total	Parking Lots, Meters, Garages (7523)	\$36.00
Cmp Hinckley Lake Boathou Total	Govt Serv - Default (9399)	\$300.00
Collins Equipment Corp Total	Commercial Equipment - Default (5046)	\$230.00
Cooks Saw Manufacturing, Total	Hardware Stores (5251)	\$541.23
Core & Main Lp 256 Total	Construction Materials - Def (5039)	\$1,510.11
Core & Main Lp 529 Total	Construction Materials - Def (5039)	\$247.40
Costco Whse #0625 Total	Wholesale Clubs (5300)	\$49.36
Cpo Commerce, Llc Total	Hardware Equipment/Supplies (5072)	-\$72.40
Creative 04340014 Total	Taxicabs/Limousines (4121)	\$56.50
Custom Electric Service Total	Electrical Parts/Equipment (5065)	\$404.00
Cuyahoga County Parking G Total	Parking Lots, Meters, Garages (7523)	\$30.00
Cvs/pharmacy #03645 Total	Drug Stores & Pharmacies (5912)	\$11.25
D & W Diesel, Inc. Total	Industrial Supplies - Def (5085)	\$303.31
Dairy One Cooperativ Total	Commercial Equipment - Default (5046)	\$82.00
Dalton Combustion Syst Total	Misc Repair Services (7699)	\$495.00

Supplier	Merchant Category	Amount USD
Daninjectdartgunscom Total	Misc Speciality Retail (5999)	\$350.32
Daves Supermarket Ohio Total	Grocery Stores/Supermarkets (5411)	\$10.50
Daves Supermarket Turne Total	Grocery Stores/Supermarkets (5411)	\$58.30
Dd/br #340607 Q35 Total	Fast Food Restaurants (5814)	\$36.00
Dean Supply Total	Commercial Equipment - Default (5046)	\$323.53
Delaney Meeting And Event Total	Business Services - Default (7399)	\$225.00
Delta Air Total	Delta (3058)	\$1,082.28
Digitalocean.Com Total	Computer Software Stores (5734)	\$1,608.70
Dinos Catering At A Total	Caterers (5811)	\$54.28
Discountmugs.Com Total	Catalog Merchant (5964)	\$144.20
Distillata Co. Total	Durable Goods - Default (5099)	\$98.10
Dkc*digi Key Corp Total	Electrical Parts/Equipment (5065)	\$22.22
Dmi* Dell Hlthcr/rel Total	Computers/Peripherals/Software (5045)	\$239.99
Dontes Restaurant Total	Eating Places/Restaurants (5812)	\$31.15
Driveway Markers Total	Durable Goods - Default (5099)	\$285.00
Drury Columbus Cv Ctr Total	Drury Inn (3693)	\$1,621.85
Dss*achievmntproducts Total	Stationery Stores (5943)	\$785.04
Dunkin #352170 Total	Fast Food Restaurants (5814)	\$36.46
Dunkin #355978 Q35 Total	Fast Food Restaurants (5814)	\$8.99
Dunn Hdwe Llc Total	Hardware Stores (5251)	\$22.32
E.A.B. Truck Service Total	Auto Service Shops/Non Dealer (7538)	-\$30.73
Eb Ohio Wildlife Conf Total	Business Services - Default (7399)	\$120.00
Eb Owmaoctws Busines Total	Business Services - Default (7399)	\$10.00
Ebsco Total	Books/Periodicals/Newspapers (5192)	\$43.46
E-Conolight Total	Electrical Parts/Equipment (5065)	\$219.98
Email Elvessupply Total	Discount Stores (5310)	\$103.98
Emerald Necklace Restaura Total	Eating Places/Restaurants (5812)	\$822.50
Envatomarket44737231 Total	Advertising Services (7311)	\$22.00
Envatomarket44893154 Total	Advertising Services (7311)	\$20.00
Envatomarket44893618 Total	Advertising Services (7311)	\$25.00
Environments 4 Business Total	Commercial Furniture (5021)	\$45.00
Eps Supply, Inc Total	Plumbing/Heating Equipment (5074)	\$2,071.74
Ereplacementparts.Com Total	Hardware Stores (5251)	\$84.11
Expensify.Com Total	Computer Software Stores (5734)	\$72.00
Ezvacuum Com Total	Household Appliance Stores (5722)	\$113.98
Facebk 3sz96jalw2 Total	Advertising Services (7311)	\$750.00
Facebk C897zh6lw2 Total	Advertising Services (7311)	\$750.00
Facebk Eva56kwkw2 Total	Advertising Services (7311)	\$553.35
Facebk Excq4j2lw2 Total	Advertising Services (7311)	\$750.00
Facebk Fc4xjjslw2 Total	Advertising Services (7311)	\$535.73
Facebk Nr6y2j6lw2 Total	Advertising Services (7311)	\$750.00
Facebk Va4h8jnlw2 Total	Advertising Services (7311)	\$750.00
Fairview Laserwash Total	Car Washes (7542)	\$14.00

Supplier	Merchant Category	Amount USD
Famous Supply 21 Clevelan Total	Heating (1711)	\$249.44
Fastenal Company01 Total	Hardware Stores (5251)	\$133.88
Fedex Total	Courier Services (4215)	\$727.85
Fedexoffice 00012252 Total	Quick Copy/Repro Services (7338)	\$36.00
Fisher Auto Parts 554 Total	Automotive Parts Stores (5533)	\$67.13
Fisher Fed Auto Pt 517 Total	Automotive Parts Stores (5533)	\$21.92
Fisher Fed Auto Pt 526 Total	Automotive Parts Stores (5533)	\$175.06
Fishman Flooring Solution Total	Floor Covering Stores (5713)	\$13.94
Forestry Suppliers Inc Total	Durable Goods - Default (5099)	\$830.40
Foundation Bldg 035 Total	Lumber/Build. Supply Stores (5211)	\$272.95
Franks Auto Repair Total	Auto Service Shops/Non Dealer (7538)	\$400.00
Freightcenter Inc Total	Motor Freight Carriers (4214)	\$322.99
Freundnostalimpress Total	Gift/Card/Novelty And Souvenir Stores (5947)	\$272.90
Fs *angelcam Total	Computer Software Stores (5734)	\$30.00
Fun Express Total	Catalog Merchant (5964)	\$120.78
Galco Industrial Electro Total	Industrial Supplies - Def (5085)	\$326.44
Gales Wiby His Grdn Total	Lawn/Garden Supply/Nursery (5261)	\$63.91
Galls Total	Uniforms & Commercial Clothing (5137)	\$292.78
Gallup Inc Total	Schools - Default (8299)	\$114.42
Ganley Chevrolet Inc. Total	Automobile Dealers And Leasing (5511)	\$43.76
Ganley Lincoln Total	Automobile Dealers And Leasing (5511)	\$2,644.48
Genes Place To Dine Total	Eating Places/Restaurants (5812)	\$36.08
Geo Central Total	Durable Goods - Default (5099)	\$689.49
Gfs Store #0512 Total	Grocery Stores/Supermarkets (5411)	\$1,786.83
Gfs Store #0600 Total	Grocery Stores/Supermarkets (5411)	\$687.37
Gfs Store #1517 Total	Grocery Stores/Supermarkets (5411)	\$15.17
Gfs Store #1987 Total	Grocery Stores/Supermarkets (5411)	\$134.66
Giant Eagle #0217 Total	Grocery Stores/Supermarkets (5411)	\$23.88
Giant Eagle #4088 Total	Grocery Stores/Supermarkets (5411)	\$17.45
Giant Eagle #5810 Total	Grocery Stores/Supermarkets (5411)	\$49.52
Giant Eagle #5844 Total	Grocery Stores/Supermarkets (5411)	\$76.64
Giant-Eagle #0208 Total	Grocery Stores/Supermarkets (5411)	\$84.65
Giant-Eagle #1263 Total	Grocery Stores/Supermarkets (5411)	\$29.22
Giant-Eagle #1297 Total	Grocery Stores/Supermarkets (5411)	\$43.32
Giant-Eagle #2108 Total	Grocery Stores/Supermarkets (5411)	\$12.49
Giant-Eagle #4025 Total	Grocery Stores/Supermarkets (5411)	\$23.96
Giant-Eagle #6376 Total	Grocery Stores/Supermarkets (5411)	\$154.52
Gih*globalindustrialeq Total	Industrial Supplies - Def (5085)	\$435.34
Girl Scouts Of The Usa Total	Charitable/Soc Service Orgs (8398)	\$4.95
Giving Insight Total	Mgmt/Consult/Public Rel Ser (7392)	\$450.00
Gold Crest Distributing Total	Non-Durable Goods - Default (5199)	\$370.19
Goodyear Commercial Tire Total	Auto Service Shops/Non Dealer (7538)	\$1,033.78
Gordon Biersch Columbus Total	Eating Places/Restaurants (5812)	\$108.63

Supplier	Merchant Category	Amount USD
Grainger Total	Industrial Supplies - Def (5085)	\$3,211.44
Graybar Electric Total	Electrical Parts/Equipment (5065)	\$121.36
Graybar Electric Company Total	Electrical Parts/Equipment (5065)	\$370.23
Great Lakes Industrial Total	Misc Repair Services (7699)	\$35.00
Grimco Inc Total	Durable Goods - Default (5099)	\$2,481.28
Grumpys Cafe Total	Eating Places/Restaurants (5812)	\$100.21
Guaranteed Truck Service Total	Auto Service Shops/Non Dealer (7538)	\$102.50
Hach Company Total	Industrial Supplies - Def (5085)	\$1,090.85
Hajoca Welker-Mckee 143 Total	Plumbing/Heating Equipment (5074)	\$160.79
Harbor Freight Tools 130 Total	Hardware Stores (5251)	\$35.95
Harrington Ind Plastics Total	Plumbing/Heating Equipment (5074)	\$348.89
Harris Battery Co. 004 Total	Industrial Supplies - Def (5085)	\$699.41
Hawk Engine And Machine Total	Auto Service Shops/Non Dealer (7538)	\$550.26
Heaven Holdings Ltd Total	Lodging/Hotels/Motels/Resorts (7011)	\$11.01
Heaven Holdings Ltd 1 Total	Lodging/Hotels/Motels/Resorts (7011)	\$35.72
Heinens #7 Total	Grocery Stores/Supermarkets (5411)	\$18.90
Helmans Radiator Service Total	Heating (1711)	\$100.00
Hepner Air Filter Service Total	Heating (1711)	\$873.82
Hilti Inc Total	Hardware Stores (5251)	\$2,005.83
Hilton Hotels Total	Hilton (3504)	\$5.00
Hmshost Amsterdam Schipho Total	Fast Food Restaurants (5814)	\$62.78
Hobby Lobby #446 Total	Hobby/Toy/Game Stores (5945)	\$53.36
Homedepot.Com Total	Home Supply Warehouse Stores (5200)	\$1,760.44
Hummert International Total	Lawn/Garden Supply/Nursery (5261)	\$51.80
Hyatt Regency Cincinnati Total	Hyatt (3640)	-\$36.75
Idexx Distribution Inc Total	Lab/Med/Hospital Equipment (5047)	\$44.68
Idn Hardware Sales,inc Total	Durable Goods - Default (5099)	\$766.40
Ilipra.Org Total	Member Organizations - Def (8699)	\$220.00
Implus Corporation Total	Shoe Stores (5661)	\$492.10
In *411 Unlimited, Llc Total	Business Services - Default (7399)	\$998.76
In *am Tech Inc Total	Misc Personal Serv - Def (7299)	\$190.00
In *aquatic Equipment And Total	Industrial Supplies - Def (5085)	\$67.48
In *central Window Cleani Total	Misc Personal Serv - Def (7299)	\$280.80
In *chosen Valley Creatin Total	Misc Speciality Retail (5999)	\$820.00
In *classic Laminations, Total	Professional Services - Def (8999)	\$70.72
In *eierdam & Associates Total	Electrical Parts/Equipment (5065)	\$891.32
In *general Maintenance S Total	Auto Body Repair Shops (7531)	\$129.96
In *herbarium Supply Total	Misc Gen Merchandise - Def (5399)	\$267.30
In *minnehaha Water Outle Total	Misc Speciality Retail (5999)	\$98.00
In *reflex Industries Inc Total	Lab/Med/Hospital Equipment (5047)	\$680.00
In *sensource, Inc. Total	Electrical Parts/Equipment (5065)	\$300.00
In *westerfield Sales & S Total	Misc Personal Serv - Def (7299)	\$156.00
Independence Office And B Total	Commercial Equipment - Default (5046)	\$2,449.20

Supplier	Merchant Category	Amount USD
Industrial Safety Prod Total	Industrial Supplies - Def (5085)	\$393.20
Interior Supply Inc. Total	Construction Materials - Def (5039)	\$152.64
Intl Fuel Sys. 30 Total	Commercial Equipment - Default (5046)	\$665.19
Irembo Total	Govt Serv - Default (9399)	\$30.00
I-X Center Corporation Total	Business Services - Default (7399)	\$635.30
J S C Corporation Total	Automotive Parts Stores (5533)	\$379.25
Javad Gnss Inc Total	Electrical Parts/Equipment (5065)	\$53.79
Johnny Foleys Irish House Total	Eating Places/Restaurants (5812)	\$36.00
Johnny Ks Powerspor Total	Motorcycle Dealers (5571)	-\$5.23
Johnson Controls Sp Total	Plumbing/Heating Equipment (5074)	\$306.36
Johnstone Supply Clevela Total	Industrial Supplies - Def (5085)	\$387.89
Jordan Power Equip-In Total	Lumber/Build. Supply Stores (5211)	\$1,162.98
Jti Inc Total	Automotive Parts Stores (5533)	\$442.98
Jts Machinery & Supply Total	Industrial Supplies - Def (5085)	\$122.65
Kalahari Resort- Oh - Eco Total	Lodging/Hotels/Motels/Resorts (7011)	\$141.05
Kalinich Fence Co Inc Total	Gen Contractors Residentl/Coml (1520)	\$312.50
Kayline Company Total	Industrial Supplies - Def (5085)	\$105.91
Keim Lumber #920 Total	Hardware Stores (5251)	\$935.18
Kirk Battery Co Inc Total	Automotive Parts Stores (5533)	\$354.85
Kredo Hardware Total	Hardware Stores (5251)	\$55.92
Krystowski Tractor Sal Total	Hardware Stores (5251)	\$2,860.09
Kwik Covers Total	Fabric Stores (5949)	\$118.22
Kwik Kleen Parts Washer Total	Commercial Equipment - Default (5046)	\$75.50
Lafeber Company Total	Pet Stores/Food & Supply (5995)	\$68.10
Lake Erie Golf Cars Total	Misc Auto Dealers - Default (5599)	\$107.13
Lakeeriegraphics.Com Total	Misc Publishing & Printing (2741)	\$629.00
Lakeside Supply Company Total	Heating (1711)	\$102.78
Lakewood Supply Co. Total	Industrial Supplies - Def (5085)	\$236.32
Lands End Bus Outfitters Total	Uniforms & Commercial Clothing (5137)	\$1,218.60
Larsen Lumber And Supply Total	Construction Materials - Def (5039)	\$752.47
Lawson Products Total	Industrial Supplies - Def (5085)	\$165.00
Leff Electric Co Cl Total	Electrical Parts/Equipment (5065)	\$6.44
Leff Electric Co St Total	Electrical Parts/Equipment (5065)	\$197.02
Lexington Services Inc Total	Misc Food Stores - Default (5499)	\$3,597.00
Lightbulb Surplus Total	Lumber/Build. Supply Stores (5211)	\$89.01
Lnique Rental Company Total	Misc Speciality Retail (5999)	\$156.50
Lodi Lumber Co Total	Lumber/Build. Supply Stores (5211)	\$1,685.99
Lotta Frutta Total	Fast Food Restaurants (5814)	\$11.11
Lowes #00633 Total	Home Supply Warehouse Stores (5200)	\$301.00
Lowes #00770 Total	Home Supply Warehouse Stores (5200)	\$2,685.63
Lowes #01023 Total	Home Supply Warehouse Stores (5200)	\$384.52
Lowes #01139 Total	Home Supply Warehouse Stores (5200)	\$1,380.51
Lowes #01642 Total	Home Supply Warehouse Stores (5200)	\$921.75

Supplier	Merchant Category	Amount USD
Lowes #02339 Total	Home Supply Warehouse Stores (5200)	\$584.22
Lowes #02450 Total	Home Supply Warehouse Stores (5200)	\$1,382.38
M&m Certified Welding Co Total	Welding (7692)	\$950.00
Macho Tool And Supply Total	Commercial Equipment - Default (5046)	\$292.69
Mapbox Total	Computer Program/Sys Design (7372)	\$1.50
Maple Heights Automoti Total	Automotive Parts Stores (5533)	\$130.78
Maple Heights Hardware Total	Hardware Stores (5251)	\$113.12
Marcs Berea Total	Grocery Stores/Supermarkets (5411)	\$5.00
Marcs Brecksville Total	Grocery Stores/Supermarkets (5411)	\$31.90
Market District #4086 Total	Grocery Stores/Supermarkets (5411)	\$350.00
Marriott Cleveland Air Total	Marriott (3509)	\$142.14
Marriott New Orl F&b Total	Marriott (3509)	\$34.69
Marriott New Orleans Total	Marriott (3509)	\$2,486.96
Mars Electric Cleveland Total	Electrical Parts/Equipment (5065)	\$346.57
Mars Electric Warrensvi Total	Electrical Parts/Equipment (5065)	\$330.23
Marshall Equipment Co Total	Misc Speciality Retail (5999)	\$43.61
Marshall Power Equipment Total	Misc Speciality Retail (5999)	\$287.58
Marvolus Total	Durable Goods - Default (5099)	\$181.09
Mathworks Total	Computer Software Stores (5734)	\$860.00
Maverick Industries Inc Total	Industrial Supplies - Def (5085)	\$58.29
Mazzella Lifting Technolo Total	Construction Materials - Def (5039)	\$55.94
McKesson Medical Surgical Total	Lab/Med/Hospital Equipment (5047)	\$185.27
McMaster-Carr Total	Industrial Supplies - Def (5085)	\$3,427.73
McNamara Airp Mezza Total	Eating Places/Restaurants (5812)	\$35.03
Mdw Home Run Inn Total	Eating Places/Restaurants (5812)	\$16.80
Mercedes Benz Of North Ol Total	Automobile Dealers And Leasing (5511)	\$305.90
Mercedes-Benz Of Bedford Total	Automobile Dealers And Leasing (5511)	\$186.00
Merrick Enterprises Co Total	Industrial Supplies - Def (5085)	\$1,583.21
Metroparks Zoo Total	Aquariums/Seaquariums (7998)	\$0.00
Metropks Rocky River Book Total	Govt Serv - Default (9399)	\$14.00
Michaels Stores 5015 Total	Artist/Craft Shops (5970)	\$90.10
Michigan Company Total	Business Services - Default (7399)	\$103.10
Michigan Recreation & Par Total	Amusement/Rec Serv - Def (7999)	\$100.00
Microbiological Labs Total	Business Services - Default (7399)	\$33.00
Midland Hardware Total	Construction Materials - Def (5039)	\$191.05
Midwest Veterinary Suppl Total	Lab/Med/Hospital Equipment (5047)	\$2,076.43
Millbrook Cricket Farm In Total	Misc Personal Serv - Def (7299)	\$1,459.00
Millcraft - Cleveland Total	Stationery/Office Supplies (5111)	\$1,189.02
Millcraft - Cleveland Sto Total	Stationery/Office Supplies (5111)	\$257.85
Millipore Total	Professional Services - Def (8999)	\$877.15
Monnit Total	Electrical Parts/Equipment (5065)	\$39.00
Mood Pandora Total	Cable/Pay Tv Services (4899)	\$80.85
Mothers Restaurant Total	Eating Places/Restaurants (5812)	\$14.35

Supplier	Merchant Category	Amount USD
Msu Veterinary Diag Lab Total	Colleges/Univ/Jc/Profession (8220)	\$200.00
Murphy Tractor & Equi 23 Total	Misc Auto Dealers - Default (5599)	\$218.00
Muzak Dba Mood Media Total	Cable/Pay Tv Services (4899)	\$138.88
Mwi*veterinarysupply Total	Lab/Med/Hospital Equipment (5047)	\$1,379.09
Nacis.Org Total	Member Organizations - Def (8699)	\$124.22
Napa Ohio Inc 762 Total	Automotive Parts Stores (5533)	\$243.09
Napa Ohio Inc14740 Total	Automotive Parts Stores (5533)	\$965.26
Napa(Brooklyn) Total	Automotive Parts Stores (5533)	\$379.28
Nas Inc Total	Sporting Goods Stores (5941)	\$40.00
National Assoc For Inter Total	Charitable/Soc Service Orgs (8398)	\$39.77
National Associat Total	Charitable/Soc Service Orgs (8398)	\$100.00
National High Class Total	Taxicabs/Limousines (4121)	\$25.00
National Wwii Museum - Ti Total	Misc Personal Serv - Def (7299)	\$29.25
Natures Way/internet Total	Pet Stores/Food & Supply (5995)	\$683.75
Neo Electrical Supply Total	Industrial Supplies - Def (5085)	\$140.00
Nfpa Natl Fire Protect Total	Charitable/Soc Service Orgs (8398)	\$134.45
North Gateway Tire Total	Automotive Tire Stores (5532)	\$399.00
North Olmsted Chrysler Je Total	Automobile Dealers And Leasing (5511)	\$415.83
North Royalton Animal Total	Veterinary Services (742)	\$12.43
North Royalton Power Total	Commercial Equipment - Default (5046)	\$23.10
Northshoredoorparts Total	Hardware Stores (5251)	\$332.00
Novelty Lights, Inc. Total	Misc Speciality Retail (5999)	\$195.75
Npc Total	Catalog Merchant (5964)	\$174.08
Oakwood Village Ha Total	Hardware Stores (5251)	\$5.45
Oglebay Resrt Online Total	Lodging/Hotels/Motels/Resorts (7011)	\$2,289.78
Oh Chp Intl Soc Of Arbori Total	Civic/Social/Fraternal Assc (8641)	\$1,572.00
Ohio Cat 00 Total	Commercial Equipment - Default (5046)	\$603.61
Ohio Parks And Recreation Total	Civic/Social/Fraternal Assc (8641)	\$200.00
Ollies Bargain Outlet 071 Total	Discount Stores (5310)	\$141.87
Open Systems Of Cleveland Total	Electronics Sales (5732)	\$399.00
Oreilly Auto #2370 Total	Automotive Parts Stores (5533)	\$137.42
Oreilly Auto #2422 Total	Automotive Parts Stores (5533)	\$14.99
Oreilly Auto #3306 Total	Automotive Parts Stores (5533)	\$197.79
Oreilly Auto #3312 Total	Automotive Parts Stores (5533)	\$119.97
Oreilly Auto #3999 Total	Automotive Parts Stores (5533)	\$503.35
Ornamental Products Tool Total	Hardware Stores (5251)	\$51.96
Osue Pesticide Safety Total	Colleges/Univ/Jc/Profession (8220)	\$852.00
Osuwmc Univ Ref Labs Total	Med/Health Services - Def (8099)	-\$4.20
Otc Brands, Inc. Total	Catalog Merchant (5964)	\$93.29
Other Debits - Foreign Currency Fee T	0-	\$0.57
Ouray Sportswear Total	Sports/Riding Apparel Store (5655)	\$120.00
Panera Bread #203384 Total	Eating Places/Restaurants (5812)	\$155.85
Panera Bread #204631 Total	Eating Places/Restaurants (5812)	\$54.94

Supplier	Merchant Category	Amount USD
Paramount Apparel Intern Total	Non-Durable Goods - Default (5199)	\$55.27
Parker Store Brookpark Total	Industrial Supplies - Def (5085)	\$450.68
Pat Catans #39 Westlake Total	Artist/Craft Shops (5970)	\$19.75
Pat Catans 17 Parma Total	Artist/Craft Shops (5970)	\$29.76
Pat Catans 2 Strongsvile Total	Artist/Craft Shops (5970)	\$28.23
Pat Catans 21 Akron Total	Artist/Craft Shops (5970)	\$11.95
Pat Catans 31 Bedford Total	Artist/Craft Shops (5970)	\$8.85
Pat Catans 6 Cleveland Total	Artist/Craft Shops (5970)	\$7.67
Paypal Total	Civic/Social/Fraternal Assc (8641)	\$1,441.24
Pci*patterson Veterina Total	Lab/Med/Hospital Equipment (5047)	\$355.40
Pet Supplies Plus #112 Total	Pet Stores/Food & Supply (5995)	\$14.18
Pet Supplies Plus #120 Total	Pet Stores/Food & Supply (5995)	\$115.28
Pet Supplies Plus #27 Total	Pet Stores/Food & Supply (5995)	\$40.60
Petco 1666 63516660 Total	Pet Stores/Food & Supply (5995)	\$22.99
Petitti Garden Centers Total	Lawn/Garden Supply/Nursery (5261)	\$345.00
Petsmart # 0526 Total	Pet Stores/Food & Supply (5995)	\$64.43
Petsmart # 0532 Total	Pet Stores/Food & Supply (5995)	\$56.20
Phil Leak Company Total	Automotive Parts Stores (5533)	\$580.80
Pilot 00004556 Total	Service Stations (5541)	\$32.46
Pinecrest Diner Total	Eating Places/Restaurants (5812)	\$16.50
Pneudraulic Power Total	Industrial Supplies - Def (5085)	\$184.14
Polen Implement Total	Hardware Stores (5251)	\$1,948.15
Potawatomi Inn Total	Lodging/Hotels/Motels/Resorts (7011)	\$624.24
Power Alarm Total	Detective/Protective Agen (7393)	\$74.95
Powersports Of Cleve Total	Motorcycle Dealers (5571)	\$97.70
Praxair Dist Inc 70533 Total	Welding (7692)	\$5.00
Praxair Dist Inc Oam Total	Industrial Supplies - Def (5085)	\$227.50
Precision Fasteners Total	Industrial Supplies - Def (5085)	\$382.00
Production Tool Supply Total	Industrial Supplies - Def (5085)	\$382.50
Pro-Tech Security Sales Total	Business Services - Default (7399)	\$175.75
Przcharge.Prezi.Com Total	Computers/Peripherals/Software (5045)	\$10.00
Pure Water Technology Lic Total	Equip/Furn Rent/Lease Serv (7394)	\$59.95
Ramada Inns Total	Ramada Inn (3637)	\$313.21
Refrigeration Sales Co Total	Plumbing/Heating Equipment (5074)	\$97.00
Rei #168 Cleveland Total	Sporting Goods Stores (5941)	\$436.95
Reliable Runners Total	Business Services - Default (7399)	\$163.21
Reynolds Farm Xenia 01010 Total	Misc Auto Dealers - Default (5599)	\$230.68
Richs Towing And Service Total	Towing Services (7549)	\$610.00
Rick Roush Motor Sport Total	Motorcycle Dealers (5571)	\$291.80
Rms Aquaculture Total	Pet Stores/Food & Supply (5995)	\$92.24
Robert J Matthews Co Total	Durable Goods - Default (5099)	\$391.63
Roberts Surveying Supplie Total	Misc Speciality Retail (5999)	\$208.35
Rock Auto Total	Automotive Parts Stores (5533)	\$68.78

Supplier	Merchant Category	Amount USD
Ronan Paints Total	Paint (5198)	\$141.51
Rr Products Inc Total	Industrial Supplies - Def (5085)	\$3,293.66
Rush Trk Cleveland Total	Automobile Dealers And Leasing (5511)	\$361.77
Rydin Decal- Moto Total	Stationery/Office Supplies (5111)	\$198.77
S.S. Kemp & Co., Llc Total	Commercial Equipment - Default (5046)	\$70.82
Safety Kleen Corp Total	Chemicals/Allied Prods - Def (5169)	\$198.27
Safetysign.Com Total	Commercial Photo/Art/Graph (7333)	\$401.09
Samsel Supply Company Total	Lumber/Build. Supply Stores (5211)	\$1,732.55
Sd Zoo Finance Total	Aquariums/Seaquariums (7998)	\$50.00
Se Blueprint - Cleveland Total	Business Services - Default (7399)	\$135.19
Se Equipment Brunswick Total	Commercial Equipment - Default (5046)	\$1,361.67
Sendgrid 1-877-969-8647 Total	Business Services - Default (7399)	\$399.90
Shearer Equipment No Total	Commercial Equipment - Default (5046)	\$862.74
Shearer Equipment Wooster Total	Commercial Equipment - Default (5046)	\$155.25
Sheetz 00004226 Total	Service Stations (5541)	\$2.98
Shelly Co Total	Lumber/Build. Supply Stores (5211)	-\$568.08
Sherrilltre Total	Landscape/Horticultural Ser (780)	\$280.75
Sherwin Williams 701010 Total	Glass/Paint/Wallpaper Store (5231)	\$399.32
Sherwin Williams 701060 Total	Glass/Paint/Wallpaper Store (5231)	\$1,601.42
Sherwin Williams 701287 Total	Glass/Paint/Wallpaper Store (5231)	\$524.04
Sherwin Williams 701332 Total	Glass/Paint/Wallpaper Store (5231)	\$140.49
Sherwin Williams 701359 Total	Glass/Paint/Wallpaper Store (5231)	\$6.50
Sherwin Williams 701532 Total	Glass/Paint/Wallpaper Store (5231)	\$63.04
Sherwin Williams 704312 Total	Glass/Paint/Wallpaper Store (5231)	-\$102.55
Shuttlers Apparel Inc Total	Uniforms & Commercial Clothing (5137)	\$284.50
Sill S Motor Sales Total	Motorcycle Dealers (5571)	\$501.85
Smartsign Total	Misc Gen Merchandise - Def (5399)	\$37.90
Sol*snap-On Industrial Total	Hardware Stores (5251)	\$908.28
Solon Ace Hardware Total	Hardware Stores (5251)	\$18.98
South East Golf Car Co Total	Motorcycle Dealers (5571)	\$439.69
South Hills Hardware Total	Hardware Stores (5251)	\$12.51
Southwest Air Cargo Total	Courier Services (4215)	\$626.45
Sp * Fire Sense Total	Furniture/Equip Stores (5712)	\$64.99
Sp * Simplebooth Total	Photo Studios (7221)	\$52.59
Specialty Vet Pharmacy Total	Veterinary Services (742)	\$28.76
Spoiled & Pampered Dawggy Total	Misc Personal Serv - Def (7299)	\$50.00
Sq *aslan, Inc.4th Total	Clean/Maint/Janitoral Serv (7349)	\$3,910.00
Sq *final Touch Metal Fab Total	Misc Speciality Retail (5999)	\$555.00
Sq *greater Kansas Total	Charitable/Soc Service Orgs (8398)	\$55.00
Sq *jl2 Management Llc Total	Eating Places/Restaurants (5812)	\$24.05
Sq *mineral Miner Total	Misc Speciality Retail (5999)	\$266.23
Sq *native Roots, Inc. Total	Misc Food Stores - Default (5499)	\$892.00
Sq *norman Dang Sf Total	Taxicabs/Limousines (4121)	\$54.75

Supplier	Merchant Category	Amount USD
St Louis Wholesale Llc Total	Sporting Goods Stores (5941)	\$472.87
Stampede 66 X D27 Total	Eating Places/Restaurants (5812)	\$19.49
Standard Welding & Steel Total	Spec Contractors - Default (1799)	\$939.50
Standoutstickers Total	Misc Publishing & Printing (2741)	\$218.40
Stanley Access Technol Total	Hardware Equipment/Supplies (5072)	\$230.00
State Chemic Total	Industrial Supplies - Def (5085)	\$1,475.08
State Sharpening Inc. Total	Misc Auto Dealers - Default (5599)	\$156.78
Statewide Total	Electronics Sales (5732)	\$42.77
Steel Supply Company Total	Roofing/Siding/Sheet Metal (1761)	\$484.20
Stens Specialty Brands Total	Electrical Parts/Equipment (5065)	\$249.52
Stk*shutterstock Total	Commercial Photo/Art/Graph (7333)	\$29.00
Stonewall Uniform Total	Uniforms & Commercial Clothing (5137)	\$105.00
Strongsville True Value Total	Hardware Stores (5251)	\$90.93
Strongsville Vacuum Inc Total	Household Appliance Stores (5722)	\$61.50
Stuver Auto Spring Total	Auto Service Shops/Non Dealer (7538)	\$470.00
Summers Rubber Company Total	Industrial Supplies - Def (5085)	\$65.51
Summers Rubber Of East Total	Industrial Supplies - Def (5085)	\$65.50
Sunbelt Rentals #242 Total	Equip/Furn Rent/Lease Serv (7394)	\$250.48
Sunbelt Rentals #294 Total	Equip/Furn Rent/Lease Serv (7394)	\$763.85
Supplyhouse.Com Total	Plumbing/Heating Equipment (5074)	\$133.95
Sutton Industrial Hrdwre Total	Hardware Stores (5251)	\$77.66
Swingsetmall Com Total	Sporting Goods Stores (5941)	\$529.30
T & S Mower Service In Total	Misc Auto Dealers - Default (5599)	\$999.99
Tailwind Gainesville Total	Misc Food Stores - Default (5499)	\$19.31
Tank And Barrel Total	Hardware Equipment/Supplies (5072)	\$84.86
Target 00007922 Total	Discount Stores (5310)	\$38.74
Target 00011122 Total	Discount Stores (5310)	\$61.73
Target 00018416 Total	Discount Stores (5310)	\$29.94
Target 00020164 Total	Discount Stores (5310)	\$6.99
Target 00022665 Total	Discount Stores (5310)	\$169.99
Taylor Made Total	Sporting Goods Stores (5941)	\$633.30
Taylor Technologies Inc Total	Swimming Pools/Sales/Serv (5996)	\$50.09
Telestream Llc Total	Computer Program/Sys Design (7372)	\$99.00
Terry Lumber And Sup Total	Lumber/Build. Supply Stores (5211)	\$1,541.21
Tfs*fisher Sci Hus Total	Lab/Med/Hospital Equipment (5047)	\$944.87
The Chas E Phipps Co. Total	Construction Materials - Def (5039)	\$1,056.63
The Happy Greek Total	Eating Places/Restaurants (5812)	\$35.12
The Home Depot #3803 Total	Home Supply Warehouse Stores (5200)	\$236.41
The Home Depot #3804 Total	Home Supply Warehouse Stores (5200)	\$401.09
The Home Depot #3806 Total	Home Supply Warehouse Stores (5200)	\$601.72
The Home Depot #3817 Total	Home Supply Warehouse Stores (5200)	\$142.43
The Home Depot #3820 Total	Home Supply Warehouse Stores (5200)	\$350.66
The Home Depot #3824 Total	Home Supply Warehouse Stores (5200)	\$765.01

Supplier	Merchant Category	Amount USD
The Home Depot #3835 Total	Home Supply Warehouse Stores (5200)	\$145.46
The Home Depot #3841 Total	Home Supply Warehouse Stores (5200)	\$13.76
The Home Depot #3842 Total	Home Supply Warehouse Stores (5200)	\$689.91
The Home Depot #3847 Total	Home Supply Warehouse Stores (5200)	\$207.78
The Home Depot #3852 Total	Home Supply Warehouse Stores (5200)	\$214.43
The Home Depot #3875 Total	Home Supply Warehouse Stores (5200)	\$669.79
The Home Depot #6857 Total	Home Supply Warehouse Stores (5200)	\$1,138.77
The Home Depot #6931 Total	Home Supply Warehouse Stores (5200)	\$83.55
The Home Depot 3804 Total	Home Supply Warehouse Stores (5200)	\$284.99
The Home Depot 3806 Total	Home Supply Warehouse Stores (5200)	\$176.20
The Home Depot 3817 Total	Home Supply Warehouse Stores (5200)	\$629.04
The Home Depot 3820 Total	Home Supply Warehouse Stores (5200)	\$81.80
The Home Depot 3824 Total	Home Supply Warehouse Stores (5200)	\$170.11
The Home Depot 3835 Total	Home Supply Warehouse Stores (5200)	\$262.11
The Home Depot 3842 Total	Home Supply Warehouse Stores (5200)	\$774.84
The Home Depot 3875 Total	Home Supply Warehouse Stores (5200)	\$90.18
The Home Depot 6931 Total	Home Supply Warehouse Stores (5200)	\$93.44
The Liftgate Parts Co. Te Total	Automotive Parts Stores (5533)	\$31.62
The McLean Company Total	Industrial Supplies - Def (5085)	\$10.85
The Phoenix Zoo Total	Tourist Attractions And Xhbt (7991)	\$456.96
The Spudnut Shoppe Total	Bakeries (5462)	\$84.00
The Ultimate Garage In Total	Hardware Equipment/Supplies (5072)	\$240.00
The United States Compos Total	Charitable/Soc Service Orgs (8398)	\$578.00
The Ups Store #1308 Total	Business Services - Default (7399)	\$12.75
The Ups Store 0529 Total	Business Services - Default (7399)	\$12.43
The Webstaurant Store Total	Commercial Equipment - Default (5046)	\$733.54
Tools Direct Of N America Total	Hardware Equipment/Supplies (5072)	\$759.00
Tractor Supply #1215 Total	Misc Auto Dealers - Default (5599)	\$444.53
Tractor Supply #2333 Total	Misc Auto Dealers - Default (5599)	\$179.99
Tractor-Supply-Co #0311 Total	Misc Auto Dealers - Default (5599)	\$193.86
Tractor-Supply-Co #0661 Total	Misc Auto Dealers - Default (5599)	\$788.47
Tractor-Supply-Co #0663 Total	Misc Auto Dealers - Default (5599)	\$54.41
Traffic Safety Store Inc Total	Commercial Equipment - Default (5046)	-\$64.50
Tredroc Tire Service 7 Total	Automotive Tire Stores (5532)	\$478.95
Tri County Tool & Supply Total	Auto Service Shops/Non Dealer (7538)	\$32.00
Truck Pro Total	Automotive Parts Stores (5533)	\$191.35
Tst* The Ruby Slipper Caf Total	Eating Places/Restaurants (5812)	\$99.33
Turf And Soil Diagnostics Total	Landscape/Horticultural Ser (780)	\$270.00
U Of M Contlearning Total	Colleges/Univ/Jc/Profession (8220)	\$425.00
U.S. Plastic Corporation Total	Industrial Supplies - Def (5085)	-\$14.54
Uci Cleveland #807 Total	Automotive Parts Stores (5533)	\$2,011.44
Uckele Health And Nutrit Total	Non-Durable Goods - Default (5199)	\$159.80
Uline Total	Catalog Merchant (5964)	\$165.69

Supplier	Merchant Category	Amount USD
Uniquepavng Total	Discount Stores (5310)	\$220.00
United Total	United (3000)	\$987.40
Us Safety Gear 040 Wickli Total	Non-Durable Goods - Default (5199)	\$62.62
Us Safety Gear Inc Total	Non-Durable Goods - Default (5199)	\$5.00
Usda, Aphis, Nvsl Total	Govt Serv - Default (9399)	\$600.00
Usps Po 3814700708 Total	Postage Stamps (9402)	\$10.00
Usps Po 3816520471 Total	Postage Stamps (9402)	\$6.70
Usps Po 3829680504 Total	Postage Stamps (9402)	\$6.70
Usps.Com Clicknship Total	Postage Stamps (9402)	\$2,030.30
Valley Ford Truck Inc Total	Automobile Dealers And Leasing (5511)	\$2,854.68
Valley Ford Truck, Inc. Total	Automobile Dealers And Leasing (5511)	\$776.07
Valley Freightliner Sterl Total	Automobile Dealers And Leasing (5511)	\$607.30
Valley Isuzu Total	Automobile Dealers And Leasing (5511)	\$488.05
Valmont Composite Struct Total	Hardware Stores (5251)	\$818.00
Visionect D.O.O. Total	Computer Program/Sys Design (7372)	\$10.26
W J Bolt & Nut Sales Total	Hardware Stores (5251)	\$471.70
Wakaba T2 Total	Fast Food Restaurants (5814)	\$14.37
Walgreens #12634 Total	Drug Stores & Pharmacies (5912)	\$10.47
Walgreens #7474 Total	Drug Stores & Pharmacies (5912)	\$25.14
Wal-Mart #1863 Total	Grocery Stores/Supermarkets (5411)	\$19.24
Wal-Mart #2073 Total	Discount Stores (5310)	-\$63.53
Wal-Mart #2266 Total	Grocery Stores/Supermarkets (5411)	\$122.44
Wal-Mart #3250 Total	Grocery Stores/Supermarkets (5411)	\$80.52
Wal-Mart #5083 Total	Discount Stores (5310)	\$138.00
Walmart.Com 8009666546 Total	Discount Stores (5310)	\$92.48
Waste Mgmt Wm Ezpay Total	Utilities/Elec/Gas/H2O/Sani (4900)	\$125.00
Web Total	Continuity/Subscription Mercht (5968)	\$355.84
Weber& Son Service & Rep Total	Auto Service Shops/Non Dealer (7538)	\$74.86
Weiskopf Industries Corp Total	Industrial Supplies - Def (5085)	\$170.74
Wesco - # 3426 Total	Electrical Parts/Equipment (5065)	\$2,757.93
West Marine #1718 Total	Combination Catalog & Retail (5965)	\$71.00
Western Reserve Historica Total	Charitable/Soc Service Orgs (8398)	\$400.00
Westin St. Francis Total	Westin Hotels (3513)	\$865.75
Westin The Clock Bar Total	Bars/Taverns/Lounges/Discos (5813)	\$29.00
Wheniwork.Com Total	Computer Software Stores (5734)	\$79.10
Wildlife Pharmaceutical Total	Drugs/Druggists Sundries (5122)	\$521.00
Willard Park Garage Total	Parking Lots, Meters, Garages (7523)	\$52.75
Wilson Feed Mill Inc Total	Pet Stores/Food & Supply (5995)	\$185.80
Wilsons Lodge Oglebay Total	Lodging/Hotels/Motels/Resorts (7011)	\$1,491.18
Winzer Usa Total	Industrial Supplies - Def (5085)	\$300.30
Wm Supercenter #1863 Total	Grocery Stores/Supermarkets (5411)	\$27.10
Wm Supercenter #1927 Total	Grocery Stores/Supermarkets (5411)	\$66.92
Wm Supercenter #2073 Total	Discount Stores (5310)	\$14.00

Supplier	Merchant Category	Amount USD
Wm Supercenter #2316 Total	Discount Stores (5310)	\$57.58
Wolff Bros Supply Total	Plumbing/Heating Equipment (5074)	\$247.09
Wolff Bros Supply Inc Total	Plumbing/Heating Equipment (5074)	\$1,146.64
Woodhill Supply Willough Total	Plumbing/Heating Equipment (5074)	\$123.30
Worcester Sales And Se Total	Lawn/Garden Supply/Nursery (5261)	\$335.51
World Famous Sears Fin Total	Eating Places/Restaurants (5812)	\$26.40
Ww Williams Total	Auto Service Shops/Non Dealer (7538)	\$98.58
Www Costco Com Total	Misc Gen Merchandise - Def (5399)	\$221.66
Yardenvy Total	Misc Home Furnishing (5719)	\$219.45
Zeppes (North Royalton) Total	Eating Places/Restaurants (5812)	\$423.25
Ziebart Oh61 Total	Auto Body Repair Shops (7531)	\$135.00
Zoneenterta Total	Bands/Orchestras/Entertain (7929)	\$1,780.00
Zoresco Ohio Total	Automobile Dealers And Leasing (5511)	\$123.89
Zoro Tools Inc Total	Industrial Supplies - Def (5085)	\$28.84
Grand Total		\$704,342.47